



the sensor people





Figure can vary

Part no.: 50119227 CML730i-R05-1440.R/CV-M12 Light curtain receiver





# **Contents**

- Technical data
- . Dimensioned drawings
- Electrical connection
- · Operation and display
- Suitable transmitters
- · Part number code
- Notes
- Accessories



### **Technical data**

Basic data	
Series	730
Operating principle	Throughbeam principle
Device type	Receiver
Contains	Accessories for the use of the BT-2R1
Application	Detection of transparent objects Object measurement
Optical data	
Operating range	Guaranteed operating range
Operating range	0.1 4.5 m
Operating range, transparent media	0.1 1.75 m
Operating range limit	Typical operating range
Operating range limit	0.1 6 m
Measurement field length	1,440 mm
Number of beams	288 Piece(s)
Beam spacing	5 mm
Measurement data	
Minimum object diameter	10 mm
Electrical data	
Protective circuit	Polarity reversal protection Short circuit protected Transient protection
Performance data	
Supply voltage U <sub>B</sub>	18 30 V , DC
Residual ripple	0 15 % , From U <sub>B</sub>
Open-circuit current	0 350 mA , The specified values refer to the entire package consisting of transmitter and receiver.
Outputs	
Number of analog outputs	2 Piece(s)
Analog outputs	
Current	0 24 mA
Voltage	0 11 V
Analog output 1	
Туре	Voltage
Analog output 2	
Туре	Current



Output current, max.	100 mA				
Input resistance	6,000 Ω				
Number of inputs/outputs selectable	2 Piece(s)				
Туре	Inputs/outputs selectable				
Voltage type, outputs	DC	DC			
Switching voltage, outputs	Typ. U <sub>B</sub> / 0 V	Typ. U <sub>B</sub> / 0 V			
Voltage type, inputs	DC				
Switching voltage, inputs	high: ≥6V low: ≤4V				
Input/output 1					
Activation/disable delay	1 ms				
ming					
eadiness delay	450 ms				
rcle time	3.03 ms				
esponse time per beam	10 μs				
ervice interface					
ре	IO-Link				
IO-Link					
Function	Configuration via software Service	Configuration via software Service			
onnection					
mection	O Diseas(a)				
umber of connections	2 Piece(s)				
umber of connections	2 Piece(s)  Rear side				
ug outlet	Rear side				
ug outlet  Connection 1	Rear side  Configuration interface Signal IN Signal OUT				
ug outlet  Connection 1  Function	Configuration interface Signal IN Signal OUT Voltage supply				
Type of connection	Rear side  Configuration interface Signal IN Signal OUT Voltage supply Connector				
Type of connection Thread size	Configuration interface Signal IN Signal OUT Voltage supply Connector M12				
Type of connection Thread size Type	Configuration interface Signal IN Signal OUT Voltage supply Connector M12 Male				
Type of connection Thread size Type Material	Configuration interface Signal IN Signal OUT Voltage supply Connector M12 Male Metal				
Type of connection Thread size Type Material No. of pins	Configuration interface Signal IN Signal OUT Voltage supply Connector M12 Male Metal 8 -pin				
Type of connection Thread size Type Material No. of pins Encoding	Configuration interface Signal IN Signal OUT Voltage supply Connector M12 Male Metal 8 -pin				
Type of connection Thread size Type Material No. of pins Encoding Connection 2	Configuration interface Signal IN Signal OUT Voltage supply Connector M12 Male Metal 8 -pin A-coded				
Type of connection Thread size Type Material No. of pins Encoding Connection 2 Function	Configuration interface Signal IN Signal OUT Voltage supply Connector M12 Male Metal 8 -pin A-coded  Connection to transmitter				
Type of connection Thread size Type Material No. of pins Encoding Connection 2 Function Type of connection	Configuration interface Signal IN Signal OUT Voltage supply Connector M12 Male Metal 8 -pin A-coded  Connection to transmitter Connector				
Type of connection Thread size Type Material No. of pins Encoding Connection 2 Function Type of connection	Configuration interface Signal IN Signal OUT Voltage supply Connector M12 Male Metal 8 -pin A-coded  Connection to transmitter Connector M12				
Type of connection Thread size Type Material No. of pins Encoding Connection 2 Function Type of connection	Configuration interface Signal IN Signal OUT Voltage supply Connector M12 Male Metal 8 -pin A-coded  Connection to transmitter Connector M12 Female				
Type of connection Thread size Type Material No. of pins Encoding Connection 2 Function Type of connection Type of connection	Rear side  Configuration interface Signal IN Signal OUT Voltage supply  Connector M12 Male Metal 8 -pin A-coded  Connection to transmitter  Connector M12 Female Metal				



Lens cover material	Plastic
Net weight	1,650 g
Housing color	Silver
Type of fastening	Groove mounting Via optional mounting device
Operation and display	
Type of display	LED OLED display
Number of LEDs	2 Piece(s)
Type of configuration	Software Teach-in
Operational controls	Membrane keyboard

Environmental data		
Ambient temperature, operation	-30 60 °C	
Ambient temperature, storage	-40 70 °C	

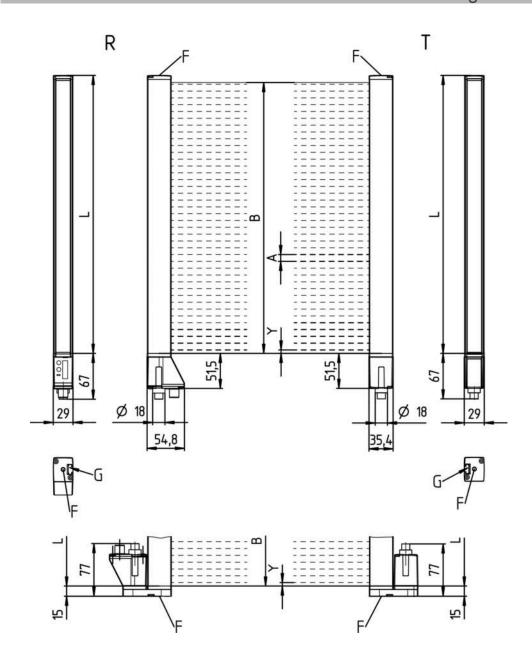
Certifications	
Degree of protection	IP 65
Protection class	III
Certifications	c CSA US
Standards applied	IEC 60947-5-2

90314990
27270910
27270910
EC002549
EC002549

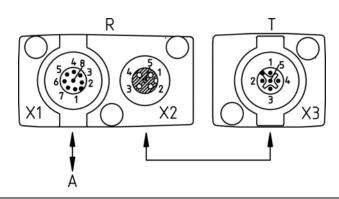
## **Dimensioned drawings**

All dimensions in millimeters





- A Beam spacing 5 mm B Measurement field length 1440 mm
- F M6 thread
- G Fastening groove
- L Profile length 1448 mm
- T Transmitter
- R Receiver
- Y 2.5 mm



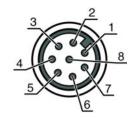


APWR / SW IN/OUT

### **Electrical connection**

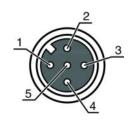
Connection 1		
Function	Configuration interface Signal IN Signal OUT Voltage supply	
Type of connection	Connector	
Thread size	M12	
Туре	Male	
Material	Metal	
No. of pins	8 -pin	
Encoding	A-coded	

Pin	Pin assignment
1	V+
2	I/O 1
3	GND
4	IO-Link
5	I/O 2
6	OUT V
7	OUT mA
8	AGND



Connection 2			
Function	Connection to transmitter		
Type of connection	Connector		
Thread size	M12		
Туре	Female		
Material	Metal		
No. of pins	5 -pin		
Encoding	A-coded		

Pin	Pin assignment
1	FE/SHIELD
2	V+
3	GND
4	RS 485 Tx+
5	RS 485 Tx-





### **Operation and display**

### **LEDs**

LED	Display	Meaning	
1	Green, continuous light	Operational readiness	
	Green, flashing	Teach / error	
		Measurement frequency display	
2	Yellow, continuous light	Light path free, with function reserve	
	Yellow, flashing	No function reserve	
	Off	Object detected	

### Suitable transmitters

Part no.	Designation	Article	Description
50118929	CML730i- T05-1440.R-M12	Light curtain transmitter	Operating range: 0.1 4 m Connection: Connector, M12, Rear side, 5 -pin

### Part number code

Part designation: CML7XXi-YZZ-AAAA.BCCCDDD-EEEFFF

CML	Operating principle: Measuring light curtain
7XXi	Series: 720i: 720i series 730i: 730i series
Υ	Device type: T: transmitter R: receiver
ZZ	Beam spacing: 05: 5 mm 10: 10 mm 20: 20 mm 40: 40 mm
AAAA	Measurement field length [mm], dependent on beam spacing
В	Equipment: A: connector outlet, axial R: rear connector outlet
ccc	Interface: L: IO-Link /CN: CANopen /PB: PROFIBUS /PN: PROFINET /CV: Analog current and voltage output /D3: RS 485 Modbus
DDD	Special equipment: -PS: Power Setting
EEE	Electrical connection: M12: M12 connector
FFF	-EX: Explosion protection:

A list with all available device types can be found on the Leuze electronic website at www.leuze.com.



### **Notes**

#### Observe intended use!

- · This product is not a safety sensor and is not intended as personnel protection.
- · The product may only be put into operation by competent persons.
- · Only use the product in accordance with its intended use.

#### For UL applications:

- For UL applications, use is only permitted in Class 2 circuits in accordance with the NEC (National Electric Code).
- These proximity switches shall be used with UL Listed Cable assemblies rated 30V, 0.5A min, in the field installation, or equivalent (categories: CYJV/CYJV7 or PVVA/PVVA7)

### **Accessories**

## Connection technology - Connection cables

Part no.	Designation	Article	Description
50135128	KD S-M12-8A- P1-050	Connection cable	Connection 1: Connector, M12, Axial, Female, A-coded, 8 -pin Connection 2: Open end Shielded: Yes Cable length: 5,000 mm Sheathing material: PUR

### Connection technology - Interconnection cables

Part no.	Designation	Article	Description
	KDS DN-M12-5A- M12-5A-P3-050	Interconnection cable	Suitable for interface: IO-Link, DeviceNet, CANopen Connection 1: Connector, M12, Axial, Female, A-coded, 5 -pin Connection 2: Connector, M12, Axial, Male, A-coded, 5 -pin Shielded: Yes Cable length: 5,000 mm Sheathing material: PUR

## Mounting technology - Mounting brackets

Part no.	Designation	Article	Description
 50142900	BT 700M.5-2SET	Mounting device set	Contains: 2x mounting brackets, 1 teach template, 4 M6 x 10 screws Design of mounting device: Bracket mounting Fastening, at system: Through-hole mounting, T slotted hole Mounting bracket, at device: Screw type, Sliding block Type of mounting device: Rigid Material: Steel

Leuze electronic GmbH + Co. KG, In der Braike 1, 73277 Owen Phone: +49 7021 573-0, Fax: +49 7021 573-199



## Mounting technology - Swivel mounts

	Part no.	Designation	Article	Description
EE.	429046	BT-2R1	Mounting bracket set	Contains: 2x BT-R swivel mount, 1 cylinder for mounting on the light curtain Fastening, at system: Through-hole mounting Mounting bracket, at device: Clampable Type of mounting device: Turning, 360° Material: Metal, Plastic

	Part no.	Designation	Article	Description
166	50121098	SET MD12-US2-IL1.1 + Zub.		Interface: USB Connections: 2 Piece(s) Degree of protection: IP 20

### Services

Part no.	Designation	Article	Description
S981001	CS10-S-110	Start-up support	Details: Performed at location of customer's choosing, duration: max. 10 hours. Conditions: Devices and connection cables are already mounted, price not including travel costs and, if applicable, accommodation expenses. Restrictions: No mechanical (mounting) and electrical (wiring) work performed, no changes (attachments, wiring, programming) to third-party components in the nearby environment.
S981005	CS10-T-110	Product training	Details: Location and content to be agreed upon, duration: max. 10 hours. Conditions: Price not including travel costs and, if applicable, accommodation expenses. Restrictions: Travel costs and accommodation expenses charged separately and according to expenditure.

#### Note

A list with all available accessories can be found on the Leuze electronic website in the Download tab of the article detailed page.