Surface Mountable PTC Resettable Fuse



RoHS Compliant



Specifications:

Lead Material : Pure Tin

Soldering Characteristic : Meets EIA specs. RS 186-9E, ANSI/J-std-002

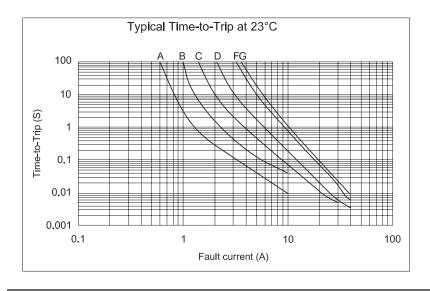
Category 3

Operating Current : 300mA to 3A

Maximum Voltage : 6V to 60V

Temperature range : -40°C to 85°C

Profile Feature	Pb-Free Assembly				
Average ramp-Up rate (Tsmax to Tp)	3°C/second Max.				
Preheat: Temperature Min (Tsmin) Temperature Max (Tsmax) Time (tsmin to tsmax)	150°C 200°C 60-180 Seconds				
Time maintained above Temperature (II) Time	217°C 60-150 seconds				
Peak/Classification Temperature (Tp)	260°C				
Time within 5C of actual Peak Temperature (tp)	20-40 seconds				
Ramp-Down Rate :	6°C/second Max.				
Time 25°C to Peal Temperature :	8 minutes Max.				

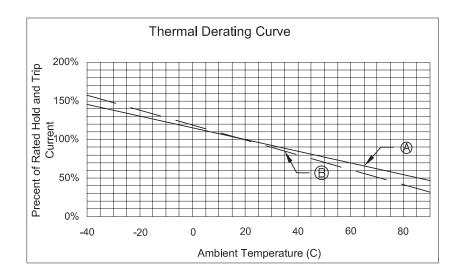


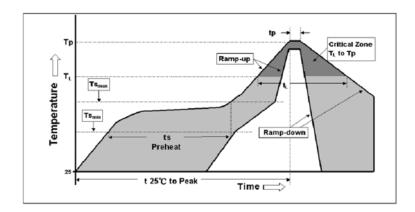
Newark.com/multicomp-pro Farnell.com/multicomp-pro Element14.com/multicomp-pro



Surface Mountable PTC Resettable Fuse







Solder Reflow:

- * Due to "lead Free" nature, Temperature and Dwelling time for the soldering zone is higher than those for Regular. This may cause damage to other components.
- 1. Recommended max past thickness > 0.25mm.
- 2. Devices can be cleaned using standard methods and aqueous solvent.
- 3. Rework use standard industry practices.
- 4. Storage Environment : < 30°C/60%RH

Caution:

- 1. If reflow temperatures exceed the recommended profile, devices may not meet the performance requirements.
- 2. Devices are not designed to be wave soldered to the bottom side of the board.

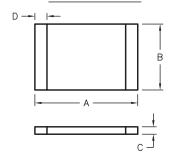
Newark.com/multicomp-pro Farnell.com/multicomp-pro Element14.com/multicomp-pro



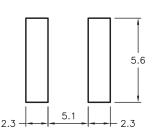
Surface Mountable PTC Resettable Fuse



Dimensions



Pad Layout



Dimensions

Part Number	Α		E	3	(D	
Part Number	Min.	Max.	Min.	Max.	Min.	Max.	Min.
MC33189	6.73	7.98	4.8	5.44	0.6	1.15	0.35
MC33192	6.73	7.98	4.8	5.44	0.6	1.15	0.35
MC33194	6.73	7.98	4.8	5.44	0.35	1.15	0.35
MC33195	6.73	7.98	4.8	5.44	0.4	1	0.35
MC33197	6.73	7.98	4.8	5.44	0.4	0.9	0.35
MC33198	6.73	7.98	4.8	5.44	0.3	0.9	0.35

Dimensions: Millimetres

Part Number Table

Description		Trip	Trip Rated voltage	Maximum Current	Typical power	Max. Time-to- Trip		Resistance Tolerance		Time-	Thermal	Dout
		Current				Current	Time	RMIN	R1MAX	to-trip Curve	Derating Curve option	Part Number
	IH, A	IT, A	VMax, V DC	IMax, A	Pd, W	Α	Sec	Ω	Ω	Option		
Fuse, Resettable, SMD, 0.3A	0.3	0.6	60	10	1.5	1.5	3	1	4.8	Option A	Option A	MC33189
Fuse, Resettable, SMD, 0.5A	0.5	1	60	10	1.5	2.5	4	0.3	1.4	Option B	Option A	MC33192
Fuse, Resettable, SMD, 0.75A	0.75	1.5	33	40	1.5	8	0.3	0.18	1	Option C	Option A	MC33194
Fuse, Resettable, SMD, 1.1A	1.1	2.2	33	40	1.5	8	0.5	0.09	0.41	Option D	Option A	MC33195
Fuse, Resettable, SMD, 1.5A	1.5	3	33	40	1.5	8	2	0.05	0.23	Option F	Option B	MC33197
Fuse, Resettable, SMD, 1.85A	1.85	3.7	33	40	1.5	8	2.5	0.04	0.15	Option G	Option B	MC33198

Important Notice: This data sheet and its contents (the "Information") belong to the members of the AVNET group of companies (the "Group") or are licensed to it. No licence is granted for the use of it other than for information purposes in connection with the products to which it relates. No licence of any intellectual property rights is granted. The Information is subject to change without notice and replaces all data sheets previously supplied. The Information supplied is believed to be accurate but the Group assumes no responsibility for its accuracy or completeness, any error in or omission from it or for any use made of it. Users of this data sheet should check for themselves the Information and the suitability of the products for their purpose and not make any assumptions based on information included or omitted. Liability for loss or damage resulting from any reliance on the Information or use of it (including liability resulting from negligence or where the Group was aware of the possibility of such loss or damage arising) is excluded. This will not operate to limit or restrict the Group's liability for death or personal injury resulting from its negligence. Multicomp Pro is the registered trademark of Premier Farnell Limited 2019.

Newark.com/multicomp-pro Farnell.com/multicomp-pro Element14.com/multicomp-pro

