

Electra House, 32 Southtown Road Great Yarmouth, Norfolk NR31 0DU, England Telephone +44 (0)1493 602602 Fax +44 (0)1493 665111 Email:sales@midasdisplays.com www.midasdisplays.com

design • manufacture • supply





LCD MODULE SPECIFICATION

ITEM CODE FC0802E00-NSWBBH-91SE

SPECIFICATION ESTABLISHED DATE: 2017.06.12



ISSUED BY: 好林 CHECKED BY: 大海 APPROVED BY: 大海 APPROVED BY:

COPYRIGHT © 2000 ~ 2015 FORDATA ELECTRONIC CO., LTD. ALL RIGHTS RESERVED

INDEX

CONTENTS	PAGE
DATASHEET STATEMENT	1
CODE SYSTEM	2
GENERAL SPECIFICATIONS	
FEATURES	
MECHANICAL SPECIFICATIONS	3
ABSOLUTE MAXIMUM RATINGS	
ELECTRONIC CHARACTERISTICS	
LCD PANEL CHARACTERISTICS	4
LED BACKLIGHT CHARACTERISTICS	4
LCD MODULE CHARACTERISTICS	
PINASSIGNMENT	5
BLOCK DIAGRAM	
POWER SUPPLY DIAGRAM	
FONT MAP	6
MECHANICAL DRAWING	7
PACKING DETAILS	8

AMENDMENT RECORD

MARK	DATE	DESCRIPTION	ITEM	PAGE	APPROVED
1	2017.06	INITIAL ISSUED	ALL	ALL	Style.

- The following icons are absolutely designed by FORDATA independently in 2007-SEP. They are unique in the LCD industry and are used
 for marking out FORDATA products' characteristics quickly and simply without any special meaning.
 FORDATA reserves the composing right and copyright. No one else is allowed to adopt these icons without FORDATA's approval.
- 2. The ISO9001 logo used in this document is authorized by SGS (www.sgs.com). FORDATA has already successfully passed the strict and professional ISO9001:2000 Quality Management System Certification and got the certificate. (No.: CN07/00404)
- 3. The technologies/techniques/crafts which denoted by the following icons are not exclusively owned by FORDATA but also shared by FORDATA's LCD strategic cooperators, however all these technologies/techniques/crafts have been finally confirmed by FORDATA's professional engineers and QC department.
- 4. As the difference in test standard and test conditions, also FORDATA's insufficient familiarity with the actual LCD using environment, all the referred information in this DATASHEET (including the icons) only have two functions:
 - 4.1: providing quick reference when you are judging whether the product meets your requirements or not.
 - 4.2: listing out the tolerance

FORDATA declares seriously: you should first test the corresponding sample(s) before signing the formal FORDATA SAMPLE APPROVAL document rather than consider this DATASHEET as the standard for judging whether the LCD meets your requirements or not . Once you place bulk order(s) to FORDATA without testing samples. FORDATA will disclaim all responsibility if the mass-production is proved not to meet with your requirements.

5. The sequence of the icons is random and doesn't indicate the importance grade.

6. Icons explanation

2000 Version



2006 Version



classic mono LCDs

2012 Version



Classic LCDs & LEDS

FORDATA is an integrated manufacturer of flat panel display (FPD). All above listed icons and words compses FORDATA's logo.

From 2000, FORDATA has supplied LCD module

From 2006, FORDATA has supplied TN, HTN, STN, FSTN monochrome LCD panel

From 2012, FORDATA has supplied all kinds of LED backlight.



FAST RESPONSE TIME

This icon on the cover indicates the product is with high response speed; Otherwise not.



HIGH CONTRAST

This icon on the cover indicates the product is with high contrast; Otherwise not.



WIDE VIEWING SCOPE

This icon on the cover indicates the product is with wide viewing scope; Otherwise not.



RoHS COMPLIANCE

This icon on the cover indicates the product meets ROHS requirements; Otherwise not.



3TIMEs 100% QC EXAMINATION

This icon on the cover indicates the product has passed FORDATA's thrice 100% QC. Otherwise not.



VIcm = 3.0V

This icon on the cover indicates the product can work at 3.0V exactly; otherwise not.



PROTECTION CIRCUIT

This icon on the cover indicates the product is with protection circuit; Otherwise not.



LONG LIFE VERSION

This icon on the cover indicates the product is long life version (over 9K hours guaranteed); Otherwise not



Anti UV VERSION

This icon on the cover indicates the product is against UV line. Otherwise not.



EASY OPERATION TEMPERATURE

This icon on the cover indicates the product can have good contrast on one driving voltage in indicated operation temperature range .



TWICE SELECTION OF LED MATERIALS

This icon on the cover indicates the LED has passed FORDATA's twice strict selection which promises the product's identical color and brightness; Otherwise not.



N SERIES TECHNOLOGY (2008 developed)

FORDATA adopts new structure, new craft, new technology and new materials inside both LCD module and LCD panel to improve the "RainBow"



	1	2	3	4	5	6			8			11	12	_	13	14	15	16
١	F	С	08	01	Α	23	_	F	Н	Υ	Υ	В	W	l —	5	2	L	E

No.	REMARKS		D	ESCRIPTION							
1	COMPANY ABBRAVIATION	F = FORDATA	F = FORDATA C = Character type standard LCD module (COB version)								
2	STANDARD MODULE TYPE			module (COB ver nodule (COB ver							
	Character (FC series)	08, 10, 12, 16, 20), 24, 40, = Chara	cter number Per I	ine						
3	Graphic (FG series)	80, 100, 120, 122	2, 128, 160 =	Row Dots Quant	ity						
	Character (FC series)	01, 02, 04, = Cha	aracter Lines								
4	Graphic (FG series)	32, 64, 80, 128,	160 =Columr	n Dots Quantity							
5	Serial Number	A~Z which is dec	cided by the sizes	of viewing area							
6	Identifying Code	00~99 which is d	ecided by all the	other aspects for t	he same viewing	area					
7	Polarizer type	R = Positive Refl M = Positive Tran B = Super Black		AL ALLEGO	Transflective e Transmissive						
8	Backlight type	N = No Backlight S = Edge Type L H = Edge Type L E = EL backlight	ED Backlight (Sta ED Backlight (Loi	L = Array andard version) ang life span versio F = EL ba	Type LED Backlig _{n)} NeW ¹ cklight with Invert backlight with Inv	or					
9	Backlight color	N = No Backlight Y = Yellow-Green W = White R = Red A = Amber C = Blue-Green B = Blue G = Green Q = RedGreenBlue three color New!									
10	LCD panel type	T = TN G = Gray STN	H = HTN B = Blue ST	Y = Yello	w-Green STN						
11	Viewing angle	B = Bottom 6:00	T = Top 12:00	R = Right	3:00 L = Let	ft 9:00					
12	Operation temperature range	W = -20°C ~ 70°C	ingle Supply Volta (Single Supply Vo Single Supply Volt	Itage) H = -20°C ~	0°C (Dual Supply V 70°C (Dual Supply 80°C (Dual Supply	Voltage)					
			VIcm = 3.0V	VIcm = 3.3V	VIcm = 3.6V	VIcm = 5.0V					
		Vled = Indicated Voltage*	Р	R	Χ	Q					
		Vied = 4.2V	M	G	D	K					
13	Driving Voltage Code (This code was updated from 2015-JAN-1ST)	Vled = 3.0V	9	Α	3	4					
	(2000 apaa.aa 20.0 3.1	Vled = 3.3V	Т	В	K	F					
		Vled = 5.0V	8	С	2	5					
		NO/EL/CCFL	1	Н	7	6					
14	Backlight Connect Method	0 = PIN1 LED-, PIN2 LED+ 1 = PIN15(17/19) LED+, PIN16(18/20) LED- 2 = PIN15(17/19) LED-, PIN16(18/20) LED+ 3 = PIN15(17/19) LED+, PIN16(18/20) NC 4 = PIN15(17/19) NC, PIN16(18/20) LED+ 5 = PINA LED+, PINK LED- 6 = No / EL / CCFL Backlight									
15	IC Manufacturer Code	A~Z or 01~99 wh	nich is decided by	different IC manu	facturers						
16	Font Set	A~Z or 01~99 wh	nich is decided by	different font map	os						

Please refer INDICATED VOLTAGE of LED in Page4 and Page5.



Classic LCDs & LEDs

FEATURES

AVAILABLE OPTIONS	CHARACTERISTICS	CODE	No.
DISPLAY FORMAT	8 Characters by 2 Lines	FC0802E00	1~6
POLARIZER OPTIONS	Negative Transmissive	N	7
BACKLIGHT TYPE OPTIONS	Edge Type LED Backlight (Standard version)	s	8
BACKLIGHT COLOR OPTIONS	White color	w	9
LCD PANEL OPTIONS	Blue STN	В	10
VIEWING ANGLE OPTIONS	6:00 (Bottom)	В	11
TEMPERATURE RANGE OPTIONS	-20°C ~ 70°C, Dual Supply Voltage	Н	12
SUGGESTED DRIVING VOLTAGE	Vicm = 3.0V Vied = 3.0V	9	13
SUGGESTED LED DRIVING MODE	PIN15: LED+, PIN16:LED-	1	14
CONTROLLER 41	ST7066U	S	15
FONT MAP CODE	E Version	E	16
DRIVING DUTY	1/16	_	_
DRIVING BIAS	1/5	_	_

^{▲1} Please ask for datasheet of the mentioned controller from FORDATA or FORDATA's authorized distributors. You can find the related information including AC & DC characteristics, Write & Read Timing diagram, Instruction table and descriptions, DDRAM & CGRAM, Rest Function and so on from the datasheet of controller.

MECHANICAL SPECIFICATIONS

OVERALL SIZE	40.0W x 35.4H	mm	THICKNESS	max 13.0	mm
VIEWING AREA	30.4W x 13.9H	mm	HOLE-HOLE	36.0W x 30.0H	mm
CHARACTER SIZE	2.95W x 4.75H	mm	CHARACTER PITCH	0.40W x 0.40H	mm
DOT SIZE	0.55W x 0.55H	mm	DOT PITCH	0.05W x 0.05H	mm

ABSOLUTE MAXIMUM RATINGS

ITEM	SYMBOL	CONDITION	MIN	TYP	MAX	UNIT
POWER SUPPLY (LOGIC)	Vdd	25°C	-0.3	_	7.0	V
POWER SUPPLY (LCD)	V0	25°C	Vdd -13.5	_	Vdd +0.3	V
INPUT VOLTAGE	Vin	25℃	-0.3	_	Vdd +0.3	V
OPERATING TEMPERATURE	Vopr	_	-20	_	70	င
STORAGE TEMPERATURE	Vstg	_	-30	_	80	°C

ELECTRONIC CHARACTERISTICS*

ICONS	ITEM	SYMBOL	CONDITION	MIN	TYP	МАХ	UNIT
3.0V	INPUT VOLTAGE	Vdd	_	_	3.0	_	V
	SUPPLY CURRENT	Idd	Vdd=3.0V	_	1.5	_	mA
			-20°C	4.30	_	4.80	
		Vlcd = (Vdd - V0)	0°C	4.25	_	4.80	
	DRIVING VOLTAGE FOR LCD PANEL		25°C	4.25	4.50	4.80	v
			50°C	4.25	_	4.65	
			70°C	4.25	_	4.55	

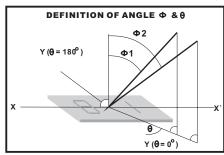
^{*} All data are recorded from TEST REPORT #FSYP000700014

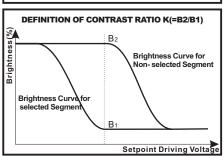


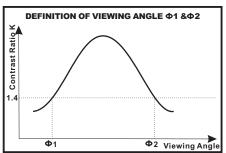
^{▲1} You can ask for the example of software program (C language) from FORDATA or FORDATA's authorized distributors.

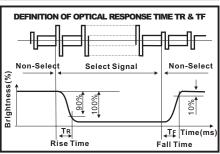
LCD CHARACTERISTICS

FOR ST	FOR STN/FSTN TYPE LCD Panel (TA=25 °C, Vicd=5.0V ± 0.5V)													
ICONS	ITEM	SYMBOL	CONDITION	MIN	TYP	MAX	UNIT							
X	VIEWING ANOLE	Ф2-Ф1	14-4	40			deg							
	VIEWING ANGLE	Θ	K=4	60	_	_	ueg							
HC	CONTRAST RATIO	K	_	6	_	_	_							
	RESPONSE TIME(RISE)	T R	_	_	150	250	ms							
	RESPONSE TIME(FALL)	T F	_	_	150	250	ms							









LED CHARACTERISTICS

ICONS	ITEM	SYMBOL	CONDITION	MIN	TYP	MAX	UNIT
	LED FORWARD VOLTAGE	Vf	25°C If = 15mA	_	3.0	_	V
	LED FORWARD CURRENT A2	If	25°C	_	15	_	mA
	LED REVERSE CURRENT	Ir	25°C Vr=5.0V	_	_	10	μA
	LED COLOR RANGE	X coordinate	05°0 15 45 A	0.26	_	0.30	_
※= = ※	LED COLOR RANGE	Y coordinate	25°C If = 15mA	0.27	_	0.31	_
	LED BRIGHTNESS (WITHOUT LCD)	Lv	25°C If = 15mA	_	360	_	cd/m²
	LED BRIGHTNESS UNIFORMITY	Lvmin/Lvmax	25°C If = 15mA	70	_	_	Ratio
	LED LIFE TIME ▲3	_	25°C If = 15mA	9K	_	_	Hours

▲2 请注意,驱动背光考虑的是恒流而不是恒压.所以,这个数值非常重要!

YOUR ATTENTION: It is constant current (not constant voltage) that should be applied when driving LED backlight. Therefore, this data is very important!

* 当工作温度高于25°C的, lfm, lfp和Pd必须降低; 电流降低率是-0.36*1mA/°C(直流驱动), 或-0.86*1mA/ ℃(脉冲驱动), 功率降低率是-75*1mW/℃.

产品工作电流不能大于对应的工作条件温度Ifm或lfpr的 60%. For operation above 25°C, The Ifm Ifp & Pd must be derated, the Curent derating is -0.36*1mA/°C for DC drive and -0.86*1 mA/°C for Pulse drive, the power dissipation is -75*1 mW/°C The product working current must not be more than 60% of the Ifm ir Ifp according to the working temperature.

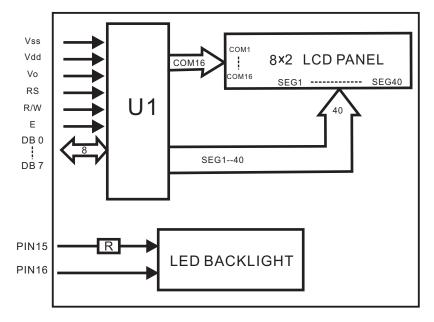
▲3 如果您需要让背光连续不间断工作超过8小时,那么不建议您采用这款背光. 福德电子可以提供您长寿背光的解决方案. If you want to drive the LED Backlight uninterruptedly over 8hours, this version is not suggested. Please consult long life design solution from FORDATA or FORDATA's authourized distributors.



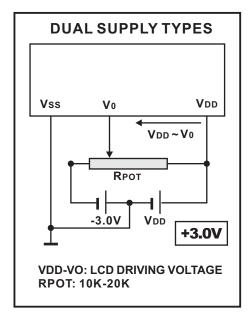
PIN ASSIGNMENT

PIN	SYMBOL	DESCRIPTION	REMARKS
1	Vss	GND	
2	Vdd	Power supply for LCM	3.0V
3	V0	Contrast Adjust	
4	RS	Register Select Signal	
5	R/W	Data Read / Write	
6	E	Enable Signal	
7	DB0	Data bus line	
8	DB1	Data bus line	
9	DB2	Data bus line	
10	DB3	Data bus line	
11	DB4	Data bus line	
12	DB5	Data bus line	
13	DB6	Data bus line	
14	DB7	Data bus line	
15	LED+	Power supply for BKL	3.0V
16	LED-	Power supply for BKL	

BLOCK DIAGRAM



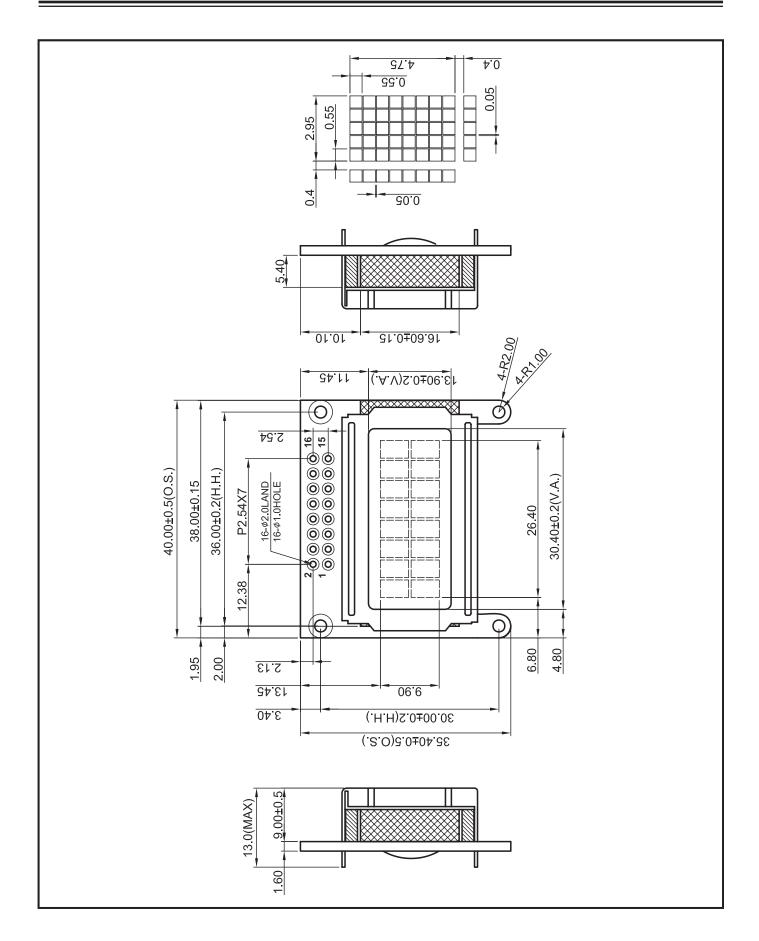
POWER SUPPLY DIAGRAM





							ı		ı	1	1	1		
Upper 4bit Lower 4bit	LLLL	LLLH	LLHL	LLHH	LHLL	LHLH		LHHH				HHLL	ннцн	
LLLL	CG RAM (1)													
LLLH	(2)													
LLHL	(3)													
LLHH	(4)													
LHLL	(5)													
LHLH	(6)													
LHHL	(7)													
LHHH	(8)													
HLLL	(1)													
HLLH	(2)													
HLHL	(3)													
HLHH	(4)													
HHLL	(5)													
HHLH	(6)													
HHHL	(7)													
нннн	(8)													







FULL-SIZED PACKAGE
45 PCS/BOX
10 BOXES/CARTON
450 PCS/CARTON
13.00 KGS/CTN(G.W.)
0.054 M³/CARTON

HALF-SIZED PACKAGE
45 PCS/BOX
5 BOXES/CARTON
225 PCS/CARTON
6.00 KGS/CTN(G.W.)
0.027 M³/CARTON

PACKING DECLARATION

- This packaging information is for reference only. The actual information is subject to the actual packaging. Especially for packaging of LCL, tolerances may exist.
- FORDATA will not be responsible for quality problems caused by unnormal transportation conditions (including but not limited to climate factors or human factors, such as improper handling).

