## SMART SENSOR BUSINESS

## Leuze electronic

the sensor people



Part no.: 50126414 CML720i-T20-2050.A-M12-EX Light curtain transmitter



Figure can vary

# Contents

- Technical data
- · Dimensioned drawings
- · Electrical connection
- · Operation and display
- Suitable receivers
- Part number code
- Notes
- Accessories

Part no.: 50126414 – CML720i-T20-2050.A-M12-EX – Light curtain transmitter

### **Technical data**

Basic data	
Series	720
Operating principle	Throughbeam principle
Device type	Transmitter
Contains	2x BT-NC sliding block
Application	Object measurement
	· · · · · · · · · · · · · · · · · · ·
Special design	
Special design	Crossed-beam scanning Diagonal-beam scanning Ex-protected Parallel-beam scanning
Optical data	
Operating range	Guaranteed operating range
Operating range	0.3 7 m
Operating range limit	Typical operating range
Operating range limit	0.2 9 m
Measurement field length	2,050 mm
Number of beams	103 Piece(s)
Beam spacing	20 mm
Light source	LED , Infrared
LED light wavelength	940 nm
Measurement data	
Minimum object diameter	30 mm
Electrical data	
Protective circuit	Polarity reversal protection Short circuit protected Transient protection
Performance data	
Supply voltage U <sub>B</sub>	18 30 V , DC
Residual ripple	0 15 % , From U <sub>B</sub>
Open-circuit current	0 435 mA , The specified values refer to the entire package consisting of transmitter and receiver.
Timing	
Readiness delay	450 ms
Cycle time	3.52 ms
Connection	
Number of connections	1 Piece(s)
Plug outlet Axial	

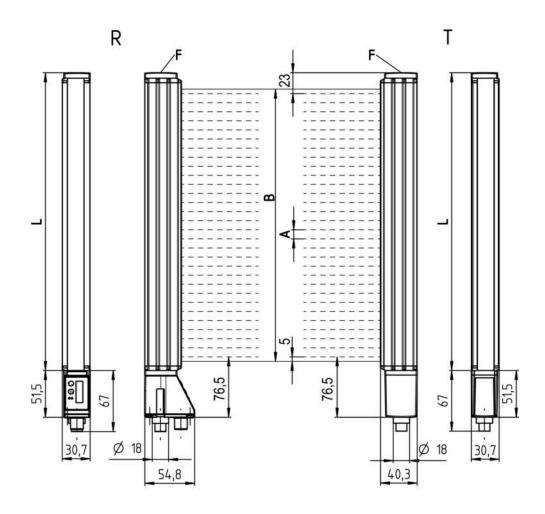
## Part no.: 50126414 - CML720i-T20-2050.A-M12-EX - Light curtain transmitter

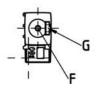
Connection 1	
Function	Connection to receiver Sync-input Voltage supply
Type of connection	Connector
Thread size	M12
Туре	Male
Material	Metal
No. of pins	5 -pin
Encoding	A-coded
echanical data	
esign	Cubic
imension (W x H x L)	30.7 mm x 40.3 mm x 2,103 mm
ousing material	Metal, Aluminum
ens cover material	Plastic
ousing color	Silver
pe of fastening	Groove mounting Via optional mounting device
novation and display	
peration and display	LED
/pe of display umber of LEDs	1 Piece(s)
nvironmental data	
mbient temperature, operation	-30 60 °C
mbient temperature, storage	-40 70 °C
x specification	
x-zone	2 22
x device group	II
ertifications	
egree of protection	IP 65
rotection class	
andards applied	IEC 60947-5-2
lassification	
ustoms tariff number	90314990
Cl@ss 8.0	27270910
Cl@ss 9.0	27270910
TIM 5.0	EC002549
TIM 6.0	EC002549

### **Dimensioned drawings**

All dimensions in millimeters

Part no.: 50126414 – CML720i-T20-2050.A-M12-EX – Light curtain transmitter







A Beam spacing 20 mm

B Measurement field length 2050 mm

F M6 thread

G Fastening groove

- L Profile length 2088 mm
- T Transmitter
- R Receiver



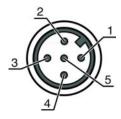
A PWR / SW IN/OUT B BUS IN / OUT

Part no.: 50126414 – CML720i-T20-2050.A-M12-EX – Light curtain transmitter

### **Electrical connection**

Connection 1		
Function	Connection to receiver Sync-input Voltage supply	
Type of connection	Connector	
Thread size	M12	
Туре	Male	
Material	Metal	
No. of pins	5 -pin	
Encoding	A-coded	

Pin	Pin assignment
1	FE/SHIELD
2	V+
3	GND
4	RS 485 Tx+
5	RS 485 Tx-



## **Operation and display**

#### LEDs

LED	Display	Meaning
1	Green, continuous light	Continuous mode
	Off	No communication with the receiver / waiting for trigger
	green, flashing in sync with the measurement	Measurement frequency display

### Suitable receivers

Part no.	Designation	Article	Description
	CML720i- R20-2050.A/CN- M12-EX	Light curtain receiver	Operating range: 0.3 7 m Interface: CANopen, IO-Link Connection: Connector, M12, Axial, 8 -pin

## Part number code

Part designation: CML7XXi-YZZ-AAAA.BCCCDDD-EEEFFF

CML	Operating principle: Measuring light curtain
	Series: 720i: 720i series 730i: 730i series

## Part no.: 50126414 – CML720i-T20-2050.A-M12-EX – Light curtain transmitter

Y	Device type: T: transmitter R: receiver
ZZ	Beam spacing: 05: 5 mm 10: 10 mm 20: 20 mm 40: 40 mm
AAAA	Measurement field length [mm], dependent on beam spacing
В	Equipment: A: connector outlet, axial R: rear connector outlet
CCC	Interface: L: IO-Link /CN: CANopen /PB: PROFIBUS /PN: PROFINET /CV: Analog current and voltage output /D3: RS 485 Modbus
DDD	Special equipment: -PS: Power Setting
EEE	Electrical connection: M12: M12 connector
FFF	-EX: Explosion protection:

#### Note

A list with all available device types can be found on the Leuze electronic website at www.leuze.com.

#### Notes

#### Observe intended use!

- This product is not a safety sensor and is not intended as personnel protection.
- The product may only be put into operation by competent persons.
- Only use the product in accordance with its intended use.

#### For UL applications:

- For UL applications, use is only permitted in Class 2 circuits in accordance with the NEC (National Electric Code).
- These proximity switches shall be used with UL Listed Cable assemblies rated 30V, 0.5A min, in the field installation, or equivalent (categories: CYJV/CYJV7 or PVVA/PVVA7)

#### Accessories

## Connection technology - Interconnection cables

Part no.	Designation	Article	Description
50129781	KDS DN-M12-5A- M12-5A-P3-050	Interconnection cable	Suitable for interface: IO-Link, DeviceNet, CANopen Connection 1: Connector, M12, Axial, Female, A-coded, 5 -pin Connection 2: Connector, M12, Axial, Male, A-coded, 5 -pin Shielded: Yes Cable length: 5,000 mm Sheathing material: PUR

## Part no.: 50126414 – CML720i-T20-2050.A-M12-EX – Light curtain transmitter

## Mounting technology - Mounting brackets

Part no.	Designation	Article	Description
50142900	BT 700M.5-2SET	Mounting device set	Contains: 2x mounting brackets, 1 teach template, 4 M6 x 10 screws Design of mounting device: Bracket mounting Fastening, at system: Through-hole mounting, T slotted hole Mounting bracket, at device: Screw type, Sliding block Type of mounting device: Rigid Material: Steel

## Mounting technology - Swivel mounts

	Part no.	Designation	Article	Description
R.	429046	BT-2R1	Mounting bracket set	Contains: 2x BT-R swivel mount, 1 cylinder for mounting on the light curtain Fastening, at system: Through-hole mounting Mounting bracket, at device: Clampable Type of mounting device: Turning, 360° Material: Metal, Plastic

Part no.	Designation	Article	Description
50121098	SET MD12-US2-IL1.1 + Zub.	Ŭ	Interface: USB Connections: 2 Piece(s) Degree of protection: IP 20

## Services

Part no.	Designation	Article	Description
S981001	CS10-S-110	Start-up support	Details: Performed at location of customer's choosing, duration: max. 10 hours. Conditions: Devices and connection cables are already mounted, price not including travel costs and, if applicable, accommodation expenses. Restrictions: No mechanical (mounting) and electrical (wiring) work performed, no changes (attachments, wiring, programming) to third-party components in the nearby environment.
S981005	CS10-T-110	Product training	Details: Location and content to be agreed upon, duration: max. 10 hours. Conditions: Price not including travel costs and, if applicable, accommodation expenses. Restrictions: Travel costs and accommodation expenses charged separately and according to expenditure.

#### Note

A list with all available accessories can be found on the Leuze electronic website in the Download tab of the article detailed page.