



the sensor people





Part no.: 68602048 MLC520-S-24-480 Safety sensor set









Figure can vary

Contents

- Technical data
- Dimensioned drawings
- · Electrical connection
- · Part number code
- Accessories



Technical data

Basic data		
Series	MLC 520S	
Device type	Set (transmitter and receiver)	
Contains	4x BT-MLC-S-C mounting brackets 4x BT-MLC-S-O mounting brackets	
Application	Hand protection	
Functions		
Functions	Automatic start/restart Contactor monitoring (EDM) Start/restart interlock (RES)	
Characteristic parameters	4 150/51 04400	
Type	4 , IEC/EN 61496	
SIL	3 , IEC 61508	
SILCL	3 , IEC/EN 62061	
Performance Level (PL)	e , EN ISO 13849-1	
PFH _D	2,64E-09 per hour	
Mission time T _M	20 years , EN ISO 13849-1	
Category	4 , EN ISO 13849	
Protective field data		
Resolution	24 mm	
Protective field height	480 mm	
Operating range	0.2 6 m	
operating range	0.2 0	
Optical data		
Number of beams	25 Piece(s)	
Synchronization	Optical between transmitter and receiver	
Light source	LED , Infrared	
LED light wavelength	850 nm	
Transmitted-signal shape	Pulsed	
LED group	Exempt group in acc. with EN 62471:2008	
Electrical data		
Protective circuit	Overvoltage protection Short circuit protected	
Performance data		
Supply voltage U _B	24 V , DC , -20 20 %	



umber of safety-related switching outputs (OSSDs)	2 Piece(s)		
Safety-related switching outputs			
Type	Safety-related switching output OSSD		
Switching voltage high, min.	18 V		
Switching voltage low, max.	2.5 V		
Switching voltage, typ.	22.5 V		
Voltage type	DC		
Load inductivity	2,000 μΗ		
Load capacity	1 μF		
Residual current, max.	200 mA		
Residual current, typ.	2 mA		
Safety-related switching output 1			
Assignment	Receiver device connection, pin 2		
Switching element	Transistor , PNP		
Safety-related switching output 2			
Assignment	Receiver device connection, pin 4		
Switching element	Transistor , PNP		
ng			
oonse time	9 ms		
nection			
ber of connections	2 Piece(s)		
onnection 1			
pe of connection	Cable with connector		
unction	Transmitter device connection		
able length	160 mm		
neathing material	PUR		
nread size	M12		
aterial	Plastic		
o. of pins	5 -pin		
onnection 2			
pe of connection	Cable with connector		
unction	Receiver device connection		
able length	160 mm		
neathing material	PUR		
nread size	M12		
aterial	Plastic		
o. of pins	5 -pin		
hanical data			
ension (W x H x L)	15.4 mm x 480 mm x 32.6 mm		
sing material	Metal , Aluminum		
	Plastic / PMMA		
cover material	I lastic / I WIWA		
	Plastic		
s cover material erial of end caps weight			



Type of fastening	C-shaped mounting bracket L-shaped mounting bracket O-shaped mounting bracket
-------------------	---

Environmental data	
Ambient temperature, operation	-10 55 °C
Ambient temperature, storage	-30 70 °C
Relative humidity (non-condensing)	15 95 %

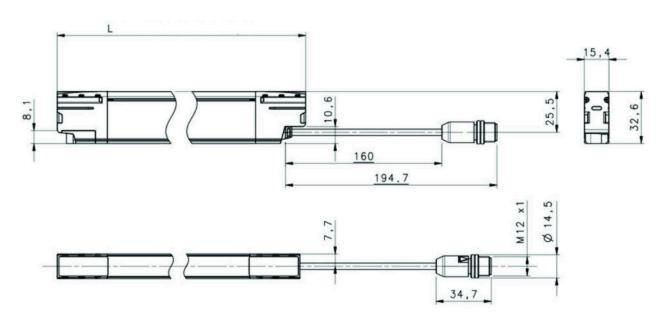
Certifications	
Degree of protection	IP 65
Protection class	III
Certifications	TÜV Süd
Vibration resistance	50 m/s²
Shock resistance	98.1 m/s²
US patents	US 6,418,546 B

Classification	
Customs tariff number	85365019
eCl@ss 8.0	27272704
eCl@ss 9.0	27272704
ETIM 5.0	EC002549
ETIM 6.0	EC002549

Dimensioned drawings

All dimensions in millimeters

Dimensions of transmitter and receiver



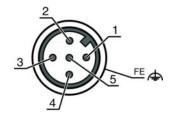
L Length/protective field height



Electrical connection

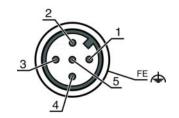
Connection 1	Transmitter
Type of connection	Cable with connector
Function	Transmitter device connection
Cable length	160 mm
Sheathing material	PUR
Cable color	Black
Wire cross section	
Thread size	M12
Туре	Male
Material	Plastic
No. of pins	5 -pin
Encoding	A-coded
Connector housing	FE/SHIELD

Pin	Pin assignment	Conductor color
1	+24 V DC	Brown
2	RESTART SELECTION	White
3	0 V	Blue
4	n.c.	Black
5	RESTART SELECTION	Gray



Connection 2	Receiver		
Type of connection	Cable with connector		
Function	Receiver device connection		
Cable length	160 mm		
Sheathing material	PUR		
Cable color	Black		
Wire cross section			
Thread size	M12		
Туре	Male		
Material	Plastic		
No. of pins	5 -pin		
Encoding	A-coded		
Connector housing	FE/SHIELD		

Pin	Pin assignment	Conductor color
1	EDM	Brown
2	OSSD1	White
3	0 V	Blue
4	OSSD2	Black
5	EDM FBK/SELECTION	Gray



Part number code

Part designation: MLCxxx-ooo-aa-hhhh



MLC	Safety light curtain		
xxx	Series: 520: MLC 520S		
аа	Resolution: 14: 14 mm 24: 24 mm		
hhhh	Protective field height: 150 1200: from 150 mm to 1200 mm		
000	Option: S: Slimline version		

Note

A list with all available device types can be found on the Leuze electronic website at www.leuze.com.

Accessories

Connection technology - Connection cables

Part no.	Designation	Article	Description
50133841	KD U-M12-5A- P1-050	Connection cable	Connection 1: Connector, M12, Axial, Female, A-coded, 5 -pin Connection 2: Open end Shielded: No Cable length: 5,000 mm Sheathing material: PUR

Services

Part no.	Designation	Article	Description
S981050	CS40-I-140	Safety inspection "Safety light barriers"	Details: Checking of a safety light barrier application in accordance with current standards and guidelines. Inclusion of the device and machine data in a database, production of a test log per application. Conditions: It must be possible to stop the machine, support provided by customer's employees and access to the machine for Leuze employees must be ensured. Restrictions: Travel costs and accommodation expenses charged separately and according to expenditure.
S981046	CS40-S-140	Start-up support	Details: For safety devices including stopping time measurement and initial inspection. Conditions: Devices and connection cables are already mounted, price not including travel costs and, if applicable, accommodation expenses. Restrictions: Max. 2 h., no mechanical (mounting) and electrical (wiring) work performed, no changes (attachments, wiring, programming) to third-party components in the nearby environment.

Note

A list with all available accessories can be found on the Leuze electronic website in the Download tab of the article detailed page.