



the sensor people





Part no.: 50116419 BCL 348i OL 100 D Stationary bar code reader











Figure can vary

Contents

- Technical data
- Dimensioned drawings
- · Electrical connection
- Diagrams
- Operation and display
- · Part number code
- Notes
- Accessories



Technical data

BCL 300i
Alignment mode AutoConfig AutoControl AutoReflAct Code fragment technology LED indicator Reference code comparison
110 years
2/5 Interleaved Codabar Code 128 Code 39 Code 93 EAN 8/13 GS1 Databar Expanded GS1 Databar Limited GS1 Databar Omnidirectional UPC
1,000 scans/s
64 Piece(s)
. ,
80 680 mm
Laser , Red
655 nm
2 , IEC/EN 60825-1:2007
Continuous
001111111111111111111111111111111111111
0.35 0.8 mm
0.35 0.8 mm Oscillating-mirror scanner
Oscillating-mirror scanner
Oscillating-mirror scanner Via rotating polygon wheel + stepping motor with mirror
Oscillating-mirror scanner Via rotating polygon wheel + stepping motor with mirror Zero position at side at angle less than 90°
Oscillating-mirror scanner Via rotating polygon wheel + stepping motor with mirror Zero position at side at angle less than 90° 10 Hz
Oscillating-mirror scanner Via rotating polygon wheel + stepping motor with mirror Zero position at side at angle less than 90°
Oscillating-mirror scanner Via rotating polygon wheel + stepping motor with mirror Zero position at side at angle less than 90° 10 Hz
Oscillating-mirror scanner Via rotating polygon wheel + stepping motor with mirror Zero position at side at angle less than 90° 10 Hz 20 °
Oscillating-mirror scanner Via rotating polygon wheel + stepping motor with mirror Zero position at side at angle less than 90° 10 Hz
Oscillating-mirror scanner Via rotating polygon wheel + stepping motor with mirror Zero position at side at angle less than 90° 10 Hz 20 ° Polarity reversal protection
Oscillating-mirror scanner Via rotating polygon wheel + stepping motor with mirror Zero position at side at angle less than 90° 10 Hz 20 ° Polarity reversal protection 18 30 V , DC
Oscillating-mirror scanner Via rotating polygon wheel + stepping motor with mirror Zero position at side at angle less than 90° 10 Hz 20 ° Polarity reversal protection
Oscillating-mirror scanner Via rotating polygon wheel + stepping motor with mirror Zero position at side at angle less than 90° 10 Hz 20 ° Polarity reversal protection 18 30 V , DC 9 W
Oscillating-mirror scanner Via rotating polygon wheel + stepping motor with mirror Zero position at side at angle less than 90° 10 Hz 20 ° Polarity reversal protection 18 30 V , DC



Гуре	PROFINET		
Profinet			
Function	Process		
Conformance class	В		
Protocol	PROFINET RT		
Switch functionality	Integrated		
Transmission speed	10 Mbit/s		
	100 Mbit/s		
Service interface			
Гуре	USB		
USB			
Function	Configuration via software Service		
Connection			
Number of connections	1 Piece(s)		
Connection 1			
Function	BUS IN Connection to device Data interface PWR / SW IN/OUT Service interface		
Type of connection	Plug connector		
No. of pins			
	32 -pin Male		
Туре	iviale		
Mechanical data			
Design	Cubic		
Dimension (W x H x L)	125 mm x 58 mm x 110 mm		
Housing material	Metal , Diecast aluminum		
Lens cover material	Glass		
Net weight	580 g		
Housing color	Black Red		
Type of fastening	Dovetail grooves Fastening on back Via optional mounting device		
Operation and display Type of display	LED		
Type of display	Monochromatic graphic display, 128 x 32 pixels		
Number of LEDs	2 Piece(s)		
Type of configuration	Via web browser		
Operational controls	Button(s)		
Environmental data			
Ambient temperature, operation	0 40 °C		
Ambient temperature, storage	-20 70 °C		
Relative humidity (non-condensing)	0 90 %		
Certifications			
Degree of protection	IP 65		
- 0g. 00 01 protootion	00		

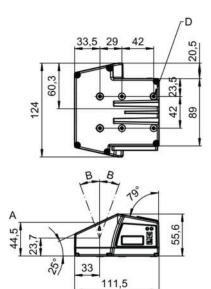


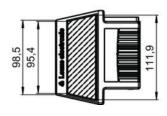
Protection class	III
Certifications	c UL US
Test procedure for EMC in accordance with standard	EN 55022 EN 61000-4-2, -3, -4, -6
Test procedure for shock in accordance with standard	IEC 60068-2-27, test Ea
Test procedure for continuous shock in accordance with standard	IEC 60068-2-29, test Eb
Test procedure for vibration in accordance with standard	IEC 60068-2-6, test Fc

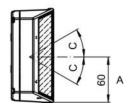
Classification		
Customs tariff number	84719000	
eCl@ss 8.0	27280102	
eCl@ss 9.0	27280102	
ETIM 5.0	EC002550	
ETIM 6.0	EC002550	

Dimensioned drawings

All dimensions in millimeters







- A Optical axis
- B Swivel angle of the laser beam: \pm 20 $^{\circ}$
- C Deflection angle of the laser beam: ± 30 ° D M4 thread (5 deep)

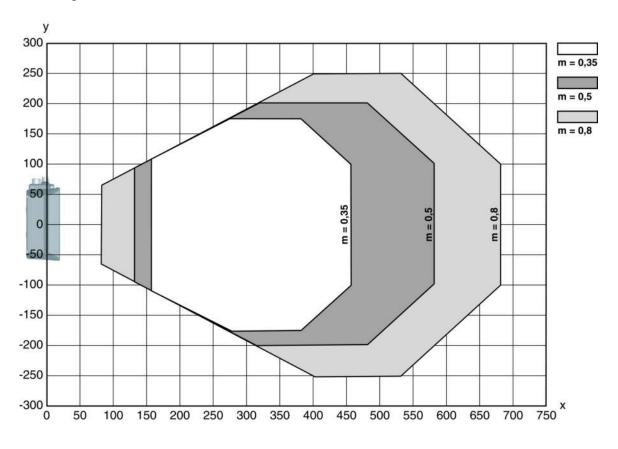


Electrical connection

Connection 1	
Function	BUS IN Connection to device Data interface PWR / SW IN/OUT Service interface
Type of connection	Plug connector
No. of pins	32 -pin
Туре	Male

Diagrams

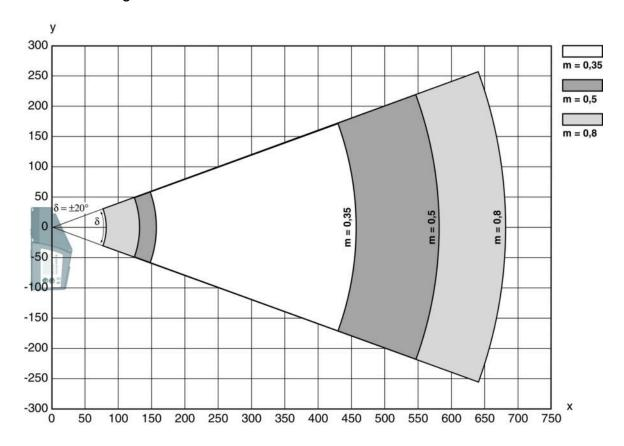
Reading field curve



- x Reading field distance [mm]
- y Reading field width [mm]



Lateral reading field curve



- Reading field distance [mm] Reading field height [mm]

Operation and display

LEDs

LEC)	Display	Meaning			
1	PWR	Green, flashing	Device ok, initialization phase			
		Green, continuous light	Device OK			
		Green, briefly off - on	Reading successful			
		green, briefly off - briefly red - on	Reading not successful			
		Orange, continuous light	Service mode			
		Red, flashing	Device OK, warning set			
		Red, continuous light	Error, device error			
2	BUS	Green, flashing	Initialization			
		Green, continuous light	Bus operation ok			
		Red, flashing	Communication error			
		Red, continuous light	Bus error			

Part number code

Part designation: BCL XXXX YYZ AAA BB CCCC



BCL	Operating principle: BCL: bar code reader
xxxx	Series/interface (integrated fieldbus technology): 300i: RS 232 / RS 422 (stand-alone) 301i: RS 485 (multiNet slave) 304i: PROFIBUS DP 308i: EtherNet TCP/IP, UDP 348i: PROFINET RT 358i: EtherNet/IP
YY	Scanning principle: S: line scanner (single line) R1: line scanner (raster) O: oscillating-mirror scanner (oscillating mirror)
Z	Optics: N: High Density (close) M: Medium Density (medium distance) F: Low Density (remote) L: Long Range (very large distances) J: ink-jet (depending on the application)
AAA	Beam exit: 100: lateral 102: front
ВВ	Special equipment: D: with display H: with heating DH: optionally with display and heating P: plastic exit window
CCCC	Functions: F007: optimized process data structure

Note

A list with all available device types can be found on the Leuze website at www.leuze.com.

Notes

Observe intended use!

- This product is not a safety sensor and is not intended as personnel protection.
- The product may only be put into operation by competent persons.
- Only use the product in accordance with its intended use.

WARNING! LASER RADIATION - CLASS 2 LASER PRODUCT

Do not stare into beam!

The device satisfies the requirements of IEC 60825-1:2007 (EN 60825-1:2007) safety regulations for a product of **laser class 2** as well as the U.S. 21 CFR 1040.10 regulations with deviations corresponding to "Laser Notice No. 50" from June 24, 2007.

- Never look directly into the laser beam or in the direction of reflected laser beams! If you look into the beam path over a longer time
 period, there is a risk of injury to the retina.
- Do not point the laser beam of the device at persons!
- Interrupt the laser beam using a non-transparent, non-reflective object if the laser beam is accidentally directed towards a person.
- · When mounting and aligning the device, avoid reflections of the laser beam off reflective surfaces!
- CAUTION! Use of controls or adjustments or performance of procedures other than specified herein may result in hazardous light exposure.
- Observe the applicable statutory and local laser protection regulations.
- The device must not be tampered with and must not be changed in any way.
 There are no user-serviceable parts inside the device.
 Repairs must only be performed by Leuze electronic GmbH + Co. KG.

Leuze electronic GmbH + Co. KG, In der Braike 1, 73277 Owen Phone: +49 7021 573-0, Fax: +49 7021 573-199



NOTE

Affix laser information and warning signs!
Laser information and warning signs are affixed to the device. In addition, self-adhesive laser information and warning signs (stick-on labels) are supplied in several languages.

- Affix the laser information sheet to the device in the language appropriate for the place of use. When using the device in the US, use the stick-on label with the "Complies with 21 CFR 1040.10" note.
- Affix the laser information and warning signs near the device if no signs are attached to the device (e.g. because the device is too small) or if the attached laser information and warning signs are concealed due to the installation position.
- Affix the laser information and warning signs so that they are legible without exposing the reader to the laser radiation of the device or other optical radiation.

Accessories

Connection technology - Connection cables

Part no.	Designation	Article	Description
50132079	KD U-M12-5A- V1-050	Connection cable	Connection 1: Connector, M12, Axial, Female, A-coded, 5 -pin Connection 2: Open end Shielded: No Cable length: 5,000 mm Sheathing material: PVC
50135074	KS ET-M12-4A- P7-050	Connection cable	Suitable for interface: Ethernet Connection 1: Connector, M12, Axial, Male, D-coded, 4 -pin Connection 2: Open end Shielded: Yes Cable length: 5,000 mm Sheathing material: PUR

Connection technology - Interconnection cables

	Part no.	Designation	Article	Description
••••	50117011	KB USB A - USB miniB	Service line	Suitable for interface: USB Connection 1: USB Connection 2: USB Shielded: Yes Cable length: 1,500 mm Sheathing material: PVC
	50137078	KSS ET-M12-4A- M12-4A-P7-050	Interconnection cable	Suitable for interface: Ethernet Connection 1: Connector, M12, Axial, Male, D-coded, 4 -pin Connection 2: Connector, M12, Axial, Male, D-coded, 4 -pin Shielded: Yes Cable length: 1,000 mm Sheathing material: PUR
	50135081	KSS ET-M12-4A- RJ45-A-P7-050	Interconnection cable	Suitable for interface: Ethernet Connection 1: Connector, M12, Axial, Male, D-coded, 4 -pin Connection 2: RJ45 Shielded: Yes Cable length: 5,000 mm Sheathing material: PUR

Leuze electronic GmbH + Co. KG, In der Braike 1, 73277 Owen Phone: +49 7021 573-0, Fax: +49 7021 573-199



Mounting technology - Mounting brackets

Part no.	Designation	Article	Description
50121433	BT 300 W	Mounting device	Contains: 4x M4 x 10 screw, 4x position washers, 4x lock washers Design of mounting device: Angle, L-shape Fastening, at system: Through-hole mounting Mounting bracket, at device: Screw type Type of mounting device: Adjustable Material: Metal

Mounting technology - Rod mounts

Part no.	Designation	Article	Description
50121435	BT 56 - 1	Mounting device	Functions: Static applications Design of mounting device: Mounting system Fastening, at system: For 12 mm rod, For 14 mm rod, For 16 mm rod Mounting bracket, at device: Clampable Material: Metal Tightening torque of the clamping jaws: 8 N·m

Mounting technology - Other

Part no.	Designation	Article	Description
50124941	BTU 0300M-W	Mounting device	Fastening, at system: Through-hole mounting Mounting bracket, at device: Clampable, Groove mounting, Suited for M4 screws Material: Metal

Reflective tapes for standard applications

Part no.	Designation	Article	Description
50106119	REF 4-A-100x100	·	Design: Rectangular Reflective surface: 100 mm x 100 mm Material: Plastic Chemical designation of the material: PMMA Fastening: Self-adhesive

Services

	Part no.	Designation	Article	Description
D- (33)	S981020	CS30-E-212	Hourly rate for "Configuration"	Details: Compilation of the application data, selection and suggestion of suitable sensor system, drawing prepared as assembly sketch. Conditions: Completed questionnaire or project specifications with a description of the application have been provided. Restrictions: Travel and accommodation charged separately and according to expenditure.

Leuze electronic GmbH + Co. KG, In der Braike 1, 73277 Owen Phone: +49 7021 573-0, Fax: +49 7021 573-199



	Part no.	Designation	Article	Description
	S981014	CS30-S-110	Start-up support	Details: Performed at location of customer's choosing, duration: max. 10 hours. Conditions: Devices and connection cables are already mounted, price not including travel costs and, if applicable, accommodation expenses. Restrictions: No mechanical (mounting) and electrical (wiring) work performed, no changes (attachments, wiring, programming) to third-party components in the nearby environment.
	S981019	CS30-T-110	Product training	Details: Location and content to be agreed upon, duration: max. 10 hours. Conditions: Price not including travel costs and, if applicable, accommodation expenses. Restrictions: Travel costs and accommodation expenses charged separately and according to expenditure.
 	S981021	CS30-V-212	Hourly rate for "Bar code qualification"	Details: REA evaluation with creation of a test report, evaluation of the code quality. Conditions: Original bar codes to be provided by the client.

Note

A list with all available accessories can be found on the Leuze electronic website in the Download tab of the article detailed page.