

Miniature Push Button Switches



DESCRIPTION

A range of miniature low cost push-to-make switches with an all-plastic body and chrome locking nut, offered in a variety of button colours.

DISTINCTIVE FEATURES

- Non-locking action
- Panel cut-out 7mm
- Solder terminals

- Miniature Size
- Round actuator
- Supplied with chrome plated locking nut

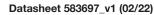
APPLICATIONS

Suitable for a wide range of applications including prototyping & product design, education projects & hobbyist use.













ELECTRICAL SPECIFICATION

Maximum contact voltage	60V AC	
Maximum current	250 mA	
Contact resistance	20 mΩ max	
Insulation resistance	100 MΩ min (Test conditions 500V DC)	
Dielectric strength	AC 1000V 1 minute	



GENERAL SPECIFICATION

Туре	Push-button panel mounting switch	
Action	Momentary	
Contact configuration	SPST	
Contacts	NO (NC)	
RoHS compliant	Yes	



MATERIALS

Body	ABS	
Pin	Brass	
Washer	Brass	
Nut	Steel - chrome plated	
Actuator	ABS	

Datasheet 583697_v1 (02/22)





ENVIRONMENTAL/OPERATING SPECIFICATION

Operational temperature	-40°C to + 65°C	
Electrical life	20,000 make & break cycles at full load	
Mechanical life	50,000 make & break cycles	
Operating force	550 gf +/- 100	
ABS temperature resistance	up to 175 +/- 5°C	
Hand soldering	Use 60 watt soldering iron for ≤3 seconds	



TERMINALS

Terminal type	Solder tags	
Terminal size	2.0 x 0.5mm	
Terminal pitch	4.4mm	

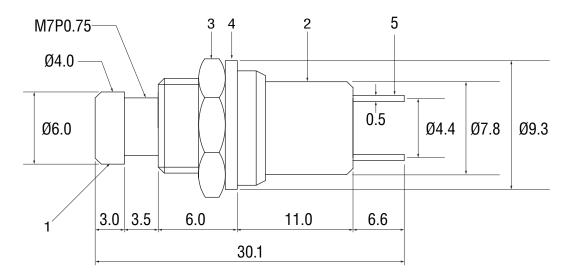


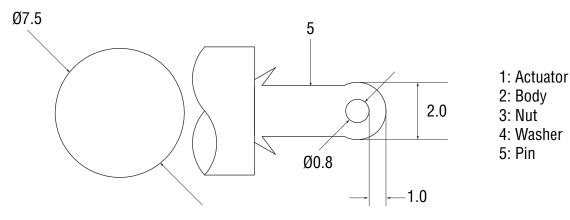


DIMENSIONS/DRAWINGS

Units	mm - unless stated otherwise	
Dimensions	9.3Ø x 23.5	
Panel cut out diameter	7	
Maximum panel thickness	2.5	
Weight (grams)	2.2	







Panel Thickness: 2.5mm Max

Datasheet 583697_v1 (02/22) Page 4 of 5



OPTIONS (MOQ may apply)

Actuator	Blue & green versions available
----------	---------------------------------



PART NUMBER TABLE

Part Number	Actuator Colour	UNSPSC	EAN	Country Of Origin
78-0381	Red	39122216	5053556003112	China
78-0382	Black	39122216	5053556003129	China
78-0383	Yellow	39122216	5053556003136	China
78-0384	White	39122216	5053556003143	China



Important Notice: This data sheet and its contents (the "Information") belong to Rapid Electronics Limited or are licensed to it. No licence is granted for the use of it other than for information purposes in connection with the products to which it relates. No licence of any intellectual property rights is granted. The Information is subject to change without notice and replaces all data sheets previously supplied. The Information supplied is believed to be accurate but Rapid Electronics Limited assumes no responsibility for its accuracy or completeness, any error in or onission from it or for any use made of it. Users of this data sheet should check for themselves the Information and the suitability of the products for their purpose and not make any assumptions based on information included or omitted. Liability for loss or damage resulting from any reliance on the Information or use of it (including liability resulting from negligence or where Rapid Electronics Limited were aware of the possibility of such loss or damage arising) is excluded. This will not operate to limit or restrict Rapid Electronics Limited's liability for death or personal injury resulting from its negligence.

Datasheet 583697_v1 (02/22)