## **SIEMENS**

## Data sheet

## 3VA1180-4GF42-0AA0



CIRCUIT BREAKER 3VA1 IEC FRAME 160 BREAKING CAPACITY CLASS S ICU=36KA @ 415 V 4-POLE, LINE PROTECTION TM240, ATAM, IN=80A OVERLOAD PROTECTION IR=56A ...80A SHORT CIRCUIT PROTECTION II=5 X IN NEUTRAL PROTECTION 100% BUSBAR CONNECTION

Figure similar

Model		
product brand name		SENTRON
Product designation		Molded case circuit breaker
Design of the product		Line protection
Product variations		General Applications
Ground fault monitoring version		Without
Design of the auxiliary release		Without auxiliary release
Design of the auxiliary switch		Without
Design of the operating mechanism		toggle handle
Type of the driving mechanism / motor drive		No
Design of the overcurrent release		TM240
General technical data		
Number of poles		4
Trip class / of the L-trip / with I2t characteristic / initial value		1
Trip class / of the L-trip / with I2t characteristic / Full- scale value		1
Electrical endurance (switching cycles)		
• at AC-1 / at 380/415 V / at 50/60 Hz		8 000
circuit-breaker / Design		3VA
Mechanical service life (switching cycles) / typical		15 000
Voltage		
Insulation voltage / Rated value	V	800
Protection class		

Protection class IP		IP40
Protection class IP / on the front	-	IP40
Protective function of the overcurrent release	_	LI
	_	
Switching capacity Switching capacity class of the circuit breaker	_	S
Dissipation	_	
Active power loss	14/	10.0
• maximum	W	19.2
Electricity		
Continuous current / Rated value / maximum	А	160
Continuous current / Rated value	А	80
Adjustable response value current		
<ul> <li>of the current-dependent overload release / Full-scale value</li> </ul>	A	1
<ul> <li>of the instantaneous short-circuit release / initial value</li> </ul>	A	5
Main circuit		
Operating voltage		
<ul> <li>with AC / at 50/60 Hz / Rated value</li> </ul>	V	690
<ul> <li>for DC / Rated value</li> </ul>	V	600
Operating current	_	
• at 40 °C / Rated value	А	80
• at 50 °C / Rated value	А	80
● at 55 °C / Rated value	А	78
● at 60 °C / Rated value	А	77
● at 65 °C / Rated value	А	75
• at 70 °C / Rated value	А	74
Auxiliary circuit		
Number of CO contacts / for auxiliary contacts		0
Suitability	_	
Suitability for use	_	system protection
Adjustable parameters Adjustable response value current		
	А	10
of I-trip / Full-scale value     for N conductor protection / initial value		100
• for N-conductor protection / initial value	A	
for N-conductor protection / Full-scale value	A	100
Adjustable response value current / of the current- dependent overload release / initial value	A	0.7
Product details		
Product component		

• Trin indicator		No
Trip indicator		No
• display		
Voltage trigger		No
undervoltage release		No
undervoltage release with leading contact		No
Product property		
<ul> <li>for neutral conductors / upgradeable/retrofittable / Short-circuit and overload proof</li> </ul>		No
Product expansion / optional / motor drive	-	Yes
Product function		
Product function		
<ul> <li>Intrinsic device protection</li> </ul>		Yes
<ul> <li>communication function</li> </ul>		No
<ul> <li>Phase failure detection</li> </ul>		No
<ul> <li>other measurement function</li> </ul>		No
Accessories		
Manufacturer article number / of the supplied basic switch		<u>3VA1180-4GF42-0AA0</u>
Short circuit		
Operational short-circuit current breaking capacity (Ics)		
• at 240 V / Rated value	kA	55
• at 415 V / Rated value	kA	36
• at 440 V / Rated value	kA	25
• at 500 V / Rated value	kA	15
• at 690 V / Rated value	kA	5
Maximum short-circuit current breaking capacity (Icu)	-	
• at 240 V / Rated value	kA	55
• at 415 V / Rated value	kA	36
• at 440 V / Rated value	kA	25
• at 500 V / Rated value	kA	16
• at 690 V / Rated value	kA	7
Short-circuit current making capacity (Icm)		
• at 240 V / Rated value	kA	121
• at 415 V / Rated value	kA	75.6
• at 690 V / Rated value	kA	7.5
Connections		
Arrangement of electrical connectors / for main		Front terminal
current circuit		

Type of connectable conductor cross-section

Depth Nounting type		mm		70 fixed mounti	na
		_			
nvironmental conditions Ambient temperature					
during operation / minimum		°C		-25	
during operation / maximum		°C		70	
<ul> <li>during storage / minimum</li> </ul>		°C		-40	
during storage / maximum		°C		80	
ertificates					
Equipment marking					
• acc. to DIN EN 61346-2				Q	
• acc. to DIN EN 81346-2				Q	
General Product Approval	EMC			aration of ormity	Shipping Approval
	other		Confe	ormity	<u> </u>

-urther	information	
ununun	mornation	

Information- and Downloadcenter (Catalogs, Brochures,...) http://www.siemens.com/lowvoltage/catalogs

Industry Mall (Online ordering system)

https://eb.automation.siemens.com/mall/en/WW/Catalog/Product/3VA11804GF420AA0

Service&Support (Manuals, Certificates, Characteristics, FAQs,...) http://support.automation.siemens.com/WW/view/en/3VA11804GF420AA0/all

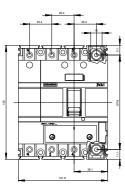
Image database (product images, 2D dimension drawings, 3D models, device circuit diagrams, ...) http://www.automation.siemens.com/bilddb/cax\_en.aspx?mlfb=3VA11804GF420AA0

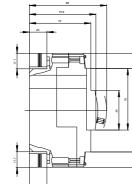
CAx-Online-Generator

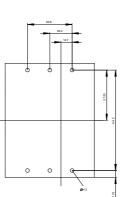
http://www.siemens.com/cax

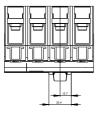
## **Tender specifications**

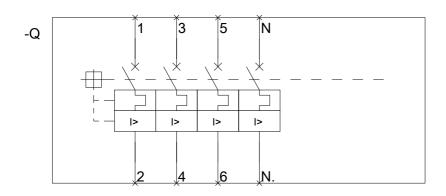
http://ausschreibungstexte.siemens.com/tiplv











last modified:

11.03.2015