



IEC Power Entry Inlet with Line Filter

- IEC320-C14 Filtered Inlet
- Single Fuse
- Input Switch
- Screw Mount
- Compact Design
- ITE Applications
- 1, 2, 4, 6 & 10A Rating
- 6.3 x 0.8mm Faston Terminals
- Bleed Resistor
- Shielded Metal Body
- Wide Operating Temperature Range
- 3 Year Warranty

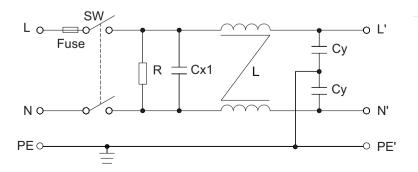


Combining a double pole switch, front accessible (when the mains connector is disconnected) single fuse and a filtered IEC320-C14 inlet in a compact single housing, the FFSA is designed for ITE applications. When fitted to mains powered equipment, they provide excellent attenuation to conducted electro-magnetic interference from the mains supply, whilst reducing any conducted emissions from within the equipment onto the mains supply. Suitable for class I appliances, all models feature a shielded metal body, and are fitted with a bleed resistor to safely discharge the filter capacitors when power is disconnected. Safety approvals are EN60939-2 for passive filters & ANSI/UL1283 for EMI filters. They feature a wide operating temperature range of -40°C to +110°C with full power operation up to +50°C.

Specifications

Characteristics	Minimum	Typical	Maximum	Units	Notes and Conditions				
Rated Voltage			250	VAC					
Input Frequency	DC		400	Hz					
Rated Current	1		10	А	See models and ratings table				
Earth Leakage Current	0.25		0.48	mA	See models and ratings table				
MTBF	1.35			MHrs	MIL-HDBK 217F, 250VAC at 40°C				
Flammability Rating	UL94V-2								
Temperature Operating	-40		110	°C	See derating curve				
Safety Approvals	EN60939-2			Passive filter units for EMI suppression					
	ANSI/UL1283	3		Electromagnetic Interference Filters					
Terminals	Faston 6.3 x 0.8mm straight								
Protection Class	Suitable for appliances with protection Class I								
Dielectric Strength		1500		VAC					

Electrical Schematic



Note: Fuse not supplied

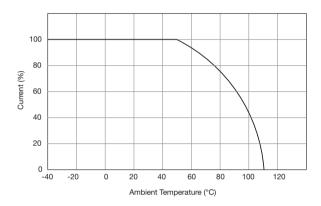




Models & Ratings

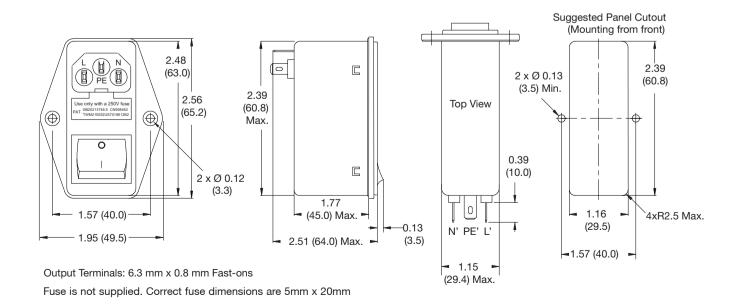
Rated current	Leakage current		Inductance	Capacitance		Resistance	Weight	Application	Mounting	Filter
	115VAC/60Hz	250VAC/50Hz	@10kHz, 0.25V	Сх	Су	nesistance	Weight	Application	Wiodriting	i iitei
1A	0.25mA	0.45mA	2 x 6.5mH	0.1 μF	2 x 2.2 nF	1ΜΩ	96g	ITE	Screw	FFSAS01BFR
2A	0.25mA	0.45mA	2 x 3.8mH	0.1 μF	2 x 2.2 nF	1ΜΩ	96g	ITE	Screw	FFSAS02BFR
4A	0.25mA	0.45mA	2 x 1.6mH	0.1 μF	2 x 2.2 nF	1ΜΩ	96g	ITE	Screw	FFSAS04BFR
6A	0.25mA	0.45mA	2 x 0.8mH	0.1 μF	2 x 2.2 nF	1ΜΩ	98g	ITE	Screw	FFSAS06BFR
10A	0.25mA	0.45mA	2 x 0.2mH	0.1 μF	2 x 2.2 nF	1ΜΩ	104g	ITE	Screw	FFSAS10BFR

Thermal Derating



Mechanical Details

All dimensions in inches (mm)





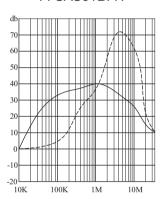


Typical Attenuation Curves

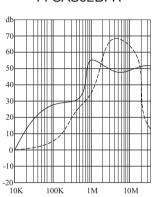
Common Mode/Asymmetrical(L-G)

----- Differential Mode/Symmetrical(L-L)

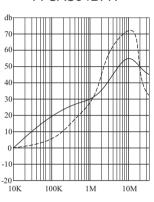
FFSAS01BFR



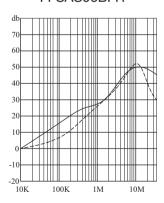
FFSAS02BFR



FFSAS04BFR



FFSAS06BFR



FFSAS10BFR

