

T-1 3/4 (5mm) SOLID STATE LAMP

L-7113ID

HIGH EFFICIENCY RED

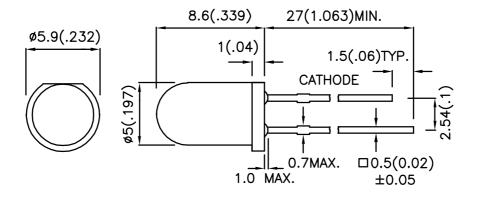
Features

- •LOW POWER CONSUMPTION.
- ●POPULAR T-1 3/4 DIAMETER PACKAGE.
- •GENERAL PURPOSE LEADS.
- •RELIABLE AND RUGGED.
- •LONG LIFE SOLID STATE RELIABILITY.
- •AVAILABLE ON TAPE AND REEL.
- ●RoHS COMPLIANT.

Description

The High Efficiency Red source color devices are made with Gallium Arsenide Phosphide on Gallium Phosphide Orange Light Emitting Diode.

Package Dimensions



- 1. All dimensions are in millimeters (inches).
- Tolerance is ±0.25(0.01") unless otherwise noted.
 Lead spacing is measured where the lead emerge from the package.

4. Specifications are subject to change without notice.

SPEC NO: DSAA6645 **REV NO: V.9 DATE: OCT/31/2005 PAGE: 1 OF 3** DRAWN: F.LI

APPROVED: J. Lu CHECKED: Allen Liu

Kingbright

Selection Guide

| Part No. | Dice | Lens Type | lv (mcd) @ 10mA | | Viewing Angle |
|----------|---------------------------------|--------------|--------------------|------|-----------------------|
| | | | Min. | Тур. | 2 θ 1/2 |
| L-7113ID | HIGH EFFICIENCY RED (GaAsP/GaP) | RED DIFFUSED | 8 | 45 | 30° |

Note

Electrical / Optical Characteristics at TA=25°C

| Symbol | Parameter | Device | Тур. | Max. | Units | Test Conditions |
|--------|--------------------------|---------------------|------|------|-------|-----------------|
| λpeak | Peak Wavelength | High Efficiency Red | 627 | | nm | IF=20mA |
| λD | Dominant Wavelength | High Efficiency Red | 625 | | nm | IF=20mA |
| Δλ1/2 | Spectral Line Half-width | High Efficiency Red | 45 | | nm | IF=20mA |
| С | Capacitance | High Efficiency Red | 15 | | pF | VF=0V;f=1MHz |
| VF | Forward Voltage | High Efficiency Red | 2.0 | 2.5 | V | IF=20mA |
| lr | Reverse Current | High Efficiency Red | | 10 | uA | VR = 5V |

Absolute Maximum Ratings at Ta=25°C

| Parameter | High Efficiency Red | Units |
|---|---------------------|-------|
| Power dissipation | 105 | mW |
| DC Forward Current | 30 | mA |
| Peak Forward Current [1] | 160 | mA |
| Reverse Voltage | 5 | V |
| Operating/Storage Temperature | -40°C To +85°C | |
| Lead Solder Temperature [2] | 260°C For 3 Seconds | |
| Lead Solder Temperature [3] 260°C For 5 Seconds | | |

Notes:

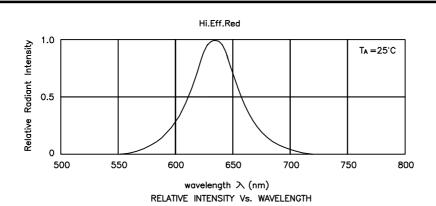
- 1. 1/10 Duty Cycle, 0.1ms Pulse Width.
- 2. 2mm below package base.
- 3. 5mm below package base.

SPEC NO: DSAA6645 REV NO: V.9 DATE: OCT/31/2005 PAGE: 2 OF 3

APPROVED: J. Lu CHECKED: Allen Liu DRAWN: F.LI

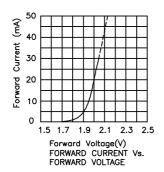
^{1.} θ 1/2 is the angle from optical centerline where the luminous intensity is 1/2 the optical centerline value.

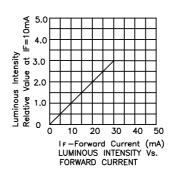
Kingbright

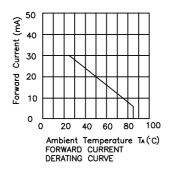


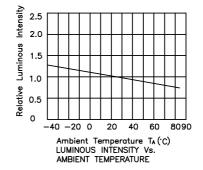
High Efficiency Red

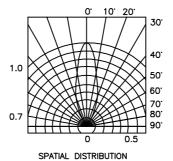
L-7113ID











Remarks

If special sorting is required (e.g. binning based on forward voltage, luminous intensity/ luminous flux or wavelength), the typical accuracy of the sorting process is as follows:

- 1. Wavelength: +/-1nm
- 2. Luminous Intensity/ Luminous Flux: +/-15%
- 3. Forward Voltage: +/-0.1V

Note: Accuracy may depend on the sorting parameters.

SPEC NO: DSAA6645 REV NO: V.9 DATE: OCT/31/2005 PAGE: 3 OF 3
APPROVED: J. Lu CHECKED: Allen Liu DRAWN: F.LI