





 ϵ





Model Number

MLV41-54-G/98/110

Retroreflective sensor with 3-pin, M8 x 1 connector

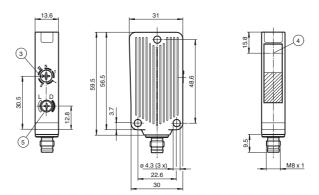
Features

- Rugged series in corrosion-resistant metal housing
- Reliable recognition of reflective objects and clear glass
- Two machines in one: clear object detection or reflection operating mode with long range
- TEACH-IN switch for setting the contrast detection levels
- Automatic adjustment in case of soiling in contrast detection mode
- Resistant against noise: reliable operation under all conditions

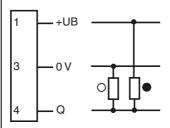
Product information

The unique and extremely popular design of the MLV41 series enables it be mounted correctly in confined areas and offers all the functions that are normally only found on larger phototelectric sensors. The MLV41 series comes with a range of functions. For example, highly visible status LEDs on the front and back, resistance to ambient light, crosstalk protection and universally applicable output stages that permit every possible switching logic and polarity to be realized. The enhanced resistance to ambient light ensures reliable operation even where modern energy-saving lamps with electronic ballasts are in use. The same applies where multiple devices are present, i.e. the use of a number of sensors in the same vicinity causes no problems.

Dimensions



Electrical connection

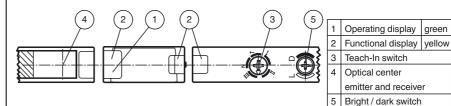


- O = Light on
- = Dark on

Pinout



Indicators/operating means



Date of

Release date: 2013-03-19 09:16

Technical data					
General specifications					
Effective detection range		0 4 m in TEACH mode 0 5.2 m at switch position "N"			
Reflector distance		0 4 m in TEACH mode 0 5.2 m at switch position "N"			
Threshold detection range		6.5 m			
Reference target		H85-2 reflector			
Light source		LED			
Light type		modulated visible red light, 660 nm			
Angle deviation		max. ± 1°			
Diameter of the light spot		approx. 100 mm at detection range 4 m			
Angle of divergence		1.5 °			
Ambient light limit		40000 Lux			
Functional safety related parame	eters				
MTTF _d		900 a			
Mission Time (T _M)		20 a			
Diagnostic Coverage (DC)		0 %			
ndicators/operating means					
Operating display		LED green, statically lit Power on , Undervoltage indicator: Green LED, pulsing (approx. 0.8 Hz) , short-circuit : LED green flashing (approx. 4 Hz)			
Function display		2 LEDs yellow for switching state, stability control, TEACH-IN and contrast detection mode			
Controls		rotary switch for light/dark, 5-step switch for contrast recognition adjustment			
Contrast detection levels		10 % - clean, water filled PET bottles 18 % - clear glass bottles 40 % - colored glass or opaque materials adjustable due to TEACH-IN switch			
Electrical specifications		,			
Operating voltage	U_{R}	10 30 V DC			
Ripple		max. 10 %			
No-load supply current	I ₀	max. 35 mA			
Output	Ů				
Signal output		1 push-pull (4 in 1) output, short-circuit protected, reverse polarity protected			
Switching voltage		max. 30 V DC			
Switching current		max. 100 mA			
Voltage drop	U_d	≤ 2.5 V DC			
Switching frequency	f	1000 Hz			
Response time		0.5 ms			
Ambient conditions					
Ambient temperature		-40 60 °C (-40 140 °F)			
Storage temperature		-40 75 °C (-40 167 °F)			
Mechanical specifications					
Protection degree		IP67			
Connection		M8 x 1 connector, 3-pin			
Material					
Housing		aluminum , Delta-Seal coated			
Optical face		glass pane			
Connector		metal			
Mass		50 g			
Compliance with standards and ves	directi	-			
Directive conformity					
EMC Directive 2004/108/EC		EN 60947-5-2:2007			
Standard conformity					
Product standard		EN 60947-5-2:2007 IEC 60947-5-2:2007			
Approvals and certificates					
UL approval		cULus Listed 57M3 (Only in association with UL Class 2 power supply; Type 1 enclosure)			
CCC approval		CCC approval / marking not required for products rated ≤36 V			

Accessories

OMH-41

Mounting bracket

OMH-09

Mounting bracket for Sensors series MLV41 for M12 rod mounting

ORR50G

Reflector, rectangular 50.9 mm x 60.9 mm, mounting holes, fixing strap and polarization filter

V3-GM-2M-PUR

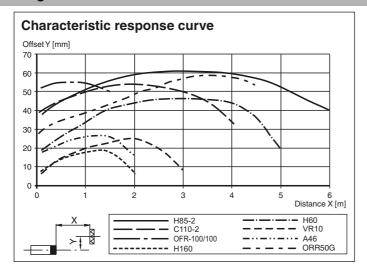
Cable socket, M8, 3-pin, PUR cable

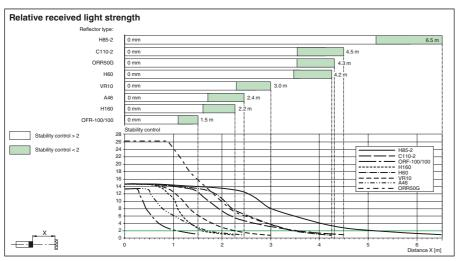
V3-WM-2M-PUR

Cable socket, M8, 3-pin, PUR cable

Other suitable accessories can be found at www.pepperl-fuchs.com

Curves/Diagrams





Additional information

Adjustment instructions for Teach-In operation:

Step	Switch	LED	LED	Time/	Explanations/
	position	green	yellow	frequency	comments
1	N	on	flashes	4/s	In switch position "N" directed towards reflector.
					Reflector detected without function reserve.
	N	on	on	-	In switch position "N" directed towards reflector.
					Reflector detected with function reserve (recommended).
2	Т	off/on	on	200 ms	The selection of a new switch position is indicated by the green LED going out for a short time.
					This also applies to the selection of the other switch positions.
	Т	flashes	flashes	2.5/s	Slow alternating flashing: Teach-In process has been performed correctly .
					Max. duration of the Teach-In process: 2 s

Germany: +49 621 776-4411

fa-info@pepperl-fuchs.com



FPEPPERL+FUCHS

	Т	flashes	flashes	8/s	Quick alternating flashing: Teach-In process has not been performed correctly . (e.g. receiver signal not sufficient, sensor not directed correctly towards reflector).
					Status is terminated by turning switch to position N.
3/1	1	on	on	-	Contrast detection 10 % is activated. (e.g. clean PET bottles filled with water)
3/2	II	on	on	-	Contrast detection 18 % is activated. (e.g. clear glass bottles)
3/3	III	on	on	-	Contrast detection 40 % is activated. (e.g. coloured glass or non-transparent materials)

Copyright Pepperl+Fuchs