

CE

Model Number

NCN25-F35-A2-250-V1

Features

- **Comfort series**
- 25 mm flush mountable
- Extended temperature range of sensor • component 0 ... 250 °C (0 ... 482 °F)
- 10 m cable between sensor and amplifier with metal case
- Suitable for drag chains
- Minimum bending radius of 30 cm for movable laying

Accessories

V1-G Female connector, M12, 4-pin, field attachable V1-W-2M-PUR Female cordset, M12, 4-pin, PUR cable V1-W Female connector, M12, 4-pin, field attachable V1-G-2M-PUR Female cordset, M12, 4-pin, PUR cable

General specifications Switching element function Rated operating distance s_n Installation Output polarity Assured operating distance Reduction factor r_{Al} Reduction factor r_{Cu} Reduction factor r₃₀₄ Mounting angle Amplifier housing Nominal ratings Operating voltage Switching frequency Hysteresis Reverse polarity protection Short-circuit protection Voltage drop Operating current No-load supply current Time delay before availability Switching state indicator Functional safety related parameters $MTTF_d$ Mission Time (T_M) Diagnostic Coverage (DC) Ambient conditions Ambient temperature Mechanical specifications Connection type Cable version Core cross-section Housing material Sensing face

Technical Data

DC Sa 0 ... 20 mm 0.5 0.5 0.6 ... 1 AI Stainless steel UB 10 ... 30 V 0 ... 20 Hz Н 0.3 ... 5 typ. 2 % reverse polarity protected $\begin{array}{l} \text{pulsing} \\ \leq 3 \text{ V} \end{array}$ Ud 0 ... 200 mA ΙL $\leq 25 \text{ mA}$ $\leq 20 \text{ ms}$ I_0 t. Multihole-LED, yellow 7515 a 20 a 0 % 0 ... 250 °C (32 ... 482 °F) Connector M12 x 1 , 4-pin PFA cable, with armour of stainless steel 3 x 0.34, screened PTFE / AI / 1.4305 / AISI 303 PTFE amplifier IP67 sensor IP40 L = 10 m - amplifier 0 °C ... 70 °C - r1.4305 dep. on thickness of measurement plate d: r_{1.4305} = 1 for d < 1mm Additional accessory: Protective cover SH-F35 is available for use

in areas where there is moisture and as a means of mechanical

protection. Compliance with standards and directives

Standard conformity

Standards

Degree of protection

Cable length

Note

EN 60947-5-2:2007 IEC 60947-5-2:2007

PNP

25 mm

flush mountable

NO/NC

Approvals and certificates

UL approval	cULus Listed, General Purpose, Class 2 Power Source
CCC approval	CCC approval / marking not required for products rated ${\leq}36~V$

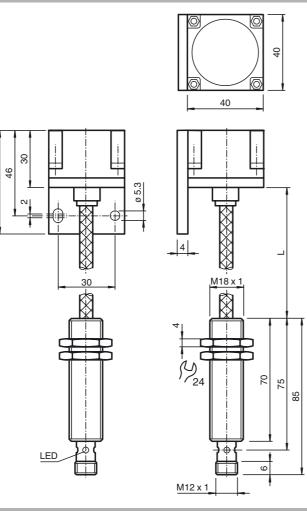
USA: +1 330 486 0001 fa-info@us.pepperl-fuchs.com Germany: +49 621 776 4411 fa-info@de.pepperl-fuchs.com

Singapore: +65 6779 9091 fa-info@sg.pepperl-fuchs.com 1

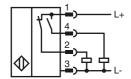
NCN25-F35-A2-250-V1

Dimensions

56



Electrical Connection



Pinout



Wire colors in accordance with EN 60947-5-2

1	BN	(brown)
2	WH	(white)
3	BU	(blue)
4	BK	(black)

Release date: 2015-03-11 07:50 Date of issue: 2015-03-11 187479_eng.xml

Refer to "General Notes Relating to Pepperl+Fuchs Product Information" Pepperl+Fuchs Group www.pepperl-fuchs.com USA: +1 330 486 0001 fa-info@us.pepperl-fuchs.com

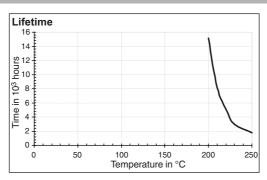
Germany: +49 621 776 4411 fa-info@de.pepperl-fuchs.com

Singapore: +65 6779 9091 fa-info@sg.pepperl-fuchs.com

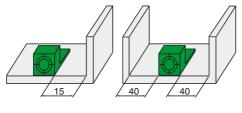


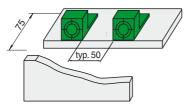
2

Additional Information

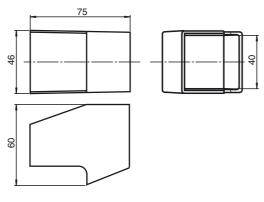


Installation:





Accessories: Protective Cover SH-F35



Refer to "General Notes Relating to Pepperl+Fuchs Product Information"

Pepperl+Fuchs Group www.pepperl-fuchs.com

Release date: 2015-03-11 07:50 Date of issue: 2015-03-11 187479_eng.xml

