

MTA 100

TE Internal #: 640456-2

PCB Mount Header, Vertical, Wire-to-Board, 2 Position, 2.54 mm [.1

in] Centerline, Partially Shrouded, Tin, Through Hole - Solder,

Signal, MTA 100

View on TE.com >



Connectors > PCB Connectors > PCB Headers & Receptacles > PCB Header: Polyester, Vertical, Unshrouded, No Mating Alignment











Connector System: Wire-to-Board

Number of Positions: 2

Number of Rows: 1

Centerline (Pitch): 2.54 mm [.1 in]
PCB Mount Orientation: Vertical

All PCB Header: Polyester, Vertical, Unshrouded, No Mating Alignment (142)

Features

Product Type Features

| Connector System | Wire-to-Board |
|-----------------------------------|-----------------------|
| Header Type | Partially Shrouded |
| Sealable | No |
| Connector & Contact Terminates To | Printed Circuit Board |
| PCB Connector Assembly Type | PCB Mount Header |
| Configuration Features | |
| Number of Columns | 2 |
| Number of Positions | 2 |
| Number of Rows | 1 |
| PCB Mount Orientation | Vertical |
| Electrical Characteristics | |

250 VAC

Operating Voltage



Body Features

| Primary Product Color | Natural |
|---|-----------------------|
| Contact Features | |
| Contact Mating Area Length | 7.49 mm[.295 in] |
| Mating Square Post Dimension | .64 mm[.025 in] |
| PCB Contact Termination Area Plating Material Thickness | 3.81 µm[150 µin] |
| Contact Layout | Inline |
| Contact Underplating Material Thickness | 1.27 μm[50 μin] |
| Contact Mating Area Plating Material Thickness | 3.81 μm[150 μin] |
| PCB Contact Termination Area Plating Material Finish | Matte |
| Contact Shape & Form | Square |
| Contact Mating Area Plating Material Finish | Matte |
| Contact Underplating Material | Nickel |
| PCB Contact Termination Area Plating Material | Tin |
| Contact Base Material | Copper Alloy |
| Contact Mating Area Plating Material | Tin |
| Contact Type | Pin |
| Contact Current Rating (Max) | 5 A |
| Termination Features | |
| Square Termination Post & Tail Dimension | .64 mm[.025 in] |
| Termination Post & Tail Length | 3.56 mm[.14 in] |
| Termination Method to Printed Circuit Board | Through Hole - Solder |
| Mechanical Attachment | |
| Mating Alignment Type | Polarization |
| Mating Retention | With |
| Panel Mount Feature | Without |
| Mating Retention Type | Friction Lock |
| Connector Mounting Type | Board Mount |
| Mating Alignment | With |
| PCB Mount Alignment | Without |
| PCB Mount Retention | Without |
| Housing Features | |



| Housing Material | Polyester - GF |
|---|----------------------------------|
| Centerline (Pitch) | 2.54 mm[.1 in] |
| Dimensions | |
| Connector Length | 5.08 mm[.2 in] |
| Connector Height | 5.72 mm[.225 in] |
| Connector Width | 10.79 mm[.425 in] |
| PCB Thickness (Recommended) | 1.6 mm[.063 in] |
| Usage Conditions | |
| Operating Temperature Range | -55 – 105 °C[-67 – 221 °F] |
| Operation/Application | |
| | |
| Circuit Application | Signal |
| Circuit Application Industry Standards | Signal |
| | Signal CSA, UL |
| Industry Standards | |
| Industry Standards Agency/Standard | CSA, UL |
| Industry Standards Agency/Standard Approved Standards | CSA, UL CSA LR7189, UL E28476 |
| Industry Standards Agency/Standard Approved Standards UL Flammability Rating | CSA, UL CSA LR7189, UL E28476 |

Product Compliance

For compliance documentation, visit the product page on TE.com>

| EU RoHS Directive 2011/65/EU | Compliant |
|---|---|
| EU ELV Directive 2000/53/EC | Compliant |
| China RoHS 2 Directive MIIT Order No 32, 2016 | No Restricted Materials Above Threshold |
| EU REACH Regulation (EC) No. 1907/2006 | Current ECHA Candidate List: JAN 2023 (233) Candidate List Declared Against: JAN 2023 (233) Does not contain REACH SVHC |
| Halogen Content | Not Low Halogen - contains Br or Cl > 900 ppm. |
| Solder Process Capability | Wave solder capable to 265°C |
| | |

Product Compliance Disclaimer



This information is provided based on reasonable inquiry of our suppliers and represents our current actual knowledge based on the information they provided. This information is subject to change. The part numbers that TE has identified as EU RoHS compliant have a maximum concentration of 0.1% by weight in homogenous materials for lead, hexavalent chromium, mercury, PBB, PBDE, DBP, BBP, DEHP, DIBP, and 0.01% for cadmium, or qualify for an exemption to these limits as defined in the Annexes of Directive 2011/65/EU (RoHS2). Finished electrical and electronic equipment products will be CE marked as required by Directive 2011/65/EU. Components may not be CE marked. Additionally, the part numbers that TE has identified as EU ELV compliant have a maximum concentration of 0.1% by weight in homogenous materials for lead, hexavalent chromium, and mercury, and 0.01% for cadmium, or qualify for an exemption to these limits as defined in the Annexes of Directive 2000/53/EC (ELV). Regarding the REACH Regulation, the information TE provides on SVHC in articles for this part number is based on the latest European Chemicals Agency (ECHA) 'Guidance on requirements for substances in articles' posted at this URL: https://echa.europa.eu/guidance-documents/guidance-on-reach

Compatible Parts





Nylon Tin Plated Receptacle: 2.54 mm,

with Mating Alignment, MTA 100







Also in the Series | MTA 100




Insertion & Extraction Tools(2)



PCB Connector Covers(69)



PCB Connector Keying(1)



PCB Headers & Receptacles(451)

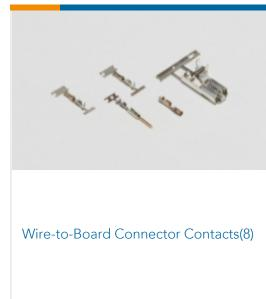




Standard Rectangular Connectors (498)



Wire-to-Board Connector Assemblies & Housings(1)



Customers Also Bought



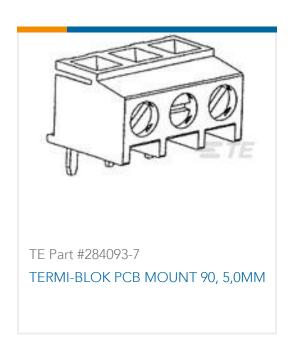




TE Part #640457-2 02P MTA100 HDR ASSY SQ R/A F/L



TE Part #640445-6 06P MTA156 HDR ASSY FL/STR SN





Documents

Product Drawings

02P MTA100 HDR ASSY F/L SQ STR

English

CAD Files

Customer View Model

ENG_CVM_CVM_640456-2_AA.2d_dxf.zip

English

3D PDF

3D

Customer View Model

ENG_CVM_CVM_640456-2_AA.3d_igs.zip

English

Customer View Model

ENG_CVM_CVM_640456-2_AA.3d_stp.zip

English

By downloading the CAD file I accept and agree to the Terms and Conditions of use

PCB Mount Header, Vertical, Wire-to-Board, 2 Position, 2.54 mm [.1 in] Centerline, Partially Shrouded, Tin, Through Hole - Solder, Signal, MTA 100



Product Specifications

Application Specification

English

Product Environmental Compliance

Product Compliance Document

English

Product Compliance Document

English

Agency Approvals

UL

English