



the sensor people





Part no.: 68090212 MLC300T20-1200 Safety light curtain transmitter











Figure can vary

# **Contents**

- Technical data
- Dimensioned drawings
- Electrical connection
- Circuit diagrams
- Operation and display
- Suitable receivers
- · Part number code
- Notes
- Accessories



### **Technical data**

Posts deta			
Basic data	MI C 200		
Series	MLC 300 Transmitter		
Device type	1 1 1 1 1 1 1 1 1 1 1 1 1 1 1 1 1 1 1 1		
Contains	2x BT-NC sliding block		
Application	Hand protection		
Functions			
Functions	Range reduction Transmission channel changeover		
	Transmission channel changeover		
Characteristic parameters			
Type	2 , IEC/EN 61496		
SIL	1 , IEC 61508		
SILCL	1 , IEC/EN 62061		
Mission time T <sub>M</sub>	20 years , EN ISO 13849-1		
Wilder time Time	20 years, 214 100 10040 1		
Protective field data			
Resolution	20 mm		
Protective field height	1,200 mm		
Operating range	0 15 m		
Optical data			
Synchronization	Optical between transmitter and receiver		
Light source	LED , Infrared		
LED light wavelength	940 nm		
Transmitted-signal shape	Pulsed		
LED group	Exempt group in acc. with EN 62471:2008		
Electrical data			
Protective circuit	Overvoltage protection Short circuit protected		
Performance data			
Supply voltage U <sub>B</sub>	24 V , DC , -20 20 %		
Current consumption, max.	50 mA		
Fuse	2 A semi time-lag		
Inputs			
Number of digital switching inputs	1 Piece(s)		
Switching inputs			
Туре	Digital switching input		
Switching voltage high, min.	18 V		
Switching voltage low, max.	2.5 V		
Switching voltage, typ.	22.5 V		
Voltage type	DC		
Connection			
Number of connections	1 Piece(s)		
	1 Piece(s)		



Connection 1		
Type of connection	Connector	
Function	Machine interface	
Thread size	M12	
Material	Metal	
No. of pins	5 -pin	
Cable properties		
Permissible conductor cross section, typ.	0.25 mm²	
Length of connection cable, max.	100 m	
Permissible cable resistance to load, max.	200 Ω	

Mechanical data	
Dimension (W x H x L)	29 mm x 1,266 mm x 35.4 mm
Housing material	Metal , Aluminum
Lens cover material	Plastic / PMMA
Material of end caps	Diecast zinc
Net weight	1,350 g
Housing color	Yellow, RAL 1021
Type of fastening	Groove mounting Mounting bracket Mounting on Device Column Swivel mount

Operation and display	
Type of display	LED
Number of LEDs	2 Piece(s)

Environmental data	
Ambient temperature, operation	0 55 °C
Ambient temperature, storage	-30 70 °C
Relative humidity (non-condensing)	0 95 %

Certifications			
Degree of protection	IP 65	IP 65	
Protection class	III		
Certifications	c CSA US c TÜV NRTL US TÜV Süd		
Vibration resistance	50 m/s²		
Shock resistance	100 m/s²		
US patents	US 6,418,546 B		

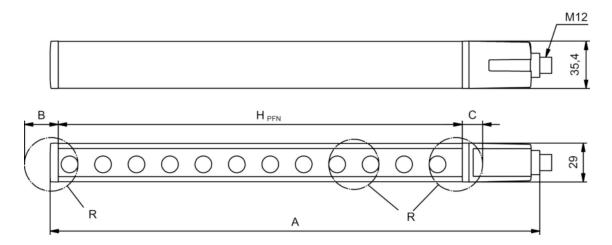
Classification	
Customs tariff number	85365019
eCl@ss 8.0	27272704
eCl@ss 9.0	27272704
ETIM 5.0	EC002549
ETIM 6.0	EC002549



### **Dimensioned drawings**

All dimensions in millimeters

Calculation of the effective protective field height HPFE = HPFN + B + C



HPFE Effective protective field height = 1217 mm

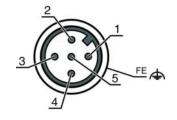
H<sub>PFN</sub> Nominal protective field height = 1200 mm

- A Total height = 1266 mm
- B 7 mm
- C 10 mm
- R Effective protective field height HPFE goes beyond the dimensions of the optics area to the outer borders of the circles labeled with R.

#### **Electrical connection**

Connection 1		
Type of connection	Connector	
Function	Machine interface	
Thread size	M12	
Туре	Male	
Material	Metal	
No. of pins	5 -pin	
Encoding	A-coded	
Connector housing	FE/SHIELD	

Pin	Pin assignment	Conductor color
1	VIN1	Brown
2	n.c.	White
3	VIN2	Blue
4	RNG	Black
5	FE/SHIELD	Gray

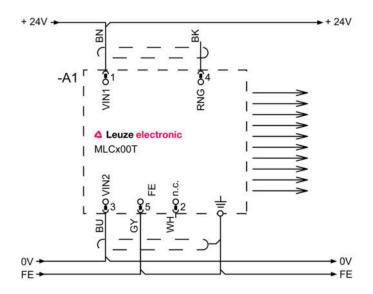


Leuze electronic GmbH + Co. KG, In der Braike 1, 73277 Owen Phone: +49 7021 573-0, Fax: +49 7021 573-199



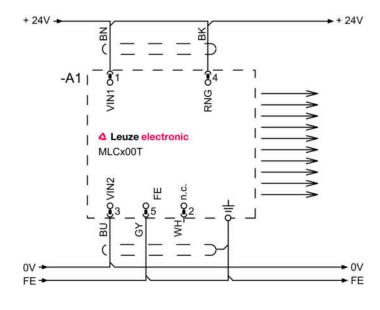
### **Circuit diagrams**

### Transmission channel C1, reduced range



- 1 VIN1 = +24 V
- 3 VIN2 = 0 V
- 4 RNG = 0 V or open

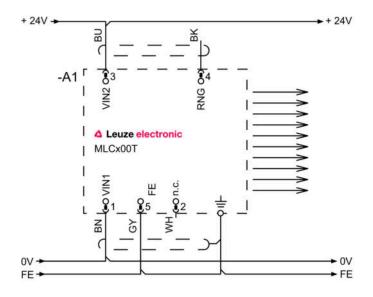
### Transmission channel C1, standard range



- 1 VIN1 = +24 V
- 3 VIN2 = 0 V
- 4 RNG = +24 V

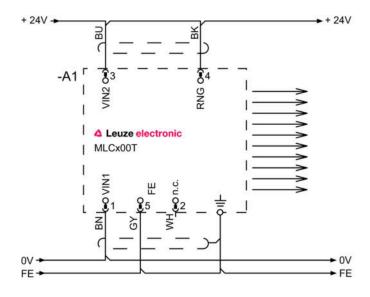


### Transmission channel C2, reduced range



- 1 VIN1 = 0 V
- 3 VIN2 = +24 V 4 RNG = 0 V or open

### Transmission channel C2, standard range



- 1 VIN1 = 0 V
- 3 VIN2 = +24 V
- 4 RNG = +24 V

### **Operation and display**

#### **LEDs**

LED	Display	Meaning	
1	Off	Device switched off	



LED	Display	Meaning	
	Red, continuous light	Device error	
	Green, continuous light	Normal operation	
2	Green, flashing	Reduced range selected by the wiring of pin 4	
	Off	Transmission channel C1	
	Green, continuous light	Transmission channel C2	

### Suitable receivers

Part no.	Designation	Article	Description
68091212	MLC310R20-1200	Safety light curtain receiver	Resolution: 20 mm Protective field height: 1,200 mm Response time: 22 ms Connection: Connector, M12, Metal, 5 -pin Function package: Basic
68092212	MLC320R20-1200	Safety light curtain receiver	Resolution: 20 mm Protective field height: 1,200 mm Response time: 22 ms Connection: Connector, M12, Metal, 8 -pin Function package: Standard

#### Part number code

Part designation: MLCxyy-za-hhhhei-ooo

MLC	Safety light curtain				
х	Series: 3: MLC 300 5: MLC 500				
уу	Function classes: 00: transmitter 01: transmitter (AIDA) 02: transmitter with test input 10: basic receiver - automatic restart 11: basic receiver - automatic restart (AIDA) 20: standard receiver - EDM/RES selectable 30: extended receiver - blanking/muting				
z	Device type: T: transmitter R: receiver				
а	Resolution: 14: 14 mm 20: 20 mm 30: 30 mm 40: 40 mm 90: 90 mm				
hhhh	Protective field height: 150 3000: from 150 mm to 3000 mm				
е	Host/Guest (optional): H: Host MG: Middle Guest G: Guest				
i	Interface (optional): /A: AS-i				
000	Option: //: high Vibration-proof EX2: explosion protection (zones 2 + 22) SPG: Smart Process Gating				



#### Note

A list with all available device types can be found on the Leuze electronic website at www.leuze.com.

#### **Notes**

#### Observe intended use!

- The product may only be put into operation by competent persons.
- · Only use the product in accordance with its intended use.

#### **Accessories**

# Connection technology - Connection cables

Part no.	Designation	Article	Description
50133860	KD S-M12-5A- P1-050	Connection cable	Connection 1: Connector, M12, Axial, Female, A-coded, 5 -pin Connection 2: Open end Shielded: Yes Cable length: 5,000 mm Sheathing material: PUR

## Mounting technology - Swivel mounts

Part no.	Designation	Article	Description
429393	BT-2HF	Mounting bracket set	Contains: 2x BT-HF swivel mount, 1 cylinder for mounting on the light curtain Fastening, at system: Through-hole mounting Mounting bracket, at device: Clampable Type of mounting device: Turning, 360° Material: Metal, Plastic

# Alignment aids

	Part no.	Designation	Article	Description
1	520101	AC-ALM-M	Alignment aid	Housing material: Plastic

#### Services

Part no.	Designation	Article	Description
S981050	CS40-I-140	Safety inspection "Safety light barriers"	Details: Checking of a safety light barrier application in accordance with current standards and guidelines. Inclusion of the device and machine data in a database, production of a test log per application.  Conditions: It must be possible to stop the machine, support provided by customer's employees and access to the machine for Leuze employees must be ensured.  Restrictions: Travel costs and accommodation expenses charged separately and according to expenditure.

Leuze electronic GmbH + Co. KG, In der Braike 1, 73277 Owen Phone: +49 7021 573-0, Fax: +49 7021 573-199



	Part no.	Designation	Article	Description
	S981046	CS40-S-140	Start-up support	Details: For safety devices including stopping time measurement and initial inspection. Conditions: Devices and connection cables are already mounted, price not including travel costs and, if applicable, accommodation expenses. Restrictions: Max. 2 h., no mechanical (mounting) and electrical (wiring) work performed, no changes (attachments, wiring, programming) to third-party components in the nearby environment.

#### Note

A list with all available accessories can be found on the Leuze electronic website in the Download tab of the article detailed page.