
SIEMENS

Data sheet 3RT2327-2AP00



4NO CONTACTOR, AC1: 50A AC 230V 50HZ 4-POLE, 4NO, SZ: S0, SPRING-LOADED TERMINAL 1NO+1NC INTEGR.

product brand name	SIRIUS
Product designation	3RT2 contactor

General technical data:			
Insulation voltage			
Rated value	V	690	
Degree of pollution		3	
Surge voltage resistance Rated value	kV	6	
Mechanical service life (switching cycles)			
 of the contactor typical 		10 000 000	
 of the contactor with added electronics- compatible auxiliary switch block typical 		5 000 000	
 of the contactor with added auxiliary switch block typical 		10 000 000	
Thermal short-time current restricted to 10 s	Α	260	
Protection class IP			
• on the front		IP20	
• of the terminal		IP20	
Equipment marking			
● acc. to DIN EN 61346-2		Q	
● acc. to DIN EN 81346-2		Q	

Main circuit:		
Number of poles for main current circuit	4	
Number of NC contacts for main contacts	0	
Number of NO contacts for main contacts	4	
Operating voltage		

• at AC-3 Rated value maximum	V	690
Operating current		
• at AC-1		
— at 400 V at ambient temperature 40 °C Rated value	Α	50
— up to 690 V at ambient temperature 40 °C Rated value	Α	50
— up to 690 V at ambient temperature 60 °C Rated value	Α	42
• at AC-2 at 400 V Rated value	Α	17
• at AC-3		
— at 400 V Rated value	Α	15.5
• at AC-4 at 400 V Rated value	Α	15.5
Operating current with 1 current path		
• at DC-1		
— at 24 V Rated value	Α	35
— at 110 V Rated value	Α	4.5
— at 220 V Rated value	Α	1
— at 440 V Rated value	Α	0.4
• at DC-3 at DC-5		
— at 24 V Rated value	Α	20
— at 110 V Rated value	Α	2.5
— at 220 V Rated value	Α	1
— at 440 V Rated value	Α	0.09
Operating current with 2 current paths in series		
• at DC-1		
— at 24 V Rated value	Α	35
— at 110 V Rated value	Α	35
— at 220 V Rated value	Α	1
— at 440 V Rated value	Α	1
• at DC-3 at DC-5		
— at 110 V Rated value	Α	15
— at 220 V Rated value	Α	3
— at 24 V Rated value	Α	35
— at 440 V Rated value	Α	0.27
Operating current with 3 current paths in series		
• at DC-1		
— at 24 V Rated value	Α	35
— at 110 V Rated value	Α	35
— at 220 V Rated value	Α	42
— at 440 V Rated value	Α	2.9

— at 110 V Rated value	Α	35
— at 220 V Rated value	Α	10
— at 24 V Rated value	Α	35
— at 440 V Rated value	Α	0.6
Operating power		
• at AC-1 at 400 V Rated value	kW	28
• at AC-2 at 400 V Rated value	kW	9
• at AC-4 at 400 V Rated value	kW	7.5
Operating power		
• at AC-1		
— at 230 V at 60 °C Rated value	kW	16
— at 230 V Rated value	kW	28
— at 400 V at 60 °C Rated value	kW	28
• at AC-3		
— at 230 V Rated value	kW	4
— at 400 V Rated value	kW	7.5
Operating frequency		
• at AC-3 maximum	1/h	750
Control circuit/ Control:		
Type of voltage of the control supply voltage		AC
Control supply voltage with AC	_	
at 50 Hz Rated value	V	230
Operating range factor control supply voltage rated		
value of the magnet coil with AC		
● at 50 Hz		0.8 1.1
● at 60 Hz		0.85 1.1
Auxiliary circuit:		
Number of NC contacts		
• for auxiliary contacts		
— instantaneous contact		1
Number of NO contacts	_	
• for auxiliary contacts		
 instantaneous contact 		1
Product expansion Auxiliary switch		Yes
Operating current at AC-15		
• at 230 V Rated value	Α	10
• at 400 V Rated value	Α	3
• at 690 V Rated value	Α	1
Operating current		
● at DC-12 at 125 V Rated value	Α	2
● at DC-12 at 220 V Rated value	Α	1

• at DC-12 at 600 V Rated value	Α	0.15
• at DC-13 at 125 V Rated value	Α	0.9
• at DC-13 at 220 V Rated value	Α	0.3
• at DC-13 at 600 V Rated value	Α	0.1
Operating current		
• at DC-12		
— at 60 V Rated value	Α	6
— at 110 V Rated value	Α	3
• at DC-13		
— at 24 V Rated value	Α	10
— at 60 V Rated value	Α	2
— at 110 V Rated value	Α	1
Contact reliability of the auxiliary contacts		1 faulty switching per 100 million (17 V, 1 mA)

UL/CSA ratings:		
Full-load current (FLA) for three-phase AC motor		
• at 480 V Rated value	Α	14
• at 600 V Rated value	Α	17
yielded mechanical performance [hp]		
● for single-phase AC motor at 110/120 V Rated value	metric hp	1
 for single-phase AC motor at 230 V Rated value 	metric hp	3
 for three-phase AC motor at 200/208 V Rated value 	metric hp	3
 for three-phase AC motor at 220/230 V Rated value 	metric hp	5
 for three-phase AC motor at 460/480 V Rated value 	metric hp	10
• for three-phase AC motor at 575/600 V Rated value	metric hp	15
Contact rating of the auxiliary contacts acc. to UL		A600 / Q600

Short-circuit:	
Design of the fuse link	
• for short-circuit protection of the main circuit	
 with type of assignment 1 required 	gL/gG LV HRC 3NA, DIAZED 5SB, NEOZED 5SE: 63 A
— with type of assignment 2 required	gL/gG LV HRC 3NA, DIAZED 5SB, NEOZED 5SE: 25 A
• for short-circuit protection of the auxiliary switch required	fuse gL/gG: 10 A

Installation/ mounting/ dimensions:

mounting position		+/-180° rotation possible on vertical mounting surface; can be tilted forward and backward by +/-
		22.5° on vertical mounting surface
Mounting type		screw and snap-on mounting onto 35 mm standard
		mounting rail according to DIN EN 50022
 Side-by-side mounting 		Yes
Height	mm	85
Width	mm	61
Depth	mm	97
Required spacing		
with side-by-side mounting		
— forwards	mm	0
— Backwards	mm	0
— upwards	mm	0
— downwards	mm	0
— at the side	mm	0
for grounded parts		
— forwards	mm	0
— Backwards	mm	0
— upwards	mm	0
— at the side	mm	6
— downwards	mm	0
• for live parts		
— forwards	mm	0
— Backwards	mm	0
— upwards	mm	0
— downwards	mm	0
— at the side	mm	6
Connections/ Terminals:		
Type of electrical connection		
for main current circuit		spring-loaded terminals
 for auxiliary and control current circuit 		spring-loaded terminals
Type of connectable conductor cross-section		
• for main contacts		
— single or multi-stranded		2x (1 10 mm²)
 finely stranded with core end processing 		2x (1 6 mm²)
 finely stranded without core end processing 		2x (1 6 mm²)
 for AWG conductors for main contacts 		2x (18 8)
• for auxiliary contacts		
— single or multi-stranded		2x (0,5 2,5 mm²)
— finely stranded with core end processing		2x (0.5 1.5 mm²)

 finely stranded without core end processing 		2x (0.5 2.5 mm²)
• for AWG conductors for auxiliary contacts		2x (20 14)
Apparent pick-up power of the magnet coil with AC		
● at 50 Hz	V·A	77
Safety related data:		
B10 value with high demand rate acc. to SN 31920		1 000 000
Proportion of dangerous failures		
 with low demand rate acc. to SN 31920 	%	40
• with high demand rate acc. to SN 31920	%	73
Failure rate [FIT] with low demand rate acc. to SN 31920	FIT	100
Product function Mirror contact acc. to IEC 60947-4-1		Yes
T1 value for proof test interval or service life acc. to IEC 61508	У	20
Protection against electrical shock		finger-safe
Mechanical data:		
Size of contactor		S0
Ambient conditions:		
Installation altitude at height above sea level	m	2 000
maximum		
Ambient temperature		
during operation	°C	-25 +60
during storage	°C	-55 + 80
Certificates/ approvals:		

General Product Approval

EMC

Functional Safety/Safety of Machinery











Type Examination

Declaration	of
Conformity	

Test Certificates

Shipping Approval



EG-Konf.

Special Test Certificate Type Test
Certificates/Test
Report







Shipping Approval

other



GL



LRS







Confirmation

other

Environmental Confirmations



Further information

Information- and Downloadcenter (Catalogs, Brochures,...)

http://www.siemens.com/industrial-controls/catalogs

Industry Mall (Online ordering system)

http://www.siemens.com/industrymall

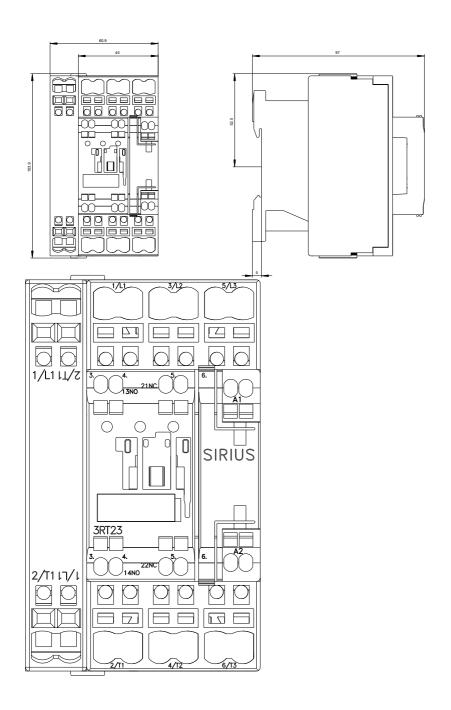
Cax online generator

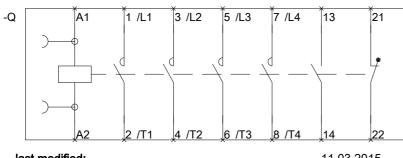
http://support.automation.siemens.com/WW/CAXorder/default.aspx?lang=en&mlfb=3RT23272AP00

Service&Support (Manuals, Certificates, Characteristics, FAQs,...)

http://support.automation.siemens.com/WW/view/en/3RT23272AP00/all

Image database (product images, 2D dimension drawings, 3D models, device circuit diagrams, EPLAN macros, ...) http://www.automation.siemens.com/bilddb/cax_de.aspx?mlfb=3RT23272AP00&lang=en





last modified: 11.03.2015