Kingbright

PHOTOCOUPLER

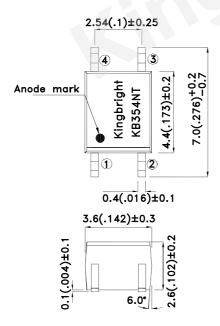
Features

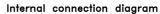
- 1.AC inputs.
- 2. High current transfer ratio.
- 3. Opaque type, mini-flat package.
- 4.Subminiature type (The volume is smaller than that of our conventional DIP type by as far as 30%).
- 5.Isolation voltage between input and output Viso:3750Vrms.
- 6.Employs double transfer mold technology.
- 7. Recognized by UL and CUL, file NO. E225308.
- 8. Approved by VDE 0884 Teil2(NO:40017614).
- 9.Package: 1000Pcs / Reel.
- 10. Moisture sensitivity level: level 4.
- 11.RoHS Compliant.

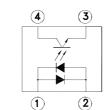
Applications

1. Hybrid substrates that require high density mounting.

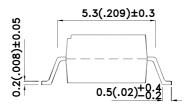
*PACKAGE DIMENSIONS (UNIT:mm) SMD Type





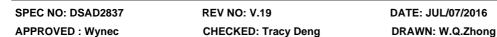


- 1 Anode/Cathode
- 3 Emitter
- 2 Cathode/Anode
- (4) Collector



Notes:

- 1. All dimensions are in millimeters (inches).
- 2. Tolerance is $\pm 0.25(0.01")$ unless otherwise noted.
- 3. Lead spacing is measured where the leads emerge from the package.
- 4. The specifications, characteristics and technical data described in the datasheet are subject to change without prior notice.



PAGE: 1 OF 7 ERP: 1205000038



PHOTOCOUPLER

*Absolute Maximum Ratings (Ta=25°C)

	Parameter	Symbol	Rating	Unit
	Forward current	lF	±50	mA
Input	Power dissipation	Р	70	mW
Output	Collector-emitter voltage	VCEO	35	V
	Emitter-collector voltage	VECO	6	V
	Collector current	IC	50	mA
	Collector power dissipation	Pc	150	mW
Total power dissipation		P tot	170	mW
*1 Isolation voltage		V iso	3750	Vrms
Operating temperature		T opr	-30 to +100	°C
Storage temperature		T stg	-40 to +125	°C
*2 Soldering temperature		T sol	260	°C

^{*1 40} to 60%RH, AC for1 minute.

*Electro-optical Characteristics

Parameter		Symbol	Conditions	Min.	Тур.	Max.	Unit	
Input	Forward voltage		VF	IF=± 20mA	-	1.2	1.4	V
	Peak forward voltage		VFM	IFM=0.5A	-	-	3.0	V
Output	Collector dark current		ICEO	Vce=20V IF=0	-	-	10 ⁻⁷	Α
	Collector-emitter breakdown voltage		BV _{CEO}	I _C =0.1mA IF=0	35	-	_	V
	Emitter-collector breakdown voltage		BV _{ECO}	I _E =10uA IF=0	6	-		V
Transfer charact- eristics	Current transfer ration		CTR	IF=± 1mA Vce=5V	20	-	400	%
	Collector-emitter saturation voltage		VCE (sat)	IF=± 20mA IC=1mA	-	0.1	0.2	V
	Response	Rise time	tr	Vce=2V IC=2mA	-	4	18	uS
		Fall time	tf	RL=100Ω		3	18	uS

Model No.	Rank mark	CTR(%)
KB354N1T	Α	50 to 150
	L	20 to 50
KB354NT	Α	50 to 150
	В	150 to 300

SPEC NO: DSAD2837 REV NO: V.19 DATE: JUL/07/2016 PAGE: 2 OF 7

APPROVED: Wynec CHECKED: Tracy Deng DRAWN: W.Q.Zhong ERP: 1205000038

^{*2} For 10 seconds.

^{*3} Relative humidity levels maintained between 40% and 60% in production area are recommended to avoid the build-up of static electricity – Ref JEDEC/JESD625-A and JEDEC/J-STD-033.

Kingbright

PHOTOCOUPLER

Fig. 1 Current Transfer vs. Forward Current

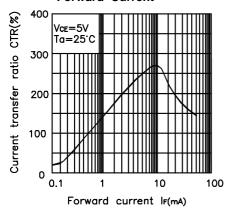


Fig. 3 Collector Current vs.
Collector-emitter Voltage

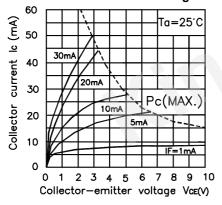


Fig. 5 Collector-emitter Saturation Voltage vs. Ambient Temperature

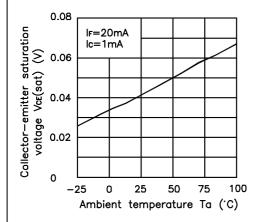


Fig. 2 Forward Current vs. Forward voltage

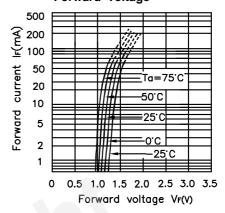
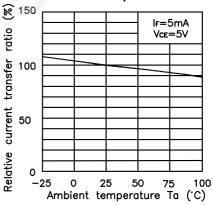


Fig. 4 Forward Current vs.
Ambient Temperature



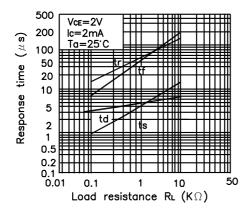
SPEC NO: DSAD2837 REV NO: V.19
APPROVED: Wynec CHECKED: Tracy Deng

DATE: JUL/07/2016 DRAWN: W.Q.Zhong PAGE: 3 OF 7 ERP: 1205000038

Kingbright

PHOTOCOUPLER

Fig. 6 Response Time vs. Load Resistance



Test Circuit for Response Time

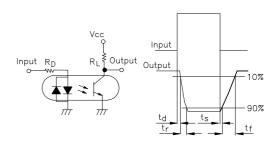


Fig. 7 Collector-emitter Saturation Voltage vs. Forward Current

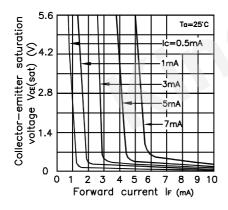
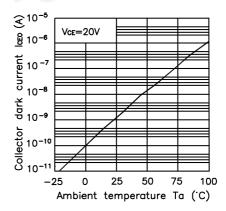


Fig. 8 Collector Dark Current vs.
Ambient Temperature



SPEC NO: DSAD2837 REV NO: V.19 DATE: JUL/07/2016 PAGE: 4 OF 7

APPROVED: Wynec CHECKED: Tracy Deng DRAWN: W.Q.Zhong ERP: 1205000038

Kingbright

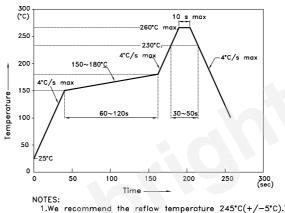
PHOTOCOUPLER

*NOTES ON HANDLING

1. Cautions regarding noise

Be aware that power is suddenly into the componment any surge current may cause damage happen, even if the voltage is within the absolute maximum ratings.

Reflow Soldering Profile For Lead-free SMT Process.



- 10.13. 1.We recommend the reflow temperature 245°C(+/-5°C). The maximum soldering temperature should be limited to 260°C.
- 2.Don't cause stress to the epoxy resin while it is exposed to high temperature.

3. Number of reflow process shall be 2 times or less.

CAUTION

Within this device there exists GaAs (Gallium Arsenide) material which is a harmful substance if ingested. GaAs dust and fumes are toxic. Do not break, cut or pulverize the product, or use chemicals to dissolve them.

RESTRICTIONS ON PRODUCT USE

- The information in this document is subject to change without notice. Before using this document, please confirm that this is the latest version. Not all devices / types available in every country.
- We are mention about our product quality stablity, semiconductor devices in general can malfunction or fail due to their inherent electrical sensitivity and vulnerability to physical stress. It is the responsibility of the buyer, when utilizing KINGBRIGHT products, to observe standards of safety, and to a avoid situations in which a malfunction or failure of a KINGBRIGHT product could cause loss of human life, bodily injury or damage to property. In developing your designs, please ensure that KINGBRIGHT products are used within specified operating ranges as set forth in the most recent products specifications.

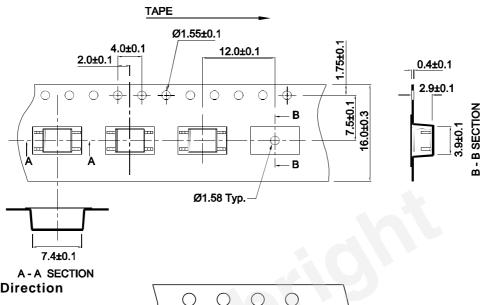
SPEC NO: DSAD2837 **REV NO: V.19 DATE: JUL/07/2016** PAGE: 5 OF 7 ERP: 1205000038 APPROVED: Wynec **CHECKED: Tracy Deng** DRAWN: W.Q.Zhong

Kingbright

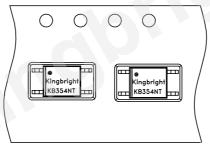
PHOTOCOUPLER

Outline and Dimension (Tape)

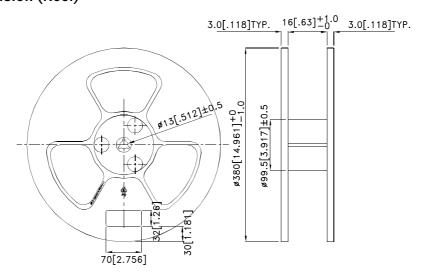
(Units: mm)



Tape Direction



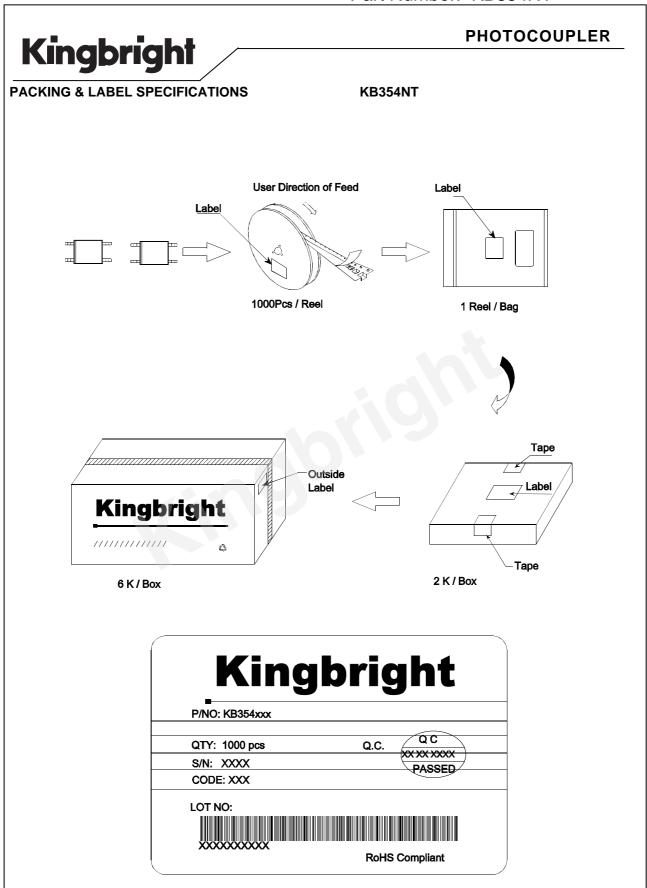
Outline and Dimension (Reel)



Packing:1000pcs/reel

SPEC NO: DSAD2837 APPROVED: Wynec

REV NO: V.19 CHECKED: Tracy Deng DATE: JUL/07/2016 DRAWN: W.Q.Zhong PAGE: 6 OF 7 ERP: 1205000038



SPEC NO: DSAD2837 APPROVED : Wynec REV NO: V.19 CHECKED: Tracy Deng DATE: JUL/07/2016 DRAWN: W.Q.Zhong PAGE: 7 OF 7 ERP: 1205000038