



the sensor people





Figure can vary

Part no.: 50119775 CML720i-R20-950.A/L-M12 Light curtain receiver







Contents

- Technical data
- Dimensioned drawings
- Electrical connection
- Operation and display
- Suitable transmitters
- · Part number code
- Notes
- Accessories



Technical data

| Basic data | |
|-------------------------------------|---|
| Series | 720 |
| Operating principle | Throughbeam principle |
| Device type | Receiver |
| Contains | 2x BT-NC sliding block |
| Application | Object measurement |
| - Application | S S JOSE MISSISSING. |
| Special design | |
| Special design | Crossed-beam scanning |
| Special design | Diagonal-beam scanning Parallel-beam scanning |
| Optical data | |
| Operating range | Guaranteed operating range |
| Operating range | 0.3 7 m |
| Operating range limit | Typical operating range |
| Operating range limit | 0.2 9 m |
| Measurement field length | 950 mm |
| Number of beams | 48 Piece(s) |
| Beam spacing | 20 mm |
| | |
| Measurement data | |
| Minimum object diameter | 30 mm |
| | |
| Electrical data | |
| Protective circuit | Polarity reversal protection Short circuit protected Transient protection |
| Performance data | · |
| Supply voltage U _B | 18 30 V , DC |
| Residual ripple | 0 15 % , From U _B |
| Open-circuit current | 0 215 mA , The specified values refer to the entire package consisting of transmitter and receiver. |
| Inputs/outputs selectable | |
| Output current, max. | 100 mA |
| Input resistance | 6,000 Ω |
| Number of inputs/outputs selectable | 4 Piece(s) |
| Туре | Inputs/outputs selectable |
| Voltage type, outputs | DC |
| Switching voltage, outputs | Typ. U _B / 0 V |
| Voltage type, inputs | DC |
| Switching voltage, inputs | high: ≥6V low: ≤4V |
| Input/output 1 | 10VV. =T V |
| Activation/disable delay | 0 1 ms |
| / Tour duois a duoid duoid y | V 1 IIIU |
| Timing | |
| Readiness delay | 400 ms |
| Cycle time | 1.84 ms |
| Response time per beam | 30 µs |
| | |



| Interfere | | |
|--|--|--|
| Interface | | |
| Type | IO-Link | |
| IO-Link | 2011 | |
| COM mode | COM2 | |
| Specification | V1.0.1 V1.1 | |
| Min. cycle time | COM2 = 2.3 ms | |
| Service interface | | |
| Туре | IO-Link | |
| IO-Link | | |
| Function | Configuration via software Service | |
| Connection | | |
| Number of connections | 2 Piece(s) | |
| Plug outlet | Axial | |
| Connection 1 | | |
| Function | Configuration interface Signal IN Signal OUT Voltage supply | |
| Type of connection | Connector | |
| Thread size | M12 | |
| Туре | Male | |
| Material | Metal | |
| No. of pins | 8 -pin | |
| Encoding | A-coded | |
| Connection 2 | | |
| Function | Connection to transmitter | |
| Type of connection | Connector | |
| Thread size | M12 | |
| Туре | Female | |
| Material | Metal | |
| No. of pins | 5 -pin | |
| Encoding | A-coded | |
| Mechanical data | | |
| Design | Cubic | |
| Dimension (W x H x L) | 29 mm x 35.4 mm x 1,035 mm | |
| Housing material | Metal , Aluminum | |
| Lens cover material | Plastic | |
| Net weight | 1,150 g | |
| Housing color | Silver | |
| Type of fastening | Groove mounting Via optional mounting device | |
| | | |
| Operation and display | | |
| Operation and display Type of display | LED OLED display | |

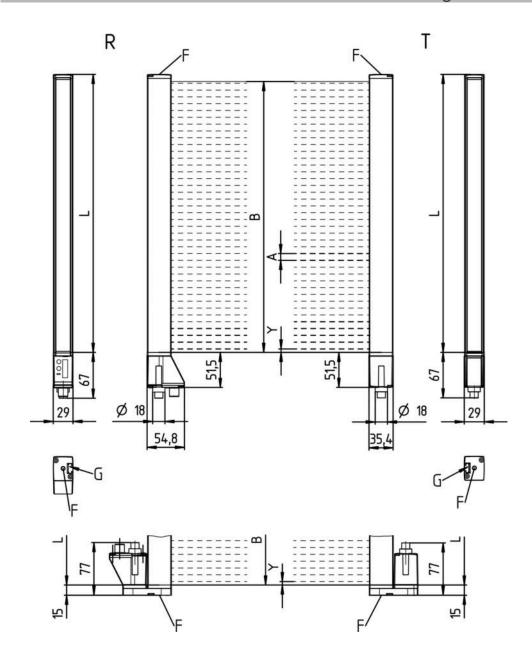


| Type of configuration | Software Teach-in | | | |
|--------------------------------|----------------------|---------------|--|--|
| | | | | |
| Operational controls | Membrane keyboard | | | |
| | | | | |
| Environmental data | | | | |
| Ambient temperature, operation | -30 60 °C | | | |
| Ambient temperature, storage | -40 70 °C | | | |
| | | | | |
| Certifications | | | | |
| Degree of protection | IP 65 | | | |
| Protection class | III | III | | |
| Certifications | c CSA US | | | |
| Standards applied | IEC 60947-5-2 | IEC 60947-5-2 | | |
| | | | | |
| Classification | | | | |
| Customs tariff number | 90314990 | 90314990 | | |
| eCl@ss 8.0 | 27270910 | 27270910 | | |
| eCl@ss 9.0 | 27270910 | 27270910 | | |
| ETIM 5.0 | EC002549 | EC002549 | | |
| ETIM 6.0 | EC002549 | | | |

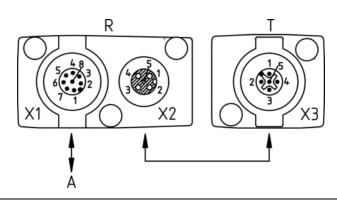
Dimensioned drawings

All dimensions in millimeters





- A Beam spacing 20 mm B Measurement field length 950 mm
- F M6 thread
- G Fastening groove L Profile length 968 mm
- T Transmitter
- R Receiver
- Y 5 mm



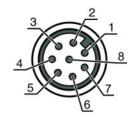


APWR / SW IN/OUT

Electrical connection

| Connection 1 | | |
|--------------------|---|--|
| Function | Configuration interface Signal IN Signal OUT Voltage supply | |
| Type of connection | Connector | |
| Thread size | M12 | |
| Туре | Male | |
| Material | Metal | |
| No. of pins | 8 -pin | |
| Encoding | A-coded | |

| Pin | Pin assignment |
|-----|----------------|
| 1 | V+ |
| 2 | 101 |
| 3 | GND |
| 4 | IO-Link |
| 5 | 102 |
| 6 | 103 |
| 7 | IO4 |
| 8 | GND |



| Connection 2 | | |
|--------------------|---------------------------|--|
| Function | Connection to transmitter | |
| Type of connection | Connector | |
| Thread size | M12 | |
| Туре | Female | |
| Material | Metal | |
| No. of pins | 5 -pin | |
| Encoding | A-coded | |

| Pin | Pin assignment |
|-----|----------------|
| 1 | FE/SHIELD |
| 2 | V+ |
| 3 | GND |
| 4 | RS 485 Tx+ |
| 5 | RS 485 Tx- |





Operation and display

LEDs

| LED | Display | Meaning |
|-----|--------------------------|--|
| 1 | Green, continuous light | Operational readiness |
| | Green, flashing | Teach / error |
| | | Measurement frequency display |
| 2 | Yellow, continuous light | Light path free, with function reserve |
| | Yellow, flashing | No function reserve |
| | Off | Object detected |

Suitable transmitters

| Part no. | Designation | Article | Description |
|----------|---------------------------|---------------------------|---|
| 50119428 | CML720i- T20-950.A-M12 | Light curtain transmitter | Operating range: 0.3 6 m Connection: Connector, M12, Axial, 5 -pin |

Part number code

Part designation: CML7XXi-YZZ-AAAA.BCCCDDD-EEEFFF

| CML | Operating principle: Measuring light curtain | | |
|------|--|--|--|
| 7XXi | Series: 720i: 720i series 730i: 730i series | | |
| Υ | Device type: T: transmitter R: receiver | | |
| ZZ | Beam spacing: 05: 5 mm 10: 10 mm 20: 20 mm 40: 40 mm | | |
| AAAA | Measurement field length [mm], dependent on beam spacing | | |
| В | Equipment: A: connector outlet, axial R: rear connector outlet | | |
| ccc | Interface: L: IO-Link /CN: CANopen /PB: PROFIBUS /PN: PROFINET /CV: Analog current and voltage output /D3: RS 485 Modbus | | |
| DDD | Special equipment: -PS: Power Setting | | |
| EEE | Electrical connection: M12: M12 connector | | |
| FFF | -EX: Explosion protection: | | |

| N | _ | 40 |
|----|---|----|
| 14 | v | " |

A list with all available device types can be found on the Leuze electronic website at www.leuze.com.



Notes

Observe intended use!

- This product is not a safety sensor and is not intended as personnel protection.
- · The product may only be put into operation by competent persons.
- · Only use the product in accordance with its intended use.

For UL applications:

- · For UL applications, use is only permitted in Class 2 circuits in accordance with the NEC (National Electric Code).
- These proximity switches shall be used with UL Listed Cable assemblies rated 30V, 0.5A min, in the field installation, or equivalent (categories: CYJV/CYJV7 or PVVA/PVVA7)

Accessories

Connection technology - Connection cables

| Part no. | Designation | Article | Description |
|----------|------------------------|------------------|--|
| 50135128 | KD S-M12-8A- P1-050 | Connection cable | Connection 1: Connector, M12, Axial, Female, A-coded, 8 -pin Connection 2: Open end Shielded: Yes Cable length: 5,000 mm Sheathing material: PUR |

Connection technology - Interconnection cables

| Part no. | Designation | Article | Description |
|----------|---------------------------------|-----------------------|---|
| 50129781 | KDS DN-M12-5A- M12-5A-P3-050 | Interconnection cable | Suitable for interface: IO-Link, DeviceNet, CANopen Connection 1: Connector, M12, Axial, Female, A-coded, 5 -pin Connection 2: Connector, M12, Axial, Male, A-coded, 5 -pin Shielded: Yes Cable length: 5,000 mm Sheathing material: PUR |

Mounting technology - Mounting brackets

| Part no. | Designation | Article | Description |
|--------------|----------------|---------------------|--|
| 50142900 | BT 700M.5-2SET | Mounting device set | Contains: 2x mounting brackets, 1 teach template, 4 M6 x 10 screws Design of mounting device: Bracket mounting Fastening, at system: Through-hole mounting, T slotted hole Mounting bracket, at device: Screw type, Sliding block Type of mounting device: Rigid Material: Steel |

Leuze electronic GmbH + Co. KG, In der Braike 1, 73277 Owen Phone: +49 7021 573-0, Fax: +49 7021 573-199



Mounting technology - Swivel mounts

| | Part no. | Designation | Article | Description |
|-----|----------|-------------|---------|---|
| EE. | 429046 | BT-2R1 | set | Contains: 2x BT-R swivel mount, 1 cylinder for mounting on the light curtain Fastening, at system: Through-hole mounting Mounting bracket, at device: Clampable Type of mounting device: Turning, 360° Material: Metal, Plastic |

| Part no. | Designation | Article | Description |
|----------|---------------------------------|---------|--|
| 50121098 | SET MD12-US2-IL1.1 + Zub. | | Interface: USB Connections: 2 Piece(s) Degree of protection: IP 20 |

Services

| Part no. | Designation | Article | Description |
|----------|-------------|------------------|---|
| S981001 | CS10-S-110 | Start-up support | Details: Performed at location of customer's choosing, duration: max. 10 hours. Conditions: Devices and connection cables are already mounted, price not including travel costs and, if applicable, accommodation expenses. Restrictions: No mechanical (mounting) and electrical (wiring) work performed, no changes (attachments, wiring, programming) to third-party components in the nearby environment. |
| S981005 | CS10-T-110 | Product training | Details: Location and content to be agreed upon, duration: max. 10 hours. Conditions: Price not including travel costs and, if applicable, accommodation expenses. Restrictions: Travel costs and accommodation expenses charged separately and according to expenditure. |

Note

A list with all available accessories can be found on the Leuze electronic website in the Download tab of the article detailed page.