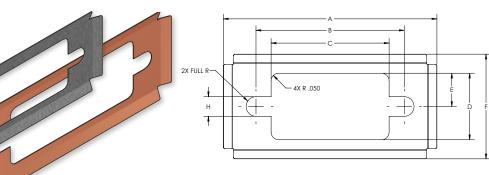
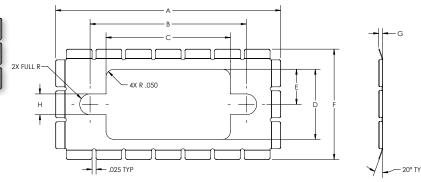
00418





# **Metal Shielding Gaskets (Solid)**



# **Metal Shielding Gaskets (Slotted)**

Part Number D-Sub Miniature - Solid and Slotted																		
SLOTTED	SOLID	TYPE	,	4	ı	В	(		ı	)		E		F	0	•	ŀ	+
09D-210-XX	09D-110-XX	9 Pin	1.41	35.81	0.98	24.89	0.78	19.81	0.44	11.18	0.22	5.59	0.69	17.53	0.025	0.63	0.13	3.30
09D-200-SS	09D-100-SS	9 Pin	1.41	35.81	0.98	24.89	0.78	19.81	0.44	11.18	0.22	5.59	0.69	17.53	0.025	0.63	0.13	3.30
15D-210-XX	15D-110-XX	15 Pin	1.74	44.20	1.31	33.27	1.11	28.19	0.44	11.18	0.22	5.59	0.69	17.53	0.025	0.63	0.13	3.30
15D-200-SS	15D-100-SS	15 Pin	1.74	44.20	1.31	33.27	1.11	28.19	0.44	11.18	0.22	5.59	0.69	17.53	0.025	0.63	0.13	3.30
25D-210-XX	25D-110-XX	25 Pin	2.28	57.91	1.85	46.99	1.65	41.91	0.44	11.18	0.22	5.59	0.69	17.53	0.025	0.63	0.13	3.30
25D-200-SS	25D-100-SS	25 Pin	2.28	57.91	1.85	46.99	1.65	41.91	0.44	11.18	0.22	5.59	0.69	17.53	0.025	0.63	0.13	3.30
37D-210-XX	37D-110-XX	37 Pin	2.93	74.42	2.50	63.50	2.29	58.17	0.44	11.18	0.22	5.59	0.69	17.53	0.025	0.63	0.13	3.30
37D-200-SS	37D-100-SS	37 Pin	2.93	74.42	2.50	63.50	2.29	58.17	0.44	11.18	0.22	5.59	0.69	17.53	0.025	0.63	0.13	3.30
50D-210-XX	50D-110-XX	50 Pin	2.84	72.14	2.41	61.21	2.11	53.59	0.55	13.97	0.28	7.11	0.80	20.32	0.025	0.63	0.24	6.10
50D-200-SS	50D-100-SS	50 Pin	2.84	72.14	2.41	61.21	2.11	53.59	0.55	13.97	0.28	7.11	0.80	20.32	0.025	0.63	0.24	6.10

XX - Denotes the availability of finish/plating options. See chart below. Example: 09D-110-BD SS - Denotes stainless steel. Black = inches Blue = mm

Standard Finish and Plating Options							
FINISH TYPE	SPECIFICATIONS	LEADER TECH FINISH CODE					
BRIGHT FINISH	As Heat Treated	BD (Standard)					
BRIGHT TIN	ASTM B-545	SN					
SATIN TIN/MATTE TIN	ASTM B-545	ST					
ELECTROLESS BRIGHT NICKEL ROHS	ASTM B 733	NI					



## Global EMI Shielding Technology Center

12420 Race Track Rd., Tampa, Florida 33626 866.TECH.EMI (866.832.4364) †813.855.6921 f 813.855.3291

STATEMENT OF LIEU OF WARRANTY: All technical information and data in this document is based on tests and is believed to be accurate and reliable. Nevertheless, since the products described herein are not provided to conform with mutually accepted specifications and the use thereof is unknown, the manufacturer and seller of the products on tog quarantee results, freedom from patent infringement, or suitability of the products for any application thereof. The manufacturer and seller of the products described in this document will provide all possible technical assistance and will replace any products proven defective. No statement or recommendations made by the manufacturer or seller not contained herein shall have any force of effect unless in conformity with an agreement signed by an officer of the seller and manufacturer. Product testing by the purchaser is recommended in order to confirm expected results.

## Material Characteristics

D-SUB MINIATURE very conformable to irregular surfaces.

- Eliminates any gap problem between connector and I/O surface plates
- High Cycle

#### **Typical Performance**

Shielding Effectiveness 80 - 115dB

Frequency Range 20Mhz - 10GHz

Construction

- BeCu or Stainless Steel
- · Solid or slotted

Recommended Compression 30-50% of gasket height



metal shielding gasket

A passion in all we do

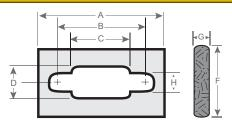
ISO 9001: 2008



00417







## **Fabric Connector Gaskets**

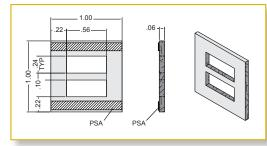
D-Sub Miniature																	
PART NUMBER	TYPE	1	4	ı	В	(	0	ı	)	ı	E	ı	F	(	3	ŀ	Н
SG140009DS	9 Pin	1.40	35.56	0.98	24.89	0.78	19.81	0.44	11.18	0.22	5.59	0.7	17.78	0.1	2.54	0.15	3.81
SG175015DS	15 Pin	1.75	44.45	1.31	33.27	1.11	28.19	0.44	11.18	0.22	5.59	0.7	17.78	0.1	2.54	0.15	3.81
SG228025DS	25 Pin	2.28	57.91	1.85	46.99	1.65	41.91	0.44	11.18	0.22	5.59	0.7	17.78	0.1	2.54	0.15	3.81
SG293037DS	37 Pin	2.93	74.42	2.50	63.54	2.29	58.17	0.44	11.18	0.22	5.59	0.7	17.78	0.1	2.54	0.15	3.81
SG284050DS	50 Pin	2.84	72.14	2.41	61.21	2.20	55.88	0.55	13.97	0.28	7.11	0.8	20.32	0.1	2.54	0.15	3.81

Black = inches Blue = mm

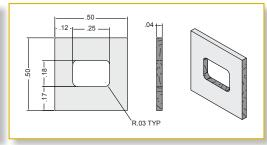
## I/O Back Panel Profiles

Leader Tech offers a variety of standard I/O gaskets in a variety of configurations for computer and instrumentation applications. These profiles are made from .040" or .060" thick Leader Tech FSG material and can be made to custom shapes, sizes and thicknesses as well. PSA is standard on many profiles and available on all designs upon request. Leader Tech FSG I/O gaskets are all UL94-V0 rated and RoHS compliant.

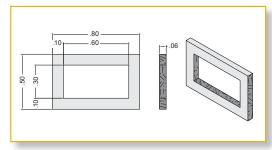
#### SG100001I



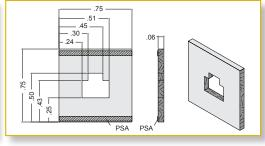
#### SG100003I



#### SG100004I



#### SG100005I



## LEADER TECH ((())

### Global EMI Shielding Technology Center

12420 Race Track Rd., Tampa, Florida 33626 866.TECH.EMI (866.832.4364) †813.855.6921 f813.855.3291

STATEMENT OF LIEU OF WARRANTY: All technical information and data in this document is based on tests and is believed to be accurate and reliable. Nevertheless, since the products described herein are not provided to conform with mutually accepted specifications and the use thereof is unknown, the manufacturer and seller of the products on ot guarantee results, freedom from patent infringement, or suitability of the products for any application thereof. The manufacturer and seller of the products described in this document will provide all possible technical assistance and will replace any products proven defective. No statement or recommendations made by the manufacturer or seller not contained herein shall have any force of effect unless in conformity with an agreement signed by an officer of the seller and manufacturer. Product testing by the purchaser is recommended in order to confirm expected results.

## Material Characteristics

D-SUB MINIATURE very conformable to irregular surfaces.

- Eliminates any gap problem between connector and I/O surface plates. Compresses from .100" to .025" (2.5 to 0.6mm)
- Outside conductive surface is metalized CuNi fabric
- 9, 15, 25, 37 and 50 pin connector gaskets available in stock
- Available with adhesive tape, Please consult factory for ordering information
- Consult factory for custom profiles, thicknesses and sizes available

#### **Typical Performance**

Shielding Effectiveness 80 - 115dB

Frequency Range 20Mhz - 10GHz

Dura-Layer Construction Polyurethane foam core with high-performance conductive copper nickel ripstop fabric

Recommended Compression 30-50% of gasket height

#### **Typical Cross Section Tolerances**

±.010 in.	(0.25 mm) for all dimensions up to	0.04 in.	(1.02 mm)				
±.020 in.	(0.50 mm) for all dimensions above	0.04 in.	(1.02 mm)				
Detailed part drawings are available upon request.							

#### Typical Length Tolerances

0.20 to 6.00 in.	(5 - 152 mm)	±.03 in.	(0.76 mm)
6.01 to 18.00 in.	(153 - 457 mm)	$\pm.06$ in.	(1.52 mm)
18.01 to 48.00 in.	(458 - 1219 mm)	±.08 in.	(2.03 mm)



Fabric connector gasket

A passion in all we do
www.LeaderTechloc.com

ISO 9001: 2008

