NPN General Purpose Amplifier



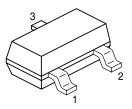


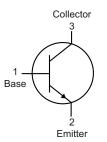
Features:

- For general AF applications
- High current gain
- · Low collector-emitter saturation voltage
- Complementary types: BCW67,BCW68(PNP)

Applications:

- · General purpose medium power amplifier
- · Switching application





Pin Configuration:

- 1. Base
- 2. Emitter
- 3. Collector

Maximum Ratings

Parameter	Symbol	Value	Unit	
Collector - Base Voltage	V _{CBO}	45		
Collector - Emitter Voltage	V _{CEO}	75	V	
Emitter - Base Voltage	$V_{ m ebo}$	5		
DC Collector Current	I _C	-1	А	
Collector Current Continuous	I _C	800	mA	
Collector Dissipation	P _C	330	mW	
Junction and Storage Temperature	T_{j},T_{stg}	-65 to +150	°C	

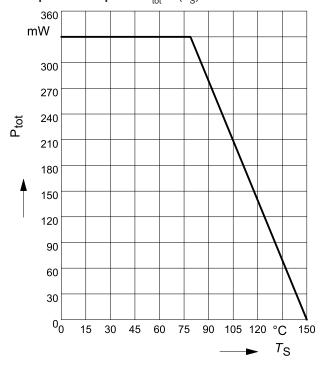
NPN General Purpose Amplifier



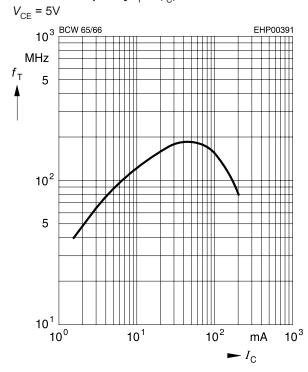
Electrical Characteristics ($T_a = 25$ °C unless otherwise noted)

Parameter	Symbol	Test Conditions	Min.	Тур.	Max.	Unit
Collector - Base Breakdown Voltage	V _{(BR)CBO}	Ι _C =10μΑ, Ι _E =0	75			
Collector - Emitter Breakdown Voltage	V _{(BR)CEO}	I _C =10mA, I _B =0	45			V
Emitter - Base Breakdown Voltage	V _{(BR)EBO}	I _E =10μΑ, I _C =0	5			
Collector Cut-Off Current	I _{CBO}	V _{CB} =45V, I _E =0			20	nA
Emitter Cut-Off Current	I _{EBO}	V_{EB} =4V, I_{C} =0			20	П
DC Current Gain	h _{FE}	V _{CE} =10V, I _C =100μA	50 80			
		V _{CE} =1V, I _C =10mA	120 180			
		V _{CE} =1V, I _C =100mA	160 250		400 630	
Collector - Emitter Saturation Voltage	V _{CE(sat)}	I _C =-100mA, I _B =10mA I _C =-500mA, I _B =50mA			0.3 0.7	V
Base Emitter Saturation Voltage	V _{BE(sat)}	I _C =100mA, I _B =10mA I _C =500mA, I _B =50mA			1.25 2	V
Transition Frequency	f _⊤	V _{CE} =5V, I _C =50mA f=20MHz		170		MHz

Total power dissipation $P_{\text{tot}} = f(T_{\text{S}})$



Transition frequency $f_{\rm T}$ = $f(I_{\rm C})$



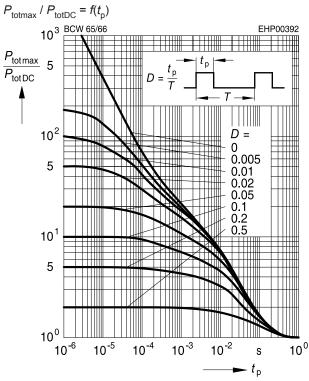
Newark.com/multicomp-pro Farnell.com/multicomp-pro Element14.com/multicomp-pro



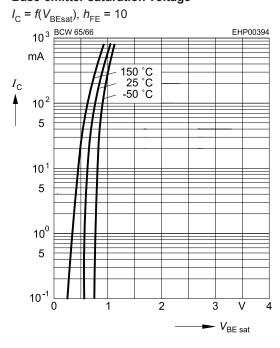
NPN General Purpose Amplifier Multicomp PRO



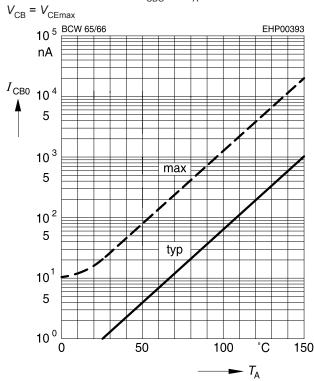
Permissible pulse load



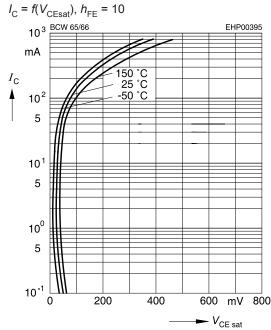
Base-emitter saturation voltage



Collector cutoff current $I_{CBO} = f(T_A)$



Collector-emitter saturation voltage



Newark.com/multicomp-pro Farnell.com/multicomp-pro Element14.com/multicomp-pro

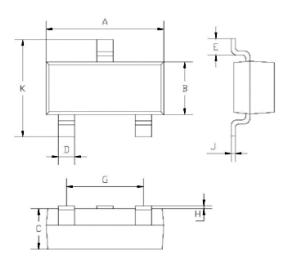


NPN General Purpose Amplifier



Package Outline

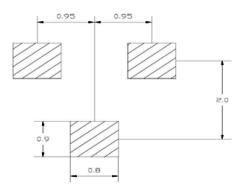
Plastic Surface Mounted Package



Dimensions	Min.	Max.	
А	2.85	2.95	
В	1.25	1.35	
С	1 Typical		
D	0.4 Typical		
E	0.35	0.48	
G	1.85	1.95	
Н	0.02	0.1	
J	0.1 Typical		
K	2.35	2.45	

Dimensions: Millimetres

Soldering Footprint



Dimensions: Millimetres

Part Number Table

Description	Part Number
Transistor, NPN, 0.8A, 45V, SOT-23	BCW66G
	BCW66H

Important Notice: This data sheet and its contents (the "Information") belong to the members of the AVNET group of companies (the "Group") or are licensed to it. No licence is granted for the use of it other than for information purposes in connection with the products to which it relates. No licence of any intellectual property rights is granted. The Information is subject to change without notice and replaces all data sheets previously supplied. The Information supplied is believed to be accurate but the Group assumes no responsibility for its accuracy or completeness, any error in or omission from it or for any use made of it. Users of this data sheet should check for themselves the Information and the suitability of the products for their purpose and not make any assumptions based on information included or omitted. Liability for loss or damage resulting from any reliance on the Information or use of it (including liability resulting from negligence or where the Group was aware of the possibility of such loss or damage arising) is excluded. This will not operate to limit or restrict the Group's liability for death or personal injury resulting from its negligence. Multicomp Pro is the registered trademark of Premier Farnell Limited 2019.

Newark.com/multicomp-pro Farnell.com/multicomp-pro Element14.com/multicomp-pro

