
Resistors

Low Resistance Metal Alloy Resistor

LRMA Series

- Resistance range $0.5m\Omega$ to $300m\Omega$
- High temperature operation to 170°C
- Low thermal EMF version
- High power version
- Current sensing for power electronics
- RoHS compliant & halogen free
- AEC-Q200 qualified



Electronics



Electrical Data

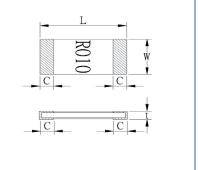
Licotrical Data									
LRMA Version			T (Standard)	P (Power)					
	Size	2010	2512		2512				
Power rating @70°C	W	1.5	≤R01: 2, >l	R01: 1	≤R10: 3, >R10: 2				
Overload rating (5s)	W	7.5	≤R01: 10, >	R01: 5	≤R10: 15, >R10: 10				
Resistance range	mΩ	5 to 100	1 to 10	0	0.5 to 300				
Standard values ¹	mΩ	5, 6, 10, 15, 20, 50, 100	1, 1.5, 2, 3, 3.5, 4, 5, 6 15, 18, 20, 25, 30, 33		0.5, 0.75, 1, 1.1, 1.5, 2, 3, 4, 5, 6, 7, 8, 9, 10, 11, 12, 15, 18, 20, 22,25, 27, 30, 33, 39, 40, 45, 47, 50, 57, 60, 68, 70, 75, 80, 85, 90, 100, 120, 130, 140, 150, 180, 200, 220, 240, 250, 270, 280, 300				
Resistance tolerance ¹	%			1, 5					
TCR (25 to 125°C)	ppm/°C	≥R01: ±75	>R001 & <r01: td="" ±100,<=""><td>≤R001: ±275</td><td>±50</td></r01:>	≤R001: ±275	±50				
Ambient temperature	°C			-55 to 170					
Insulation resistance	МΩ			>100					
Element alloy			Cu-Ni		Cu-Ni / Mn-Cu				

LRMA V	ersion		M (Low therm	N (Inverse)			
	Size	0805	1206	2512	0612	0815	1225
Power rating @70°C	W	0.5	1	≤R01: 2, >R01: 1	1 ²		3
Overload rating (5s)	W	2.5	5	≤R01: 10, >R01: 5	5		15
Resistance range	mΩ	5 to 25	1 to 50	0.5 to 60	1 to 3	3 to 30	2 to 40
Standard values 1	mΩ	5, 6, 8,9, 10, 20, 25	1, 1.2, 2, 3, 4, 5, 6, 7, 8, 9, 10, 12, 14, 15, 18, 20, 22, 25, 30, 39, 40, 50	0.5, 0.75, 1, 1.5, 2, 3.5, 5, 10, 20, 25, 30, 40, 50, 60	1, 3	3, 4, 5, 10, 15, 20, 25, 30	2,3,4,5,10,15, 20,25,30,40
Resistance tolerance ¹	%						
TCR (25 to 125°C)	ppm/°C	±100 ±50					
Ambient temperature				-55 to 170°C			
Insulation resistance	МΩ	>100					
Element alloy		Mn-Cu Mn-Cu / Cu-Ni					

Notes: 1. Non-standard values and tighter tolerances may be available for high volume requirements. 2. Requires 300mm² copper pad & trace area

Physical Data (All dimensions in mm and nominal weight in mg)

•		3 3,					
Size	L	W	С	t	Wt		
0805	2.0 ±0.1	1.25 ±0.1	0.4 ±0.2	0.6 ±0.2	5.5		
1206 <r002< th=""><th>3.2 ±0.2</th><th>1.6 ±0.2</th><th>1.1 ±0.3</th><th>0.75 ±0.2</th><th>18.3</th></r002<>	3.2 ±0.2	1.6 ±0.2	1.1 ±0.3	0.75 ±0.2	18.3		
1206 ≥R002	3.2 10.2	1.0 ±0.2	0.5 ±0.3	0.6 ±0.2	10.0		
0612	1.7±0.2	3.2±0.2	0.4±0.2	0.6 ±0.2	12.9		
0815	2.1 ±0.25	3.75 ±0.3	0.5 ±0.2	0.7 ±0.2	14.1		
2010	5.0 ±0.2	2.5 ±0.2	0.6 ±0.3	0.6 ±0.2	35.6		
2512 <r001< th=""><th></th><th></th><th>2.6 ±0.2</th><th></th><th rowspan="2">57 to 63</th></r001<>			2.6 ±0.2		57 to 63		
2512 ≥R001 & ≤R003 ¹	6.4 ±0.2	3.2 ±0.2	2.0 ±0.2	0.65 ±0.25			
2512 >R003 ¹			0.9 ±0.2				
1225	3.2 ±0.3	6.4 ±0.3	0.5 ±0.2	0.9 ±0.2	70		



Note 1 - For P version this threshold is R004

General Note

TT Electronics reserves the right to make changes in product specification without notice or liability. All information is subject to TT Electronics' own data and is considered accurate at time of going to print.

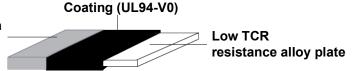
BI Technologies IRC Welwyn

LRMA Series



Construction

Copper electrode with nickel then tin plating



Marking

The components are marked with ohmic value, e.g. "R002" = $2m\Omega$, "R010" = $10~m\Omega$. Due to space restrictions, for LRMAM1206-R001, "01" = $1m\Omega$ is used, and for LRMAM0805, "002" = $2m\Omega$, "010" = $10~m\Omega$ are used.

Solvent Resistance

The component is resistant to all normal industrial cleaning solvents suitable for printed circuits.

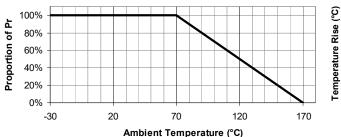
Performance Data

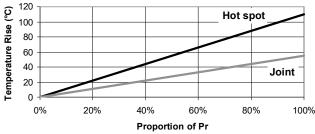
		Maximum (%)	Typical (%)	
Load at rated power (cyclic load, 1000 hours at 70°C)	±∆R	0805: 1.5 Others 1	0.3	
Short term overload (5 x rated power for 5s)		0.5	0.15	
Humidity (1000 hours, 85°C, 85%RH)	±∆R	0805: 1 Others 0.5	0.15	
Temperature cycle (-40 to +125°C, 1000 cycles, 15 minute dwell)	±∆R	0805: 1 Others 0.5	0.15	
Resistance to solder heat (260°C ±5°C for 20s ±1s)		0.5	0.3	
Solderability (245°C ±5°C for 2s ±0.5s)		>95% coverage		
Dry heat (1000 hours at 170°C)	±∆R	0805: 1.5 Others 0.5	0.3	
Low temperature storage (1000 hours at -55°C)	±∆R	0.5	0.15	
Substrate bending (board 1.6mm, fulcrum spacing 90mm, deflection 2mm)		0805: 1 Others 0.5	0.3	
Insulation resistance (1 minute @ 100Vdc)		>100M		

Thermal Performance & Mounting

Temperature Derating

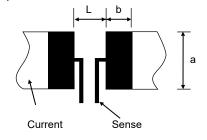






Reference Pad Dimensions (mm)

		•	•
Size	а	b	L
0612	3.8	0.7	0.7
0805	1.4	1.15	1.2
1206 < R002	1.8	2.3	1.0
1206 ≥R002	1.8	1.7	1.6
0815	7.9	1.5	0.9
2010	3.4	1.5	3.5
2512 ≤R003 ¹	4.0	3.1	1.3
2512 >R0031	4.0	2.1	4.1
1225	7.0	1.0	2.3



The temperature rise shown is highly dependent on mounting conditions. Reference conditions assume 20µ copper with thermal vias to multiple layers.

The self-heating in the current tracks should be kept negligible, or allowed for by temperature derating.

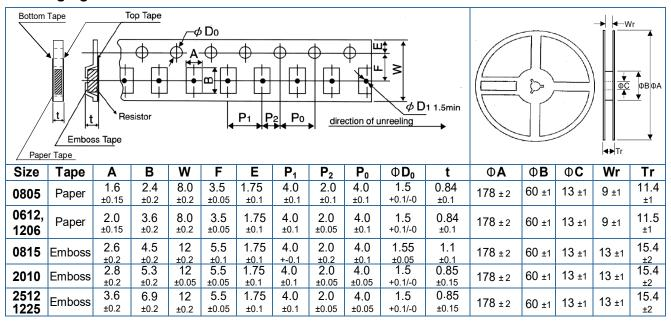
Note 1 - For P version this threshold is R004

Standard 4-terminal probe pitches for measuring unmounted parts are $2.8 \times 1.7 \text{mm}$ (0612), $0.4 \times 1.83 \text{mm}$ (0805), $0.4 \times 2.8 \text{mm}$ (1206), $1.2 \times 4.5 \text{mm}$ (2010), $1.5 \times 5.8 \text{mm}$ (2512), and $5.4 \times 3.4 \text{mm}$ (1225). All probe location tolerances $\pm 0.02 \text{mm}$.

LRMA Series



Packaging



Storage

Conditions: 5°C to 35°C and 40% to 75%RH

Shelf life: 2 years from manufacture

Processing

LRMA series resistors are suitable for both wave and IR reflow soldering. The recommended reflow profile for Pb-free SAC305 alloy (Sn 96.5%, Ag 3%, Cu 0.5%) soldering is as follows:

Pre-heat: 60s to 120s at 150°C to 180°C

Soldering: 20s to 40s at ≥230°C **Peak:** 5s at 250°C to 255°C

Ordering Procedure

Example: LRMAM2512-R01FT4 (LRMA2512, low thermal EMF, 10 milliohms ±1%, Pb-free)



1	2		3	4	5	6		
Type	Type Version		Size	Value	Tolerance	Packing		
LRMA	T Standard		0612	3 to 6	F = ±1%	Tape & reel		
	Р	Power	0805	characters	$J = \pm 5\%$	T5	0612, 0805, 1206	5000/reel
	M	Low thermal EMF	1206	R = ohms		T4	0815, 2010, 2512, 1225	4000/reel
	Ν	Inverse	0815					
,			2010					
			2512					
		1225						

Note 1: For values which require all 6 characters, e.g. R00075, the hyphen is omitted.