



3/4" Rectangular (19 mm) Multi-Turn Cermet Trimmer

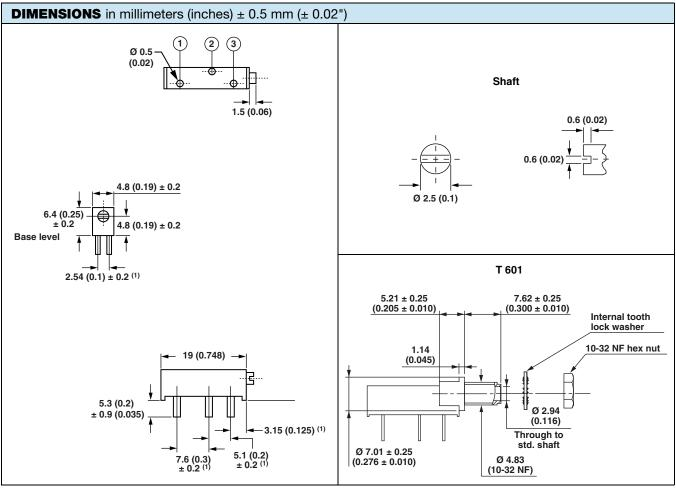


FEATURES

- 0.75 W at 70 °C
- Wide ohmic value range (10 Ω to 5 M Ω)



- Panel mount available
- Multi-finger wiper for better C.R.V.
- Tests according to CECC 41000 or IEC 60393-1
- Compliant to RoHS Directive 2011/65/EU



Note

(1) To be measured at base level



Vishay Spectrol

ELECTRICAL SPECIFICATIONS					
Resistive element	Cermet				
Electrical travel	15 turns ± 1				
Resistance range	10 Ω to 5 M Ω				
Standard series E3	1 - 2 - 5				
Tolerance Standard	± 10 %				
Linear	0.75 W at + 70 °C				
Power rating	0.75 0.50 0.25 0.25 0.20 40 60 70 80 100 125 140 AMBIENT TEMPERATURE IN °C				
Circuit diagram	$ \begin{array}{c} \overset{\circ}{\circ} \longrightarrow & & \overset{\circ}{\circ} \\ (1) & \overset{\bullet}{\circ} \longrightarrow & cw \\ (2) & & & & & \\ \end{array} $				
Temperature coefficient	See Standard Resistance Element table				
Limiting element voltage (linear law)	400 V				
Contact resistance variation	1 % Rn or 1 Ω max.				
End resistance (typical)	1 % or 2 Ω				
Dielectric strength (RMS)	1000 V				
Insulation resistance (500 V _{DC})	10^3 M Ω min.				

MECHANICAL SPECIFICATIONS					
Mechanical travel	18 turns ± 5				
Operating torque (max. Ncm)	3.5				
End stop torque	Clutch action				
Net weight (max. g)	1.2				
Wiper (actual travel)	Positioned at approx. 50 %				
Terminals	Pure Sn (code e3)				

ENVIRONMENTAL SPECIFICATIONS				
Temperature range	- 55 °C to + 125 °C			
Climatic category	55/125/4			
Sealing	Fully sealed - IP67			



Vishay Spectrol

PERFORMANCES							
TESTS	CONDITIONS	TYPICAL VALUES AND DRIFTS					
		$\Delta R_{T}/R_{T}$ (%)	$\Delta V_{1-2}/V_{1-3}$ (%)	OTHER			
Load life	1000 h at rated power 90'/30' - ambient temp. 70 °C	± 4 %	-	-			
Humidity	4 days	± 3 %	-	Dielectric strength: 1000 V_{RMS} Insulation resistance: > 20 $M\Omega$			
Rapid temperature change	5 cycles - 55 °C to + 125 °C	± 0.5 %	± 2 %	-			
Shock	50 g at 11 ms 3 successive shocks in 3 directions	± 2 %	± 2 %	-			
Vibration	10 Hz to 55 Hz 0.75 mm or 10 g during 6 h	± 2 %	± 2 %	-			
Rotational life	200 cycles	± (3 % + 1 Ω)	-	Contact res. variation: < 1 % Rn			

STANDARD RESISTANCE ELEMENT DATA					
STANDARD		TYPICAL			
RESISTANCE VALUES	MAX. POWER AT 70 °C	MAX. WORKING VOLTAGE	MAX. WIPER CUR.	TCR - 55 °C + 125 °C	
Ω	W	V	mA	ppm/°C	
10 20 50 100 200 500 1K 2K 5K 10K 20K	0.75 0.75 0.75 0.75 0.75 0.75 0.75 0.75	2.74 3.87 6.12 8.66 12.2 19.4 27.4 38.7 61.2 86.6 122	274 194 122 87 61 39 27 19 12 8.7 6.1 3.9	± 100	
100K	0.75	274	2.7		
200K	0.75	387	1.9		
500K	0.32	400	0.80		
1M	0.16	400	0.40		
2M	0.08	400	0.20		
4M	0.03	400	0.08		

PACKAGING

• In box of 200 pieces code B40 (BO200)

On request:

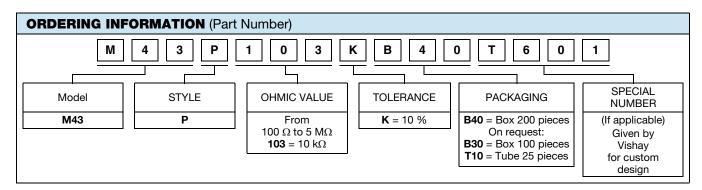
- In box of 100 pieces code B30 (BO100)
- In tube of 25 pieces code T10 (TU25)

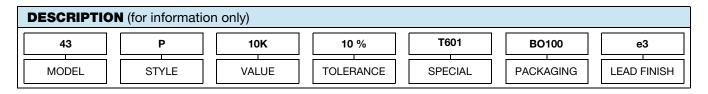
MARKING

- Vishay trademark
- Vishay part number or model, ohmic value code and tolerance code
- Manufacturing date
- Marking of terminals 1 and/or 3



Vishay Spectrol







Legal Disclaimer Notice

Vishay

Disclaimer

ALL PRODUCT, PRODUCT SPECIFICATIONS AND DATA ARE SUBJECT TO CHANGE WITHOUT NOTICE TO IMPROVE RELIABILITY, FUNCTION OR DESIGN OR OTHERWISE.

Vishay Intertechnology, Inc., its affiliates, agents, and employees, and all persons acting on its or their behalf (collectively, "Vishay"), disclaim any and all liability for any errors, inaccuracies or incompleteness contained in any datasheet or in any other disclosure relating to any product.

Vishay makes no warranty, representation or guarantee regarding the suitability of the products for any particular purpose or the continuing production of any product. To the maximum extent permitted by applicable law, Vishay disclaims (i) any and all liability arising out of the application or use of any product, (ii) any and all liability, including without limitation special, consequential or incidental damages, and (iii) any and all implied warranties, including warranties of fitness for particular purpose, non-infringement and merchantability.

Statements regarding the suitability of products for certain types of applications are based on Vishay's knowledge of typical requirements that are often placed on Vishay products in generic applications. Such statements are not binding statements about the suitability of products for a particular application. It is the customer's responsibility to validate that a particular product with the properties described in the product specification is suitable for use in a particular application. Parameters provided in datasheets and/or specifications may vary in different applications and performance may vary over time. All operating parameters, including typical parameters, must be validated for each customer application by the customer's technical experts. Product specifications do not expand or otherwise modify Vishay's terms and conditions of purchase, including but not limited to the warranty expressed therein.

Except as expressly indicated in writing, Vishay products are not designed for use in medical, life-saving, or life-sustaining applications or for any other application in which the failure of the Vishay product could result in personal injury or death. Customers using or selling Vishay products not expressly indicated for use in such applications do so at their own risk and agree to fully indemnify and hold Vishay and its distributors harmless from and against any and all claims, liabilities, expenses and damages arising or resulting in connection with such use or sale, including attorneys fees, even if such claim alleges that Vishay or its distributor was negligent regarding the design or manufacture of the part. Please contact authorized Vishay personnel to obtain written terms and conditions regarding products designed for such applications.

No license, express or implied, by estoppel or otherwise, to any intellectual property rights is granted by this document or by any conduct of Vishay. Product names and markings noted herein may be trademarks of their respective owners.

Material Category Policy

Vishay Intertechnology, Inc. hereby certifies that all its products that are identified as RoHS-Compliant fulfill the definitions and restrictions defined under Directive 2011/65/EU of The European Parliament and of the Council of June 8, 2011 on the restriction of the use of certain hazardous substances in electrical and electronic equipment (EEE) - recast, unless otherwise specified as non-compliant.

Please note that some Vishay documentation may still make reference to RoHS Directive 2002/95/EC. We confirm that all the products identified as being compliant to Directive 2002/95/EC conform to Directive 2011/65/EU.