SIEMENS

Data sheet 3RH2911-1HA11



AUX.SWITCH BLOCK,FRONT,1NO+1NC, CURR.PATH: 1NC, 1NO, F. CONT. RELAYS A. MOTOR CONT., 3RT2 SCREW TERMINAL .1 / .2, .3 /.4

General technical data:		
product brand name		SIRIUS
Suitability for use		Contactor relay and power contactor
Protection class IP on the front		IP20
Ambient temperature		
 during storage 	°C	-55 + 80
during operation	°C	-25 +60
Mechanical service life (switching cycles) typical		10 000 000
Electrical endurance (switching cycles) at AC-15 at 230 V typical		200 000
Contact reliability		one incorrect switching operation of 100 million switching operations (17 V, 1 mA)
Contact reliability of the auxiliary contacts		1 faulty switching per 100 million (17 V, 1 mA)
Insulation voltage with degree of pollution 3 Rated value	V	690
Surge voltage resistance Rated value	kV	6

Auxiliary circuit:		
Number of NC contacts for auxiliary contacts		
• instantaneous contact		1
 lagging switching 		0
Number of NO contacts for auxiliary contacts		
• instantaneous contact		1
leading contact		0
Operating current of the auxiliary contacts at AC-12		
● at 24 V	Α	10

● at 230 V	Α	10
• maximum	Α	10
Operating current		
 of the auxiliary contacts 		
— at AC-14		
— at 125 V	Α	6
— at 250 V	Α	6
— at AC-15		
— at 24 V	Α	6
— at 230 V	Α	6
— at 400 V	Α	3
• at AC-15 at 690 V Rated value	Α	1
Operating current		
with 2 current paths in series at DC-12		
— at 24 V Rated value	Α	10
— at 60 V Rated value	Α	10
— at 110 V Rated value	Α	4
— at 220 V Rated value	Α	2
— at 440 V Rated value	Α	1.3
— at 600 V Rated value	Α	0.65
 with 3 current paths in series at DC-12 		
— at 24 V Rated value	Α	10
— at 60 V Rated value	Α	10
— at 110 V Rated value	Α	10
— at 220 V Rated value	Α	3.6
— at 440 V Rated value	Α	2.5
— at 600 V Rated value	Α	1.8
Operating current		
 of the auxiliary contacts at DC-13 		
— at 24 V	Α	6
— at 60 V	Α	2
— at 110 V	Α	1
— at 220 V	Α	0.3
• with 2 current paths in series at DC-13		
— at 24 V Rated value	Α	10
— at 60 V Rated value	Α	3.5
— at 110 V Rated value	Α	1.3
— at 220 V Rated value	Α	0.9
— at 440 V Rated value	Α	0.2
— at 600 V Rated value	Α	0.1
• with 3 current paths in series at DC-13		

— at 24 V Rated value	Α	10
— at 60 V Rated value	Α	4.7
— at 110 V Rated value	Α	3
— at 220 V Rated value	Α	1.2
— at 440 V Rated value	Α	0.5
— at 600 V Rated value	Α	0.26

Installation/ mounting/ dimensions:		
Mounting type		snap-on mounting
Width	mm	36
Height	mm	37.5
Depth	mm	43.7

Connections/ Terminals:	
Type of electrical connection for auxiliary and control	screw-type terminals
current circuit	
Type of connectable conductor cross-section	
for auxiliary contacts	
— finely stranded	
 — with core end processing 	2x (0.5 1.5 mm²), 2x (0.75 2.5 mm²)
 for AWG conductors for auxiliary contacts 	2x (20 16), 2x (18 14)

Safety related data:	
Product function Mirror contact acc. to IEC 60947-4-1	Yes
• Note	with 3RT2
Product function positively driven operation acc. to IEC 60947-5-1	Yes
● Note	with 3RH2

Certificates/ approvals:

General Product Approval

Declaration of Conformity

Test Certificates











Type Test
Certificates/Test
Report

Test Certificates **Shipping Approval**

Special Test Certificate











GL

Shipping Approval

other







Environmental Confirmations



Further information

Information- and Downloadcenter (Catalogs, Brochures,...)

http://www.siemens.com/industrial-controls/catalogs

Industry Mall (Online ordering system)

http://www.siemens.com/industrymall

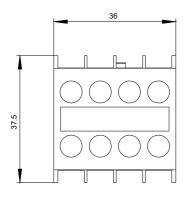
Cax online generator

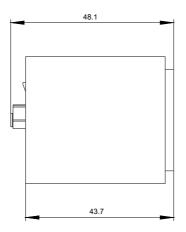
http://support.automation.siemens.com/WW/CAXorder/default.aspx?lang=en&mlfb=3RH29111HA11

Service&Support (Manuals, Certificates, Characteristics, FAQs,...)

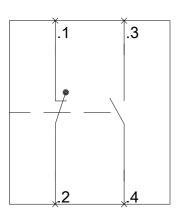
http://support.automation.siemens.com/WW/view/en/3RH29111HA11/all

Image database (product images, 2D dimension drawings, 3D models, device circuit diagrams, EPLAN macros, ...) http://www.automation.siemens.com/bilddb/index.aspx?attlD9=3RH29111HA11&lang=en





3RT2



3RH2

