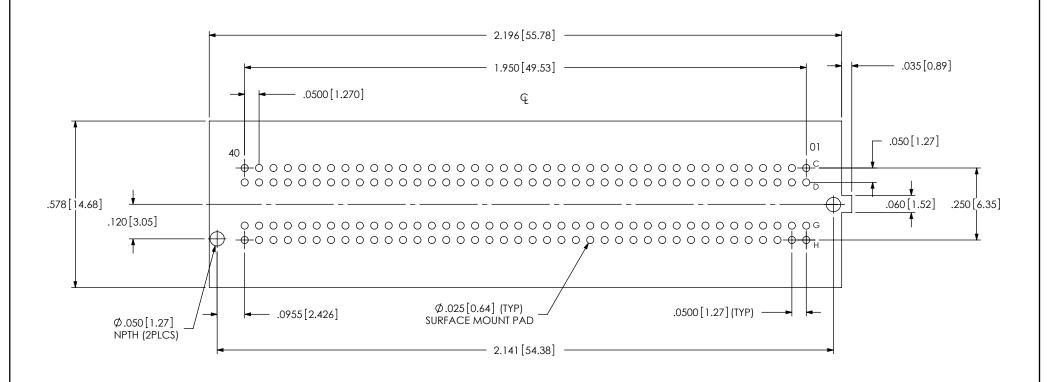
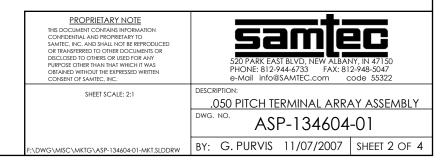


RECOMMENDED PCB LAYOUT FOR ASP-134604-01

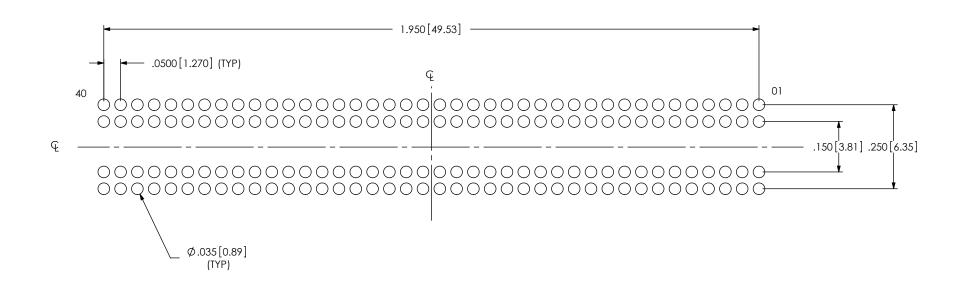


ALL DIMENSIONS ARE SYMMETRIC ABOUT THE CENTERLINE.



REVISION S

NOTES: STENCIL TO BE .0060 [.152] THICK.



ALL DIMENSIONS ARE SYMMETRIC ABOUT THE CENTERLINE.

PROPRIETARY NOTE

THIS DOCUMENT CONTAINS INFORMATION CONFIDENTIAL AND PROPRIETARY TO SAMITE, INC. AND SHALL NOT BE REPRODUCED OR TRANSFERRED TO OTHER DOCUMENTS OR DISCLOSED TO OTHERS OR USED FOR ANY PURPOSE OTHER THAN THAT WHICH IT WAS OBTAINED WITHOUT THE EXPRESSED WRITTEN CONSENT OF SAMITE, INC.

SAM LEC 520 PARK EAST BLVD, NEW ALBANY, IN 47150

PHONE: 812-944-6733 FAX: 812-948-5047 e-Mail info@SAMTEC.com code 55322

SHEET SCALE: 1:2

.050 PITCH TERMINAL ARRAY ASSEMBLY

^{WG. NO.} Δ **CP_1**

ASP-134604-01

F:\DWG\MISC\MKTG\ASP-134604-01-MKT.SLDDRW

BY: G. PURVIS 11/07/2007 | SHEET 3 OF 4

