



the sensor people





Figure can vary

Part no.: 50119990 CML720i-R05-480.R/L-M12 Light curtain receiver





② IO-Link

Contents

- Technical data
- . Dimensioned drawings
- Electrical connection
- Operation and display
- Suitable transmitters
- · Part number code
- Notes
- Accessories



Technical data

Series 720 Operating principle Throughbeam principle Receiver Receiver Contains Accessories for the use of the BT-2R1 Application Object measurement Special design Special design Crossed-beam scanning Diagonal-beam scanning Diagonal-beam scanning Parallel-beam scanning Parallel-beam scanning Parallel-beam scanning Parallel-beam scanning Optical data Operating range Guaranteed operating range Operating range Imit Typical operating range Operating range Imit 0.1 4.5 m Measurement field length 480 mm Number of beams 96 Piece(s) Seam spacing 5 mm Measurement data Winimum object diameter 10 mm Pelectrical data Protective circuit Polarity reversal protection Short circuit protected Transient protection Residual ripple 0 15 % , From UB	Pagin data	
Departing principle Device type Device type Receiver Receiver Receiver Receiver Replication Receiver Replication Receiver Replication Receiver Receiver Receiver Replication Receiver R	Basic data	720
Device type Receiver Contains Accessories for the use of the BT-2R1 Accessories for the use of		
Contains Accessories for the use of the BT-2R1 Object measurement Special design Crossed-beam scanning Diagonal-beam scanning Diagonal-beam scanning Parallet-beam scanning Parallet-b		
Application Object measurement Special design Crossed-beam scanning Diagonal-beam scanning Parallel-beam scanning Diagonal-beam scanning Parallel-beam scanning Parallel-beam scanning Diagonal-beam scanning Parallel-beam scanning Diagonal-beam scanning Parallel-beam scanning Diagonal-beam scanning Parallel-beam sca		
Special design Crossed-beam scanning Parallel-beam scanning Parallel-beam scanning Diagonal-beam scanning Deparating range Operating range Operating range Operating range Operating range imit On 4.5 m Weasurement field length Weasurement field length Weasurement data Winimum object diameter Unm Defective circuit Polarity reversal protection Short circuit protected Transient protection Performance data Supply voltage Us Supply voltage Us Basidual ripple Open-circuit current Depen-circuit current Depen-circuit current Depen-circuit selectable Output current, max. Do max Do max Do C Switching voltage, outputs DC Switching voltage, inputs DC Switching voltage, inputs Diagnar Department Do max Do max Do max Do C Switching voltage, inputs DC Switching voltage, inputs Do max Do C Switching voltage, inputs DC Switching voltage, inputs DC Switching voltage, inputs DC Limptor Diagnar Do max		
Special design Crossed-keam scanning Deficial data Operating range Operating range Operating range Operating range Operating range imit Operating range Operati	Application	Object measurement
Diagonal-beam scanning Parallel-beam scanning Parallel paralle	Special design	
Parallel-beam scanning Optical data Deparating range Operating range Operating range imit Operating range limit Operating range imit O14.5 m Measurement field length Measurement field length Measurement data Minimum object diameter In mm Performance data Supply voltage UB Residual ripple Open-circuit current Open-circuit current In max Input resistance Input resistance A Polacy Inputs/outputs selectable Output ourrent, max Input resistance Input resistance Switching voltage, outputs DC Switching voltage, inputs DC Switching voltage, inputs Input our furbal Nor in minument Nor in minume	Special design	
Operating range Guaranteed operating range Operating range imit 0.1 3.5 m Operating range limit 0.1 4.5 m Measurement field length 480 mm Number of beams 96 Piece(s) Beam spacing 5 mm Measurement data Minimum object diameter 10 mm Electrical data Protective circuit Polarity reversal protection Short circuit protected Transient protection Performance data Supply voltage Ug 18 30 V , DC Residual ripple 0 15 % , From UB Open-circuit current 0 165 mA , The specified values refer to the entire package consisting of transmitter and receiver. Imput/soutputs selectable Output current, max. 100 mA Imput resistance 6,000 Ω Number of inputs/outputs selectable 4 Piece(s) Type Inputs/outputs selectable Voltage type, outputs DC Switching voltage, outputs Typ. Ug / 0 V Voltage type, inputs DC Switching voltage, inputs ing.: 2eV in the color i		
Operating range Guaranteed operating range Operating range imit 0.1 3.5 m Operating range limit 0.1 4.5 m Measurement field length 480 mm Number of beams 96 Piece(s) Beam spacing 5 mm Measurement data Minimum object diameter 10 mm Electrical data Protective circuit Polarity reversal protection Short circuit protected Transient protection Performance data Supply voltage Ug 18 30 V , DC Residual ripple 0 15 % , From UB Open-circuit current 0 165 mA , The specified values refer to the entire package consisting of transmitter and receiver. Imput/soutputs selectable Output current, max. 100 mA Imput resistance 6,000 Ω Number of inputs/outputs selectable 4 Piece(s) Type Inputs/outputs selectable Voltage type, outputs DC Switching voltage, outputs Typ. Ug / 0 V Voltage type, inputs DC Switching voltage, inputs ing.: 2eV in the color i	Optical data	
Deparating range		Guaranteed operating range
Operating range limit Typical operating range Operating range limit 0.1 4.5 m Measurement field length 480 mm Number of beams 96 Piece(s) Seam spacing 5 mm Measurement data Minimum object diameter Winimum object diameter 10 mm Electrical data Polarity reversal protection Performance data Polarity reversal protection Supply voltage UB 18 30 V , DC Residual ripple 0 15 % , From UB Open-circuit current 0 165 mA , The specified values refer to the entire package consisting of transmitter and receiver. Inputs/outputs selectable Output current, max. Input resistance 6,000 Ω Number of inputs/outputs selectable 4 Piece(s) Type Inputs/outputs selectable Voltage type, outputs DC Switching voltage, outputs Typ. Ug / 0 V Voltage type, inputs DC Switching voltage, inputs Input/output 1 Activation/disable delay 0 1 ms **Timing Readiness delay		
Operating range limit O.1 4.5 m Measurement field length 480 mm 96 Piece(s) 3eam spacing 5 mm Measurement data Minimum object diameter 10 mm Performance data Supply voltage UB Residual ripple Open-circuit current Open-circuit current Inputs/outputs selectable Output current, max. Input resistance Input resistance Switching voltage, outputs Voltage type, outputs DC Switching voltage, inputs DC Switching voltage, inputs DC Switching voltage, inputs Input our each Switching voltage, inputs DC Switching voltage, inputs Input our each Input output at each output selectable Output current, max. OC Switching voltage, outputs DC Switching voltage, inputs Activation/disable delay O 1 ms Timing Readiness delay 400 ms 3.28 ms		
Measurement field length 480 mm Number of beams 96 Piece(s) Seam spacing 5 mm Measurement data Winimum object diameter 10 mm Electrical data Protective circuit Polarity reversal protection Short circuit protected Transient protection Performance data Supply voltage Up 18 30 V , DC Residual ripple 0 15 % , From Up Open-circuit current 0 165 mA , The specified values refer to the entire package consisting of transmitter and receiver. Inputs/outputs selectable Output current, max. 100 mA Input resistance 6.000 Q Number of inputs/outputs selectable 4 Piece(s) Type Inputs/outputs selectable Voltage type, outputs DC Switching voltage, outputs DC Switching voltage, inputs DC Input/output 1 Activation/disable delay 0 1 ms Timing Readiness delay 400 ms 3.28 ms		
Number of beams 96 Piece(s) 3eam spacing 5 mm Measurement data Minimum object diameter 10 mm Electrical data Protective circuit Polection Performance data Supply voltage UB 18 30 V , DC Residual ripple 0 15 % , From UB Open-circuit current 0 165 m A , The specified values refer to the entire package consisting of transmitter and receiver. Inputs/outputs selectable Output current, max. 100 mA Input resistance 6,000 Ω Number of inputs/outputs selectable 4 Piece(s) Type Inputs/outputs selectable Voltage type, outputs DC Switching voltage, outputs DC Switching voltage, inputs DC Switching voltage, inputs DC Switching voltage, inputs DC Input/output 1 Activation/disable delay 0 1 ms Timing Readiness delay 400 ms 3.28 ms		
Seam spacing 5 mm Measurement data Winimum object diameter 10 mm Electrical data Protective circuit Polarity reversal protection Short circuit protected Transient protected Transient protected Transient protection Performance data Supply voltage UB 18 30 V , DC Residual ripple 0 15 % , From UB Open-circuit current 0 165 m A , The specified values refer to the entire package consisting of transmitter and receiver. Inputs/outputs selectable Output current, max. 100 mA Input resistance 6,000 Ω Number of inputs/outputs selectable 4 Piece(s) Type Inputs/outputs selectable Voltage type, outputs DC Switching voltage, outputs DC Switching voltage, inputs DC Switching voltage, inputs DC Input/output 1 Activation/disable delay 0 1 ms Triming Readiness delay 400 ms Sycle time 3.28 ms	<u> </u>	**
Measurement data Minimum object diameter 10 mm Electrical data Protective circuit Performance data Supply voltage UB Residual ripple Open-circuit current Oum 165 mA , The specified values refer to the entire package consisting of transmitter and receiver. Inputs/outputs selectable Output current, max. Input resistance Number of inputs/outputs selectable Voltage type, outputs Switching voltage, outputs DC Switching voltage, inputs Switching voltage,		
Petectrical data	Seam opacing	
Protective circuit Performance data Supply voltage UB Residual ripple Open-circuit current Output current, max. Input resistance Number of inputs/outputs selectable Voltage type, outputs Switching voltage, inputs Descripting to the selectable Voltage type, inputs Descripting to the selectable October current October current October current Output current, max. Input resistance 6,000 Ω Number of inputs/outputs selectable Voltage type, outputs DC Switching voltage, outputs DC Switching voltage, inputs DC Switching voltage, inpu	Measurement data	
Performance data Supply voltage UB Residual ripple Open-circuit current Inputs/outputs selectable Voltage type, outputs Switching voltage, uiputs Switching voltage, inputs DC Switching voltage, inputs Input voltage inputs DC Switching voltage, inputs Input voltage inputs DC Switching voltage, inputs Input voltage inputs DC Switching voltage, inputs Switching voltage, i	Minimum object diameter	10 mm
Supply voltage UB 18 30 V , DC Residual ripple 0 15 % , From UB Open-circuit current 0 165 mA , The specified values refer to the entire package consisting of transmitter and receiver. Inputs/outputs selectable 0 Output current, max. 100 mA Input resistance 6,000 Ω Number of inputs/outputs selectable 4 Piece(s) Type Inputs/outputs selectable Voltage type, outputs DC Switching voltage, outputs Typ. U _B / 0 V Voltage type, inputs DC Switching voltage, inputs DC Switching voltage, inputs high: ≥6V low: ≤4V Input/output 1 Activation/disable delay 0 1 ms Timing Readiness delay 400 ms Oycle time 3.28 ms	Protective circuit	Short circuit protected
Residual ripple 0 15 % , From UB Open-circuit current 0 165 mA , The specified values refer to the entire package consisting of transmitter and receiver. Inputs/outputs selectable 100 mA Output current, max. 100 mA Input resistance 6,000 Ω Number of inputs/outputs selectable 4 Piece(s) Type Inputs/outputs selectable Voltage type, outputs DC Switching voltage, outputs Typ. Ug / 0 V Voltage type, inputs DC Switching voltage, inputs high: ≥6V low: ≤4V Input/output 1 Activation/disable delay 0 1 ms Firming Readiness delay 400 ms Cycle time 3.28 ms	Performance data	
Open-circuit current 0 165 mA , The specified values refer to the entire package consisting of transmitter and receiver. Inputs/outputs selectable 100 mA Output current, max. 100 mA Input resistance 6,000 Ω Number of inputs/outputs selectable 4 Piece(s) Type Inputs/outputs selectable Voltage type, outputs DC Switching voltage, outputs Typ. U _B / 0 V Voltage type, inputs DC Switching voltage, inputs high: ≥6V low: ≤4V Input/output 1 Activation/disable delay 0 1 ms Timing Readiness delay 400 ms Cycle time 3.28 ms	Supply voltage U _B	18 30 V , DC
Open-circuit current 0 165 mA , The specified values refer to the entire package consisting of transmitter and receiver. Inputs/outputs selectable 100 mA Output current, max. 100 mA Input resistance 6,000 Ω Number of inputs/outputs selectable 4 Piece(s) Type Inputs/outputs selectable Voltage type, outputs DC Switching voltage, outputs Typ. U _B / 0 V Voltage type, inputs DC Switching voltage, inputs high: ≥6V low: ≤4V Input/output 1 Activation/disable delay 0 1 ms Firming Readiness delay 400 ms Cycle time 3.28 ms	Residual ripple	0 15 % , From U _B
Output current, max. 100 mA Input resistance 6,000 Ω Number of inputs/outputs selectable 4 Piece(s) Type Inputs/outputs selectable Voltage type, outputs DC Switching voltage, outputs Typ. U _B / 0 V Voltage type, inputs DC Switching voltage, inputs high: ≥6V low: ≤4V Input/output 1 Activation/disable delay O 1 ms Timing Readiness delay 400 ms 3.28 ms		0 165 mA , The specified values refer to the entire package con-
Input resistance 6,000 Ω Number of inputs/outputs selectable 4 Piece(s) Type Inputs/outputs selectable Voltage type, outputs DC Switching voltage, outputs Typ. U _B / 0 V Voltage type, inputs DC Switching voltage, inputs high: ≥6V low: ≤4V Input/output 1 Activation/disable delay 0 1 ms Triming Readiness delay 400 ms Cycle time 3.28 ms	Inputs/outputs selectable	
Number of inputs/outputs selectable 4 Piece(s) Type Inputs/outputs selectable Voltage type, outputs DC Switching voltage, outputs Typ. UB / 0 V Voltage type, inputs DC Switching voltage, inputs high: ≥6V low: ≤4V Input/output 1 O 1 ms Activation/disable delay 0 1 ms Timing 400 ms Cycle time 3.28 ms		100 mA
Type Inputs/outputs selectable Voltage type, outputs DC Switching voltage, outputs Typ. U _B / 0 V Voltage type, inputs DC Switching voltage, inputs high: ≥6V low: ≤4V Input/output 1 Activation/disable delay 0 1 ms Fiming Readiness delay 400 ms Cycle time 3.28 ms	Input resistance	6,000 Ω
Voltage type, outputs DC Switching voltage, outputs Typ. U _B / 0 V Voltage type, inputs DC Switching voltage, inputs high: ≥6V low: ≤4V Input/output 1 Activation/disable delay Activation/disable delay 0 1 ms Fiming Readiness delay 400 ms 3.28 ms	Number of inputs/outputs selectable	4 Piece(s)
Switching voltage, outputs Typ. U _B / 0 V Voltage type, inputs DC Switching voltage, inputs high: ≥6V low: ≤4V Input/output 1 Activation/disable delay 0 1 ms Timing Readiness delay 400 ms Cycle time 3.28 ms	Туре	Inputs/outputs selectable
Voltage type, inputs DC Switching voltage, inputs high: ≥6V low: ≤4V Input/output 1 0 1 ms Activation/disable delay 0 1 ms Timing Readiness delay 400 ms 3.28 ms	Voltage type, outputs	DC
Switching voltage, inputs high: ≥6V low: ≤4V Input/output 1 0 1 ms Activation/disable delay 0 1 ms Timing 400 ms Cycle time 3.28 ms	Switching voltage, outputs	Typ. U _B / 0 V
low: ≤4V	Voltage type, inputs	DC
Activation/disable delay 0 1 ms Timing Readiness delay 400 ms Cycle time 3.28 ms	Switching voltage, inputs	
Timing Readiness delay 400 ms Cycle time 3.28 ms	Input/output 1	
Readiness delay 400 ms Cycle time 3.28 ms	Activation/disable delay	0 1 ms
Readiness delay 400 ms Cycle time 3.28 ms	Timina	
Cycle time 3.28 ms	-	400 ms
•		
	·	



Intoutono		
Interface	IO I inte	
Type	IO-Link	
IO-Link		
COM mode	COM2	
Specification	V1.0.1 V1.1	
Min. cycle time	COM2 = 2.3 ms	
Service interface		
Туре	IO-Link	
IO-Link		
Function	Configuration via software Service	
Connection		
Number of connections	2 Piece(s)	
Plug outlet	Rear side	
Connection 1		
Function	Configuration interface Signal IN Signal OUT Voltage supply	
Type of connection	Connector	
Thread size	M12	
Туре	Male	
Material	Metal	
No. of pins	8 -pin	
Encoding	A-coded	
Connection 2		
Function	Connection to transmitter	
Type of connection	Connector	
Thread size	M12	
Туре	Female	
Material	Metal	
No. of pins	5 -pin	
Encoding	A-coded	
Mechanical data		
Design	Cubic	
Dimension (W x H x L)	29 mm x 35.4 mm x 503 mm	
Housing material	Metal , Aluminum	
Lens cover material	Plastic	
Net weight	750 g	
Housing color	Silver	
Type of fastening	Groove mounting Via optional mounting device	
Operation and display		
Operation and display Type of display	LED OLED display	

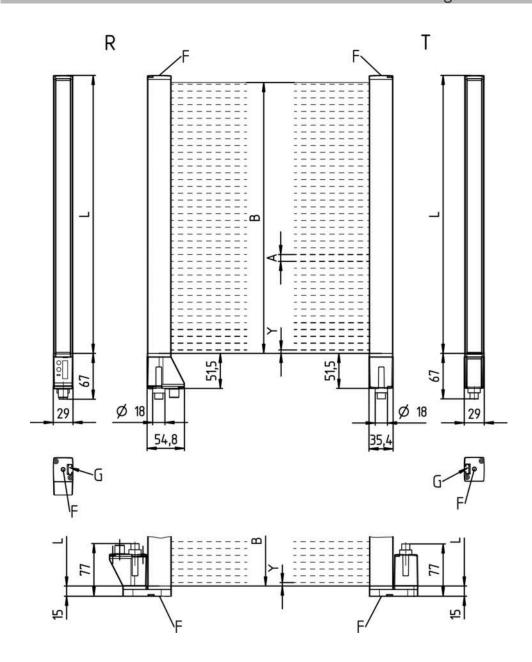


Type of configuration	Software Teach-in			
Operational controls	Membrane keyboard			
Environmental data				
Ambient temperature, operation	-30 60 °C			
Ambient temperature, storage	-40 70 °C			
Certifications				
Degree of protection	IP 65			
Protection class	III	III		
Certifications	c CSA US			
Standards applied	IEC 60947-5-2			
Classification				
Customs tariff number	90314990			
eCl@ss 8.0	27270910			
eCl@ss 9.0	27270910			
ETIM 5.0	EC002549			
ETIM 6.0	EC002549			

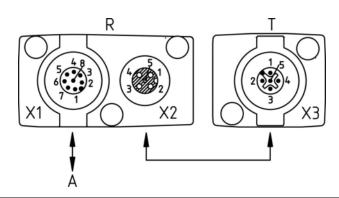
Dimensioned drawings

All dimensions in millimeters





- A Beam spacing 5 mm B Measurement field length 480 mm
- F M6 thread
- G Fastening groove
- L Profile length 488 mm
- T Transmitter
- R Receiver
- Y 2.5 mm



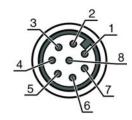


APWR / SW IN/OUT

Electrical connection

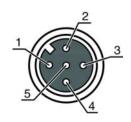
Connection 1		
Function	Configuration interface Signal IN Signal OUT Voltage supply	
Type of connection	Connector	
Thread size	M12	
Туре	Male	
Material	Metal	
No. of pins	8 -pin	
Encoding	A-coded	

Pin	Pin assignment
1	V+
2	101
3	GND
4	IO-Link
5	102
6	103
7	104
8	GND



Connection 2		
Function	Connection to transmitter	
Type of connection	Connector	
Thread size	M12	
Туре	Female	
Material	Metal	
No. of pins	5 -pin	
Encoding	A-coded	

Pin	Pin assignment
1	FE/SHIELD
2	V+
3	GND
4	RS 485 Tx+
5	RS 485 Tx-





Operation and display

LEDs

LED	Display	Meaning
1	Green, continuous light	Operational readiness
	Green, flashing	Teach / error
		Measurement frequency display
2	Yellow, continuous light	Light path free, with function reserve
	Yellow, flashing	No function reserve
	Off	Object detected

Suitable transmitters

Part no.	Designation	Article	Description
50119454	CML720i- T05-480.R-M12	Light curtain transmitter	Operating range: 0.1 3.5 m Connection: Connector, M12, Rear side, 5 -pin

Part number code

Part designation: CML7XXi-YZZ-AAAA.BCCCDDD-EEEFFF

CML	Operating principle: Measuring light curtain		
7XXi	Series: 720i: 720i series 730i: 730i series		
Y	Device type: T: transmitter R: receiver		
ZZ	Beam spacing: 05: 5 mm 10: 10 mm 20: 20 mm 40: 40 mm		
AAAA	Measurement field length [mm], dependent on beam spacing		
В	Equipment: A: connector outlet, axial R: rear connector outlet		
ccc	Interface: L: IO-Link /CN: CANopen /PB: PROFIBUS /PN: PROFINET /CV: Analog current and voltage output /D3: RS 485 Modbus		
DDD	Special equipment: -PS: Power Setting		
EEE	Electrical connection: M12: M12 connector		
FFF	-EX: Explosion protection:		

N	_	40
14	v	"

A list with all available device types can be found on the Leuze electronic website at www.leuze.com.



Notes

Observe intended use!

- · This product is not a safety sensor and is not intended as personnel protection.
- The product may only be put into operation by competent persons.
- · Only use the product in accordance with its intended use.

For UL applications:

- · For UL applications, use is only permitted in Class 2 circuits in accordance with the NEC (National Electric Code).
- These proximity switches shall be used with UL Listed Cable assemblies rated 30V, 0.5A min, in the field installation, or equivalent (categories: CYJV/CYJV7 or PVVA/PVVA7)

Accessories

Connection technology - Connection cables

Part no.	Designation	Article	Description
50135128	KD S-M12-8A- P1-050	Connection cable	Connection 1: Connector, M12, Axial, Female, A-coded, 8 -pin Connection 2: Open end Shielded: Yes Cable length: 5,000 mm Sheathing material: PUR

Connection technology - Interconnection cables

Part no.	Designation	Article	Description
50129781	KDS DN-M12-5A- M12-5A-P3-050	Interconnection cable	Suitable for interface: IO-Link, DeviceNet, CANopen Connection 1: Connector, M12, Axial, Female, A-coded, 5 -pin Connection 2: Connector, M12, Axial, Male, A-coded, 5 -pin Shielded: Yes Cable length: 5,000 mm Sheathing material: PUR

Mounting technology - Mounting brackets

Part no.	Designation	Article	Description
 50142900	BT 700M.5-2SET	Mounting device set	Contains: 2x mounting brackets, 1 teach template, 4 M6 x 10 screws Design of mounting device: Bracket mounting Fastening, at system: Through-hole mounting, T slotted hole Mounting bracket, at device: Screw type, Sliding block Type of mounting device: Rigid Material: Steel

Leuze electronic GmbH + Co. KG, In der Braike 1, 73277 Owen Phone: +49 7021 573-0, Fax: +49 7021 573-199



Mounting technology - Swivel mounts

Part no.	Designation	Article	Description
429046	BT-2R1	Mounting bracket set	Contains: 2x BT-R swivel mount, 1 cylinder for mounting on the light curtain Fastening, at system: Through-hole mounting Mounting bracket, at device: Clampable Type of mounting device: Turning, 360° Material: Metal, Plastic

	Part no.	Designation	Article	Description
166	50121098	SET MD12-US2-IL1.1 + Zub.		Interface: USB Connections: 2 Piece(s) Degree of protection: IP 20

Services

Part no.	Designation	Article	Description
S981001	CS10-S-110	Start-up support	Details: Performed at location of customer's choosing, duration: max. 10 hours. Conditions: Devices and connection cables are already mounted, price not including travel costs and, if applicable, accommodation expenses. Restrictions: No mechanical (mounting) and electrical (wiring) work performed, no changes (attachments, wiring, programming) to third-party components in the nearby environment.
S981005	CS10-T-110	Product training	Details: Location and content to be agreed upon, duration: max. 10 hours. Conditions: Price not including travel costs and, if applicable, accommodation expenses. Restrictions: Travel costs and accommodation expenses charged separately and according to expenditure.

Note

A list with all available accessories can be found on the Leuze electronic website in the Download tab of the article detailed page.