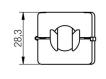
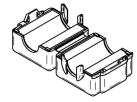
## A Dimensions: [mm]





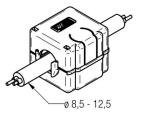






Scale - 1:2

## B Applicable Cable Diameter: [mm]



Scale - 1:2



## **D Electrical Properties:**

Properties	Test conditions		Value	Unit	Tol.
Impedance @ 25 MHz 1 turn	25 MHz	Z	35	Ω	±25%
Impedance @ 25 MHz 2 turns	25 MHz	Z	135	Ω	±25%
Impedance @ 100 MHz 1 turn	100 MHz	Z	140	Ω	±25%
Impedance @ 100 MHz 2 turns	100 MHz	Z	640	Ω	±25%
Impedance @ 200 MHz 1 turn	200 MHz	Z	200	Ω	±25%
Impedance @ 200 MHz 2 turns	200 MHz	Z	1400	Ω	±25%
Impedance @ 300 MHz 1 turn	300 MHz	Z	300	Ω	±25%
Impedance @ 300 MHz 2 turns	300 MHz	Z	1900	Ω	±25%
Impedance @ 500 MHz 1 turn	500 MHz	Z	400	Ω	±25%
Impedance @ 500 MHz 2 turns	500 MHz	Z	830	Ω	±25%

## **E General information:**

- •Storage Temperature (before assembly): 0°C to +40°C
- •Operating Temperature: -25°C to +105°C
- •Test conditions of Electrical Properties: 20°C, 33% RH if not specified differently

### **Additional Features**

Safety key to lock/ unlock	74271

				Pr
5.5	2014-01-02	SSt	SSt	] _
5.4	2013-04-22	SSt	SSt	
5.3	2013-02-19	SSt	SMu	W
5.2	2012-11-28	SSt	SSt	EN Ma
5.1	2012-06-27	SSt	SSt	74
5.0	2012-04-30	SSt	SMu	Ge Te
4.0	2010-05-19	SMu	-	wv
REV	DATE	BY	CHECKED	

Würth Elektronik eiSos GmbH & Co. KG EMC & Inductive Solutions Max-Eyth-Str. 1 74638 Waldenburg Germany Tel. +49 (0) 79 42 945 - 0 www.we-online.com eiSos@we-online.com DESCRIPTION

# **STAR-GAP Snap Ferrite for RF applications**

Order.- No.

74271622S



SIZE A4

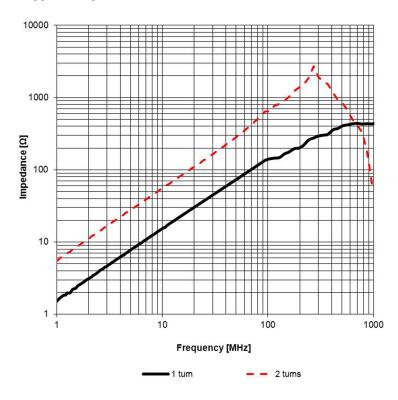
This electronic component has been designed and developed for usage in general electronic equipment only. This product is reasonably expected to cause severe personal injury or death, unless the parties have executed an agreement specifically governing such use.
Moreover Würth Elektronik elSos GmbH & Co KG mouts be informed about the intent of such usage before
the design-in stage. In addition, sufficient reliability evaluation checks for safety must be performed on every electronic component which is used in electrical circuits that require high safety and reliability functions or performance.



## **D2 General Properties:**

	Properties		Value	Unit	Tol.
Ferrite core	Material		4 W 620		
Ferrite core	Initial permeability	$\mu_{i}$	620		typ.
Ferrite core	Curie temperature	Т <sub>С</sub>	150	°C	typ.
Plastic housing	Colour		Black		
Plastic housing	Flammability Classification		UL94-V0		
Test cable	Applicable cable		AWG26		
Test cable	Applicable cable length		165	mm	

# **F1 Typical Impedance Characteristics:**



				Projection ,		DESCRIPTION		
5.5	2014-01-02	SSt	SSt	<del></del>				
5.4	2013-04-22	SSt	SSt	)		STAR-GAP Snai	p Ferrite for RF applicati	ions
5.3	2013-02-19	SSt	SMu	Würth Elektronik eiSos Gmbl	H & Co. KG			
5.2	2012-11-28	SSt	SSt	EMC & Inductive Solutions Max-Evth-Str. 1				
5.1	2012-06-27	SSt	SSt	74638 Waldenburg		Order No.	COMPLIANT	SIZE
5.0	2012-04-30	SSt	SMu	Germany Tel. +49 (0) 79 42 945 - 0		740740000	ROHS&REACH	OIZE
4.0	2010-05-19	SMu	-	www.we-online.com eiSos@we-online.com		74271622S WORTH ELE		A4
REV	DATE	BY	CHECKED	Cloudewe offiliae.com				

## **I Cautions and Warnings:**

### The following conditions apply to all goods within the product series of WE-STAR GAP of Würth Elektronik eiSos GmbH & Co. KG:

### General:

All recommendations according to the general technical specifications of the data sheet have to be complied with.

The usage and operation of the product within ambient conditions, which probably alloy or harm the component surface, has to be avoided.

The packaging of the product is to encase the needed humidity of the plastic housing. To ensure the humidity level, the products have to be stored in this delivered packaging. If not, the products are losing their humidity. In this case you can re-condition the components according to the internal standard WE1581 to ensure the necessary humidity in the plastic.

To ensure the operating mode of the product, the ambient temperature at processing (when the part will be mounted on the cable) has to be in the range of 15 to 25 °C.

Before mounting, the part should be stored for one hour in this condition.

The responsibility for the applicability of customer specific products and the use in a particular customer design is always within the authority of the customer. All technical specifications for standard products do also apply to customer specific products.

Direct mechanical impact to the product and the forcible closing of this shall be prevented as the ferrite material of the ferrite body or the plastic housing could flake or in the worst case it could break.

### Product specific:

Follow all instructions mentioned in the data sheet, especially:

- •The cable diameter must be pointed out, otherwise this will void the warranty.
- Violation of the technical product specifications such as exceeding the nominal rated current will void the warranty.



				Projection ,		DESCRIPTION
5.5	2014-01-02	SSt	SSt			
5.4	2013-04-22	SSt	SSt			STAR-GAP
5.3	2013-02-19	SSt	SMu	Würth Elektronik eiSos GmbH	& Co. KG	
5.2	2012-11-28	SSt	SSt	EMC & Inductive Solutions Max-Eyth-Str. 1		
5.1	2012-06-27	SSt	SSt	74638 Waldenburg		Order No.
5.0	2012-04-30	SSt	SMu	Germany Tel. +49 (0) 79 42 945 - 0		<b>-</b> 40 <b>-</b> 4000
4.0	2010-05-19	SMu	-	www.we-online.com eiSos@we-online.com		74271622
REV	DATE	BY	CHECKED	CIOUS WE-UIIIIE.CUIII		

P Snap Ferrite for RF applications



SIZE A4

This electronic component has been designed and developed for usage in general electronic equipment only. This product is not authorized for use in equipment only. This product is reasonably expected to cause severe personal injury or death, unless the parties have executed an agreement specifically governing such use. Moreover Würth Elektronik eiSos GmbH & Co KG products are neither designed nor intended for use in areas such as military, aerospace, aviation, nuclear control, strain control, strain control, strain control, train c the design-in stage. In addition, sufficient reliability evaluation checks for safety must be performed on every electronic component which is used in electrical circuits that require high safety and reliability functions or performance.

### **J Important Notes:**

### The following conditions apply to all goods within the product range of Würth Elektronik eiSos GmbH & Co. KG:

### 1. General Customer Responsibility

Some goods within the product range of Würth Elektronik eiSos GmbH & Co. KG contain statements regarding general suitability for certain application areas. These statements about suitability are based on our knowledge and experience of typical requirements concerning the areas, serve as general guidance and cannot be estimated as binding statements about the suitability for a customer application. The responsibility for the applicability and use in a particular customer design is always solely within the authority of the customer. Due to this fact it is up to the customer to evaluate, where appropriate to investigate and decide whether the device with the specific product characteristics described in the product specification is valid and suitable for the respective customer application or not.

### 2. Customer Responsibility related to Specific, in particular Safety-Relevant Applications

It has to be clearly pointed out that the possibility of a malfunction of electronic components or failure before the end of the usual lifetime cannot be completely eliminated in the current state of the art, even if the products are operated within the range of the specifications.

In certain customer applications requiring a very high level of safety and especially in customer applications in which the malfunction or failure of an electronic component could endanger human life or health it must be ensured by most advanced technological aid of suitable design of the customer application that no injury or damage is caused to third parties in the event of malfunction or failure of an electronic component.

Therefore, customer is cautioned to verify that data sheets are current before placing orders. The current data sheets can be downloaded at www.we-online.com.

#### 3. Best Care and Attention

Any product-specific notes, cautions and warnings must be strictly observed. Any disregard will result in the loss of warranty.

### 4. Customer Support for Product Specifications

Some products within the product range may contain substances which are subject to restrictions in certain jurisdictions in order to serve specific technical requirements. Necessary information is available on request. In this case the field sales engineer or the internal sales person in charge should be contacted who will be happy to support in this matter.

#### 5. Product R&D

Due to constant product improvement product specifications may change from time to time. As a standard reporting procedure of the Product Change Notification (PCN) according to the JEDEC-Standard inform about minor and major changes. In case of further gueries regarding the PCN, the field sales engineer or the internal sales person in charge should be contacted. The basic responsibility of the customer as per Section 1 and 2 remains unaffected.



### 6. Product Life Cycle

Due to technical progress and economical evaluation we also reserve the right to discontinue production and delivery of products. As a standard reporting procedure of the Product Termination Notification (PTN) according to the JEDEC-Standard we will inform at an early stage about inevitable product discontinuance. According to this we cannot guarantee that all products within our product range will always be available. Therefore it needs to be verified with the field sales engineer or the internal sales person in charge about the current product availability expectancy before or when the product for application design-in disposal is considered.

The approach named above does not apply in the case of individual agreements deviating from the foregoing for customer-specific products.

#### 7. Property Rights

All the rights for contractual products produced by Würth Elektronik eiSos GmbH & Co. KG on the basis of ideas, development contracts as well as models or templates that are subject to copyright, patent or commercial protection supplied to the customer will remain with Würth Elektronik eiSos GmbH & Co. KG.

Würth Elektronik eiSos GmbH & Co. KG does not warrant or represent that any license, either expressed or implied, is granted under any patent right, copyright, mask work right, or other intellectual property right relating to any combination, application, or process in which Würth Elektronik eiSos GmbH & Co. KG components or services are used.

#### 8. General Terms and Conditions

Unless otherwise agreed in individual contracts, all orders are subject to the current version of the "General Terms and Conditions of Würth Elektronik eiSos Group", last version available at www.we-online.com.

				Projection ,		DESCRIPTION		
5.5	2014-01-02	SSt	SSt	<del></del>				
5.4	2013-04-22	SSt	SSt			STAR-GAP Snai	Ferrite for RF applica	ations
5.3	2013-02-19	SSt	SMu	Würth Elektronik eiSos Gmbl	H & Co. KG			
5.2	2012-11-28	SSt	SSt	EMC & Inductive Solutions Max-Eyth-Str. 1				
5.1	2012-06-27	SSt	SSt	74638 Waldenburg		Order No.	COMPLIANT	SIZE
5.0	2012-04-30	SSt	SMu	Germany Tel. +49 (0) 79 42 945 - 0	RoHS&REACh	ROHS&REACH WÜRTH ELEKTRONIK	OIZE	
4.0	2010-05-19	SMu	-	www.we-online.com eiSos@we-online.com		74271622S WÜRTH ELEKTRONIK		A4
RFV	DATE	RY	CHECKED	GIOOGSWC OTHING.COIT			<del>-</del>	