

△ Leuze electronic

the sensor people





Figure can vary

Part no.: 50123433 CML730i-R40-1250.R/D3-M12 Light curtain receiver





Contents

- Technical data
- . Dimensioned drawings
- Electrical connection
- · Operation and display
- Suitable transmitters
- · Part number code
- Notes
- Accessories



Technical data

Basic data			
Series	730		
Operating principle	Throughbeam principle		
Device type	Receiver		
Contains	Accessories for the use of the BT-2R1		
Application	Detection of transparent objects Object measurement		
	- Spect measurement		
Special design			
Special design	Crossed-beam scanning Diagonal-beam scanning Parallel-beam scanning		
Optical data			
Operating range	Guaranteed operating range		
Operating range	0.3 9.5 m		
Operating range, transparent media	0.3 3.5 m		
Operating range limit	Typical operating range		
Operating range limit	0.2 12 m		
Measurement field length	1,250 mm		
Number of beams	31 Piece(s)		
Beam spacing	40 mm		
Measurement data			
Vinimum object diameter	50 mm		
Electrical data			
Protective circuit	Polarity reversal protection		
Totective circuit	Short circuit protected Transient protection		
Performance data			
Supply voltage U _B	18 30 V , DC		
Residual ripple	0 15 % , From U _B		
Open-circuit current	0 270 mA , The specified values refer to the entire package consisting of transmitter and receiver.		
Inputs/outputs selectable			
Number of inputs/outputs selectable	2 Piece(s)		
Туре	Inputs/outputs selectable		
Voltage type, outputs	DC		
Switching voltage, outputs	Typ. U _B / 0 V		
Switching voltage, inputs	high: ≥6V low: ≤4V		
Input/output 1			
Timing			
Cycle time	1 ms		
Response time per beam	10 µs		
	10 μδ		
response time per beam			
Interface			



DC 405				
RS 485	Droope			
Function	Process			
Service interface				
Type	IO-Link			
IO-Link				
Function	Configuration via software Service			
	33/100			
Connection				
Number of connections	2 Diago(a)			
Plug outlet	2 Piece(s) Rear side			
-	Real Side			
Connection 1	Configuration interfers			
Function	Configuration interface Connection to transmitter			
	Signal IN			
	Signal OUT Voltage supply			
Type of connection	Connector			
Thread size	M12			
Туре	Male			
Material	Metal			
No. of pins	8 -pin			
Encoding	A-coded			
Connection 2				
Function	BUS IN			
	BUS OUT			
Type of connection	Connector			
Thread size	M12			
Туре	Female			
Material	Metal			
No. of pins	5 -pin			
Encoding	B-coded			
Mechanical data				
Design	Cubic			
Dimension (W x H x L)	29 mm x 35.4 mm x 1,303 mm			
Housing material	Metal , Aluminum			
Lens cover material	Plastic			
Net weight	1,500 g			
Housing color	Silver			
Type of fastening	Groove mounting			
	Via optional mounting device			
Operation and display				
Type of display	LED OLED display			
Number of LEDs	2 Piece(s)			
Type of configuration	Software Teach-in			
Operational controls	Membrane keyboard			



Ambient temperature, operation	-30 60 °C
Ambient temperature, storage	-40 70 °C

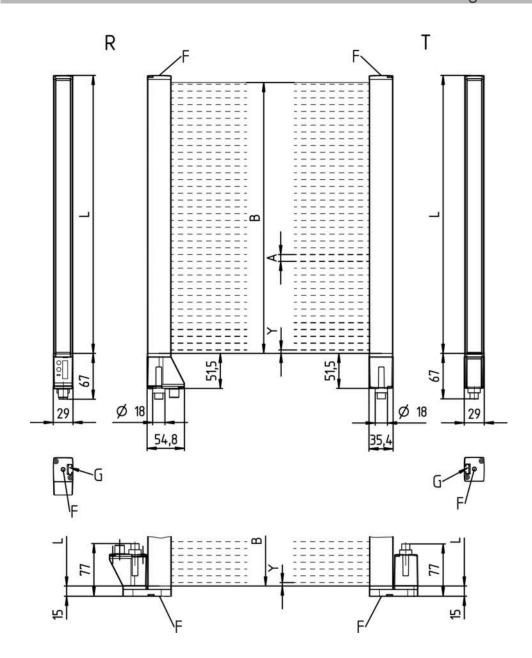
Certifications	
Degree of protection	IP 65
Protection class	III
Certifications	c CSA US
Standards applied	IEC 60947-5-2

Classification		
Customs tariff number	90314990	
eCl@ss 8.0	27270910	
eCl@ss 9.0	27270910	
ETIM 5.0	EC002549	
ETIM 6.0	EC002549	

Dimensioned drawings

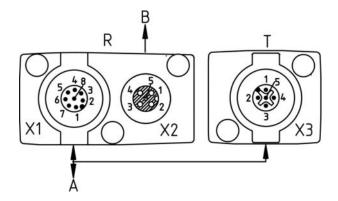
All dimensions in millimeters





- A Beam spacing 40 mm B Measurement field length 1250 mm
- F M6 thread
- G Fastening groove
- L Profile length 1288 mm
- T Transmitter
- R Receiver
- Y 5 mm



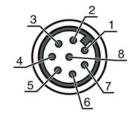


A PWR / SW IN/OUT B BUS IN / OUT

Electrical connection

Connection 1		
Function	Configuration interface Connection to transmitter Signal IN Signal OUT Voltage supply	
Type of connection	Connector	
Thread size	M12	
Туре	Male	
Material	Metal	
No. of pins	8 -pin	
Encoding	A-coded	

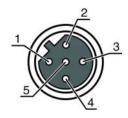
Pin	Pin assignment
1	V+
2	I/O 1
3	GND
4	IO-Link
5	I/O 2
6	RS 485 Tx+
7	RS 485 Tx+
8	FE/SHIELD



Connection 2	
Function	BUS IN BUS OUT
Type of connection	Connector
Thread size	M12
Туре	Female
Material	Metal
No. of pins	5 -pin
Encoding	B-coded



Pin	Pin assignment
1	V+
2	Тх-
3	PB GND
4	Tx+
5	FE/SHIELD



Operation and display

LEDs

LED	Display	Meaning
1	Green, continuous light	Operational readiness
	Green, flashing	Teach / error
		Measurement frequency display
2	Yellow, continuous light	Light path free, with function reserve
	Yellow, flashing	No function reserve
	Off	Object detected

Suitable transmitters

Part no.	Designation	Article	Description
50118987	CML730i- T40-1250.R-M12	Light curtain transmitter	Operating range: 0.3 9.5 m Connection: Connector, M12, Rear side, 5 -pin

Part number code

Part designation: CML7XXi-YZZ-AAAA.BCCCDDD-EEEFFF

CML	Operating principle: Measuring light curtain	
7XXi	Series: 720i: 720i series 730i: 730i series	
Y	Device type: T: transmitter R: receiver	
ZZ	Beam spacing: 05: 5 mm 10: 10 mm 20: 20 mm 40: 40 mm	
AAAA	Measurement field length [mm], dependent on beam spacing	
В	Equipment: A: connector outlet, axial R: rear connector outlet	



ccc	Interface: L: IO-Link /CN: CANopen /PB: PROFIBUS /PN: PROFINET /CV: Analog current and voltage output /D3: RS 485 Modbus	
DDD	Special equipment: -PS: Power Setting	
EEE	Electrical connection: M12: M12 connector	
FFF	-EX: Explosion protection:	

Note

A list with all available device types can be found on the Leuze electronic website at www.leuze.com.

Notes

Observe intended use!

- · This product is not a safety sensor and is not intended as personnel protection.
- The product may only be put into operation by competent persons.
- · Only use the product in accordance with its intended use.

For UL applications:

- For UL applications, use is only permitted in Class 2 circuits in accordance with the NEC (National Electric Code).
- These proximity switches shall be used with UL Listed Cable assemblies rated 30V, 0.5A min, in the field installation, or equivalent (categories: CYJV/CYJV7 or PVVA/PVVA7)

Accessories

Connection technology - Connection cables

Part no.	Designation	Article	Description
50132079	KD U-M12-5A- V1-050	Connection cable	Connection 1: Connector, M12, Axial, Female, A-coded, 5 -pin Connection 2: Open end Shielded: No Cable length: 5,000 mm Sheathing material: PVC

Leuze electronic GmbH + Co. KG, In der Braike 1, 73277 Owen Phone: +49 7021 573-0, Fax: +49 7021 573-199



Connection technology - Y distribution cables

	Part no.	Designation	Article	Description
		K-Y1 M12A-5m- M12A-S-PUR	Interconnection cable	Connection 1: Connector, M12, Axial, Female, A-coded, 5 -pin Connection 2: Connector, M12, Axial, Male, A-coded, 5 -pin Connection 3: Connector, M12, Axial, Female, A-coded, 8 -pin Shielded: Yes Cable length fork 1: 5,000 mm Cable length fork 2: 150 mm Sheathing material: PUR
	50123265	K-YPB M12A-5m- M12A-S-PUR	Interconnection cable	Suitable for interface: PROFIBUS DP Connection 1: Connector, M12, Axial, Male, B-coded, 5 -pin Connection 2: Connector, M12, Axial, Female, B-coded, 5 -pin Connection 3: Connector, M12, Axial, Male, B-coded, 5 -pin Shielded: Yes Cable length fork 1: 5,000 mm Cable length fork 2: 250 mm Sheathing material: PUR

Mounting technology - Mounting brackets

Part no.	Designation	Article	Description
 50142900	BT 700M.5-2SET	Mounting device set	Contains: 2x mounting brackets, 1 teach template, 4 M6 x 10 screws Design of mounting device: Bracket mounting Fastening, at system: Through-hole mounting, T slotted hole Mounting bracket, at device: Screw type, Sliding block Type of mounting device: Rigid Material: Steel

Mounting technology - Swivel mounts

	Part no.	Designation	Article	Description
EE.	429046	BT-2R1	Mounting bracket set	Contains: 2x BT-R swivel mount, 1 cylinder for mounting on the light curtain Fastening, at system: Through-hole mounting Mounting bracket, at device: Clampable Type of mounting device: Turning, 360° Material: Metal, Plastic

Services

Part no.	Designation	Article	Description
S981001	CS10-S-110	Start-up support	Details: Performed at location of customer's choosing, duration: max. 10 hours. Conditions: Devices and connection cables are already mounted, price not including travel costs and, if applicable, accommodation expenses. Restrictions: No mechanical (mounting) and electrical (wiring) work performed, no changes (attachments, wiring, programming) to third-party components in the nearby environment.
S981005	CS10-T-110	Product training	Details: Location and content to be agreed upon, duration: max. 10 hours. Conditions: Price not including travel costs and, if applicable, accommodation expenses. Restrictions: Travel costs and accommodation expenses charged separately and according to expenditure.

Note

A list with all available accessories can be found on the Leuze electronic website in the Download tab of the article detailed page.