SIEMENS

Data sheet

3VA1163-4EE46-0AA0



CIRCUIT BREAKER 3VA1 IEC FRAME 160 BREAKING CAPACITY CLASS S ICU=36KA @ 415 V 4-POLE, LINE PROTECTION TM220, ATFM, IN=63A OVERLOAD PROTECTION IR=44,1A ...63A SHORT CIRCUIT PROTECTION II=10 X IN NEUTRAL UNPROTECTED CABLE CONNECTION

Figure similar

Model					
product brand name		SENTRON			
Product designation		Molded case circuit breaker			
Design of the product		Line protection			
Product variations		General Applications			
Ground fault monitoring version		Without			
Design of the auxiliary release		Without auxiliary release			
Design of the auxiliary switch		Without			
Design of the operating mechanism		toggle handle			
Type of the driving mechanism / motor drive		No			
Design of the overcurrent release		TM220			
General technical data					
Number of poles		4			
Trip class / of the L-trip / with I2t characteristic / initial value		1			
Trip class / of the L-trip / with I2t characteristic / Full- scale value		1			
Electrical endurance (switching cycles)					
• at AC-1 / at 380/415 V / at 50/60 Hz		8 000			
circuit-breaker / Design		3VA			
Mechanical service life (switching cycles) / typical		15 000			
Voltage					
Insulation voltage / Rated value	V	800			
Protection class					

Electricity Continuous current / Rated value / maximum Continuous current / Rated value Adjustable response value current	W	IP40 LI S 17.3				
Switching capacity Switching capacity class of the circuit breaker Dissipation Active power loss • maximum Electricity Continuous current / Rated value / maximum Continuous current / Rated value Adjustable response value current		S				
Switching capacity class of the circuit breaker Dissipation Active power loss • maximum Electricity Continuous current / Rated value / maximum Continuous current / Rated value Adjustable response value current						
Switching capacity class of the circuit breaker Dissipation Active power loss • maximum Electricity Continuous current / Rated value / maximum Continuous current / Rated value Adjustable response value current						
Dissipation Active power loss • maximum Electricity Continuous current / Rated value / maximum Continuous current / Rated value Adjustable response value current						
Active power loss • maximum Electricity Continuous current / Rated value / maximum Continuous current / Rated value Adjustable response value current		17.3				
maximum Electricity Continuous current / Rated value / maximum Continuous current / Rated value Adjustable response value current		17.3				
Electricity Continuous current / Rated value / maximum Continuous current / Rated value Adjustable response value current		17.3				
Continuous current / Rated value / maximum Continuous current / Rated value Adjustable response value current	A					
Continuous current / Rated value Adjustable response value current	А					
Adjustable response value current		160				
	А	63				
 of the current-dependent overload release / Full-scale value 	A	1				
 of the instantaneous short-circuit release / initial value 	A	10				
Main circuit						
Operating voltage						
• with AC / at 50/60 Hz / Rated value	V	690				
• for DC / Rated value	V	600				
Operating current						
• at 40 °C / Rated value	А	63				
• at 50 °C / Rated value	A	63				
● at 55 °C / Rated value	А	62				
• at 60 °C / Rated value	А	61				
• at 65 °C / Rated value	A	60				
• at 70 °C / Rated value	Α	58				
Auxiliary circuit						
Number of CO contacts / for auxiliary contacts		0				
Suitability						
Suitability for use		system protection				
Adjustable parameters						
Adjustable response value current						
· · ·	A	10				
	A	0				
	A	0				
· · · · · · · · · · · · · · · · · · ·	A	0.7				
dependent overload release / initial value						
Product details						
Product component						

• Trin indicator		No
• Trip indicator		No
• display		
Voltage trigger		No
undervoltage release		No
undervoltage release with leading contact		No
Product property		
 for neutral conductors / upgradeable/retrofittable / Short-circuit and overload proof 		No
Product expansion / optional / motor drive	_	Yes
Product function		
Product function		
 Intrinsic device protection 		Yes
 communication function 		No
 Phase failure detection 		No
 other measurement function 		No
Accessories		
Manufacturer article number / of the supplied basic switch		<u>3VA1163-4EE46-0AA0</u>
Short circuit		
Operational short-circuit current breaking capacity (Ics)		
• at 240 V / Rated value	kA	55
• at 415 V / Rated value	kA	36
• at 440 V / Rated value	kA	25
• at 500 V / Rated value	kA	15
• at 690 V / Rated value	kA	5
Maximum short-circuit current breaking capacity (Icu)	-	
• at 240 V / Rated value	kA	55
• at 415 V / Rated value	kA	36
• at 440 V / Rated value	kA	25
• at 500 V / Rated value	kA	16
• at 690 V / Rated value	kA	7
Short-circuit current making capacity (Icm)		
• at 240 V / Rated value	kA	121
• at 415 V / Rated value	kA	75.6
• at 690 V / Rated value	kA	7.5
Connections		
Arrangement of electrical connectors / for main		Front terminal
current circuit		

Type of connectable conductor cross-section

• of the round co	onductor terminal / st	randed		1 x (1.5 - 70 mm²)	
Type of electrical co	nnection / for main c	urrent circuit		Box terminal	
Mechanical Design					
Height			mm	130	
Width			mm	101.6	
Depth			mm	70	
Mounting type				fixed mounting	
Environmental conc	litions				
Ambient temperature	Э				
 during operation 	on / minimum		°C	-25	
 during operation 	on / maximum		°C	70	
 during storage 	/ minimum		°C	-40	
 during storage 	/ maximum		°C	80	
Certificates					
Equipment marking					
 acc. to DIN EN 	l 61346-2			Q	
 acc. to DIN EN 	l 81346-2			Q	
General Product Approval	EMC	Declaration Conformity		pping Approval	other
EHC	other	EG-Konf.			other

Further information

Information- and Downloadcenter (Catalogs, Brochures,...) http://www.siemens.com/lowvoltage/catalogs

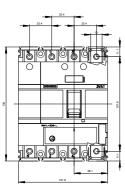
Industry Mall (Online ordering system) https://eb.automation.siemens.com/mall/en/WW/Catalog/Product/3VA11634EE460AA0

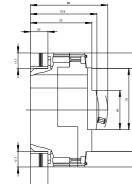
Service&Support (Manuals, Certificates, Characteristics, FAQs,...) http://support.automation.siemens.com/WW/view/en/3VA11634EE460AA0/all

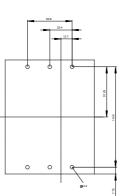
Image database (product images, 2D dimension drawings, 3D models, device circuit diagrams, ...) http://www.automation.siemens.com/bilddb/cax_en.aspx?mlfb=3VA11634EE460AA0

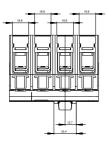
CAx-Online-Generator http://www.siemens.com/cax

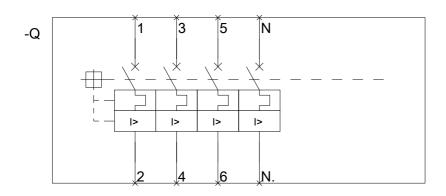
Tender specifications http://ausschreibungstexte.siemens.com/tiplv











last modified:

11.03.2015