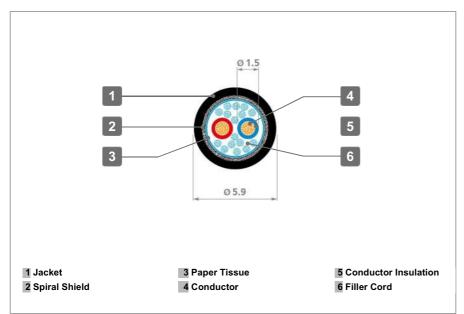

Microphone Cable 20.0mtr RMFM200

YME220

Microphone Cable, O.D. 5.9 mm, 0.22 mm² / AWG 24





MECHANICAL SPECIFICATION

Composition of conductor 28 x 0.10 mm / 28 x AWG 38 bare annealed copper, OFC standard Conductor insulation Ø 1.5 mm Red & Blue Conductor color 2 twisted cores 60 mm one turn, left hand Composition of core Spiral shield 85 x 0.10 mm, bare annealed copper, OFC standard Coverage > 90 % PVC with restricted Substance: Cadmium: <5PPM ("Cadmium free") Lead: <50 PPM Mercury: <2 PPM Overall jacket material Chromium: Not contained Hardness: 65Shore-A Black Jacket colour (other colours on request) Overall diameter Ø 5.9 mm tolerance: +/- 0.2 mm -5 °C to +70 °C -20 °C to +70 °C Working temperature - Mobile - Fixed - Standard cable print - Customer cable print on request Cable Printing

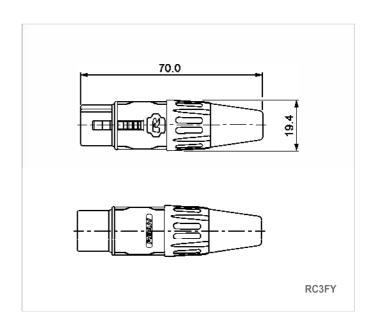
ELECTRICAL SPECIFICATION

Conductor DC resistance	≤ 80 <i>m</i> ∧/ <i>m</i> – 20 °C
Screen DC resistance	≤ 30 m _A / m - 20 °C
Insulation resistance	> 1 G_{\land} / km – 20 °C, 500 V_{DC}
Capacitance 1 Conductor to Conductor	≤ 65 pF / m – 1 KHz
Capacitance 2 Conductor to Screen	≤ 115 pF / m – 1 KHz
Test voltage: Conductor to Conductor	500 V eff – 50 Hz, 1 Minute
Test voltage: Conductor / Screen	1.000 V eff – 50 Hz, 1 Minute

XLR Male Cable Connectors

Y Series





FEATURES

- Rugged zinc diecast shell long lasting and reliable
- Unique cage type female contact increases conductivity
- Chuck type strain relief best cable retention, easy to assemble
- Rubber boot kink protection guarantees best cable protection and offers long cable life
- Robust latch locking provides secure connection

CONNECTOR

Туре No.	Description
RC3FY	XLR 3-pole female cable connector, nickel metal housing, silver plated contacts



TECHNICAL DATA

ELECTRICAL			IGHTS
Contactresistance	- initial	< 10 m∧	.ALLR
- after 1	'000 mating cycles	< 20 m∧	roup
Ground contact resistance		< 100 m∧	trik
Dielectric strength		> 1 kV dc	еМе
Insulation resistance	- initial	> 1 G∧	cofth
- at	fter damp heat test	> 0.1 G∧	demark

MECHANICAL	
Lifetime	> 1'000 mating cycles
Mating force	< 50 N
Locking force (pull out locked connector)	> 250 N
Withdrawalforce	< 20 N
Strain relief force (depending on cable O.D.)	> 100 N
Cable O.D. range	4.0 - 8.0 mm
Wiring type	Soldering
Max. wire size	2.5 mm² / AWG 14

MATERIAL	
Shell (housing)	Zinc diecast
Shell plating	Ag
Insert	Nylon
Contacts	Bronze
Contact plating	Tin-cerium
Latch lock	Zinc diecast / CK67 (spring)
Latch lock plating	Ni
Strain relief (chuck)	РОМ
Bushing	Nylon
Boot	Nylon

ENVIRONMENTAL	
Operating temperature	-20 °C to +70 °C
Protection class	IP 40
Solderability	Complies with IEC 68-2-20
Manufacturing standard	Complies with IEC 61076-2-103

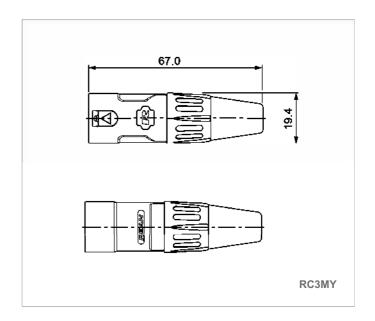
REAN

Data subject to change without prior

XLR Male Cable Connectors

Y Series





FEATURES

- Rugged zinc diecast shell long lasting and reliable
- Chuck type strain relief best cable retention, easy to assemble
- Rubber boot kink protection guarantees best cable protection and offers long cable life
- Robust latch locking provides secure connection

CONNECTOR

Type No.	Description
RC3MY	XLR 3-pole male cable connector, nickel metal housing, silver plated contacts



TECHNICAL DATA

ELECTRICAL		
Contactresistance	- initial	< 10 m∧
- after 1	'000 mating cycles	< 20 m∧
Ground contact resistance		< 100 m∧
Dielectric strength		> 1 kV dc
Insulation resistance	- initial	> 1 G∧
- a	fter damp heat test	> 0.1 G∧

MECHANICAL	
Lifetime	> 1'000 mating cycles
Mating force	< 50 N
Locking force (pull out locked connector)	> 250 N
Withdrawal force	< 20 N
Strain relief force (depending on cable O.D.)	> 100 N
Cable O.D. range	4.0 - 8.0 mm
Wiring type	Soldering
Max. wire size	2.5 mm² / AWG 14

MATERIAL	
Shell (housing)	Zinc diecast
Shell plating	Ag
Insert	Nylon
Contacts	Brass
Contact plating	Tin-ceriumd
Strain relief (chuck)	POM
Bushing	Nylon
Boot	Nylon

ENVIRONMENTAL	
Operating temperature	-20 °C to +70 °C
Protection class	IP 40
Solderability	Complies with IEC 68-2-20
Manufacturing standard	Complies with IEC 61076-2-103