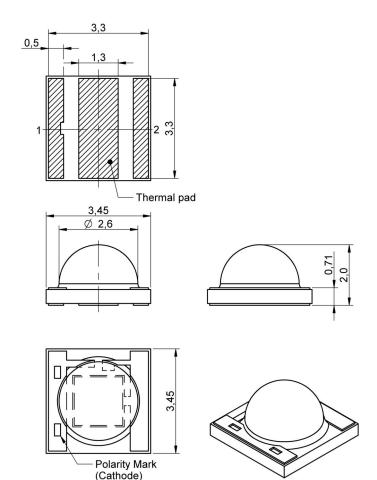
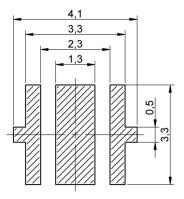
# A Dimensions: [mm]



# B Recommended land pattern: [mm]



Scale - 8:1

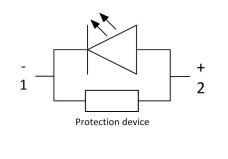
# D Absolute Maximum Ratings (Ambient Temperature 25°C):



Test condi-**Properties** Value Unit tions Power dissipation 2.52 W P<sub>Diss</sub> duty/10 **Peak Forward Current** @1kHz I<sub>F Peak</sub> 1000 **Continuous Forward Current** 700 mΑ **Reverse Voltage** 5 **V**Rev **ESD Threshold/ Human Body Modell** 8000 ٧  $V_{ESD}$ Absolute thermal resistance junction to solder point 8 K/W Rejs 150 °C Junction temperature

## C Schematic:

Scale - 8:1



#### **E General information:**

•Operating temperature: -40°C to +125°C

•Storage temperature (on tape & reel): -40°C to +125°C; 60% RH max.

Moisture Sensitivity Level (MSL): 2

# **Optical Properties:**

Dimensions are ±0.15 mm

Properties	Value					
Chip Technology	InGaN					
Emitting Color	Cool White					
Lens Type	Dome Lens Waterclear					

Projection 1.5 2015-06-24 SSt SSt Н0е 1.4 2015-03-23 1.3 SSt 2014-12-01 ZAn 2014-11-10 SSt 2014-07-18 SSt Н0е 1.0 SSt 2014-01-30 PLD eiSos@we-online.com DATE BY CHECKED

Würth Elektronik eiSos GmbH & Co. KG EMC & Inductive Solutions Max-Eyth-Str. 1 74638 Waldenburg Germany Tel. +49 (0) 79 42 945 - 0 www.we-online.com

DESCRIPTION

# **WL-SWTC SMD White Top View Ceramic LED**

Order.- No.

158353060



SIZE A4

This electronic component has been designed and developed for usage in general electronic equipment only. This product is not authorized for use in equipment only. This product is reasonably expected to cause severe personal injury or death, unless the parties have executed an agreement specifically governing such use. Moreover Würth Elektronik eiSos GmbH & Co KG products are neither designed nor intended for use in areas such as military, aerospace, aviation, nuclear control, strain control, strain control, strain control, strain control, strain control, strain control about the intent of such usage before the design-in stage. In addition, sufficient reliability evaluation checks for safety must be performed on every electronic component which is used in electrical circuits that require high safety and reliability functions or performance.

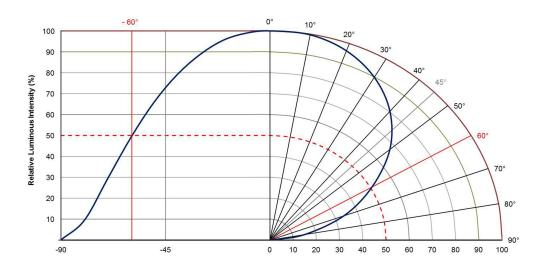
SIZE



# **D Electrical & Optical Properties:**

Properties	Test conditions			Value		Unit
			min.	typ.	max.	
Chromaticity coordinate X according to CIE 1931	350 mA	c <sub>X</sub>		0.3253		
Chromaticity coordinate Y according to CIE 1931	350 mA	c <sub>y</sub>		0.3392		
Luminous Flux	350 mA	Φ <sub>V</sub>	105	121		lm
Forward Voltage	350 mA	٧ <sub>F</sub>		3.2	3.6	V
Correlated Color Temperature	350 mA	CCT		6000		K
Color Rendering Index	350 mA	CRI		70		
Viewing Angle	350 mA	2 <b>θ</b> 50%		120		0

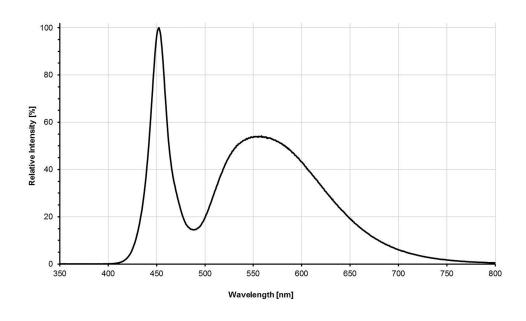
# **F1 Viewing Angle:**



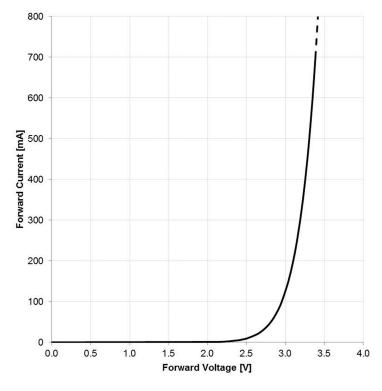
				Projection ,		DESCRIPTION		
1.5	2015-06-24	SSt	7An		184	WI SWITE SME	) White Top View Cerar	mio
1.4	2015-03-23	SSt	H0e	Würth Elektronik eiSos Gmbh	H & Co. KG	LED	wille top view ceral	IIIC
1.3	2014-12-01	SSt	ZAn	EMC & Inductive Solutions Max-Evth-Str. 1		LLD		
1.2	2014-11-10	SSt	ZAn	74638 Waldenburg		Order No.	COMPLIANT	SIZE
1.1	2014-07-18	SSt	H0e	Germany Tel. +49 (0) 79 42 945 - 0		450050000	ROHS&REACH HALOGENFREE	0121
1.0	2014-01-30	SSt	PLD	www.we-online.com eiSos@we-online.com		158353060		A4
REV	DATE	BY	CHECKED	OCCOSIO CHIIIC.COM		Size: 3535		



# F2 Spectral:



# F3 Forward Current vs. Forward Voltage:



				Projection ,
				-1-
1.5	2015-06-24	SSt	ZAn	9
1.4	2015-03-23	SSt	H0e	Würth Elektronik eiSos
1.3	2014-12-01	SSt	ZAn	EMC & Inductive Solution  Max-Evth-Str. 1
1.2	2014-11-10	SSt	ZAn	74638 Waldenburg
1.1	2014-07-18	SSt	H0e	Germany Tel. +49 (0) 79 42 945
1.0	2014-01-30	SSt	PLD	www.we-online.com eiSos@we-online.com
REV	DATE	BY	CHECKED	GIOOS®WG-OHIIIIG.COH



Würth Elektronik eiSos GmbH & Co. KG EMC & Inductive Solutions Max-Eyth-Str. 1 74638 Waldenburg Germany Tel. +49 (0) 79 42 945 - 0 www.we-online.com

DESCRIPTION

# **WL-SWTC SMD White Top View Ceramic LED**

Order.- No.

Size: 3535

158353060

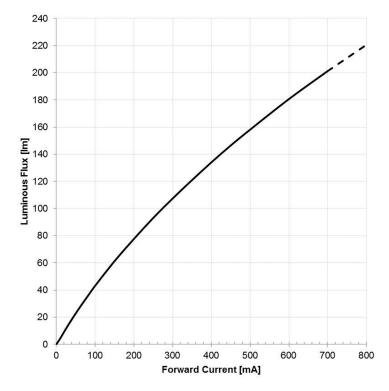
COMPLIANT RoHS&REACh HALOGENFREE

SIZE A4

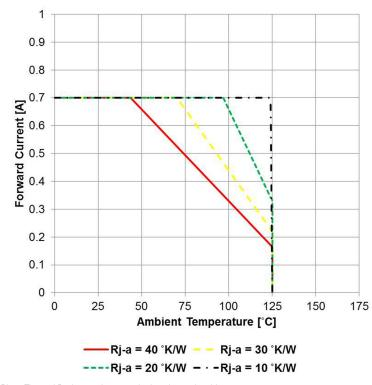
This electronic component has been designed and developed for usage in general electronic equipment only. This product is not authorized for use in equipment only. This product is reasonably expected to cause severe personal injury or death, unless the parties have executed an agreement specifically governing such use. Moreover Würth Elektronik eiSos GmbH & Co KG products are neither designed nor intended for use in areas such as military, aerospace, aviation, nuclear control, strip control), transportation (automotive control, train control, strip control), transportation (automotive control, train control, strip control), transportation (automotive control, train control, trai the design-in stage. In addition, sufficient reliability evaluation checks for safety must be performed on every electronic component which is used in electrical circuits that require high safety and reliability functions or performance.



# **F4 Luminous Intensity vs. Forward Current:**



# F5 Derating Curve:

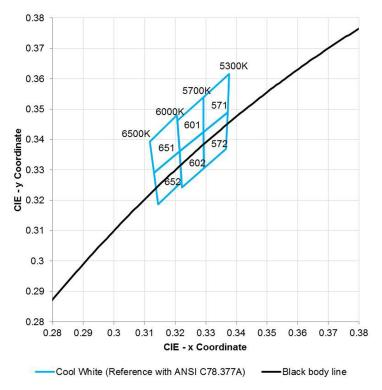


Rja = Thermal Resistance between the junction and ambient

				Projection ,		DESCRIPTION				
1.5	2015-06-24	SSt	ZAn			   WL-SWTC SMD	) White Top View Ceramic			
1.4	2015-03-23	SSt	H0e	Würth Elektronik eiSos Gmbl	H & Co. KG	LED				
1.3	2014-12-01	SSt	ZAn	EMC & Inductive Solutions Max-Eyth-Str. 1		LLD				
1.2	2014-11-10	SSt	ZAn	74638 Waldenburg		Order No.	COMPLIANT	SIZE		
1.1	2014-07-18	SSt	H0e	Germany Tel. +49 (0) 79 42 945 - 0		45005000	ROHS&REACH HALOGENFREE	OIZL		
1.0	2014-01-30	SSt	PLD	www.we-online.com eiSos@we-online.com		158353060	- MEGGENT NEE	A4		
REV	DATE	BY	CHECKED	CIOOSSWC OIIIIIC.COIII		Size: 3535				



# **F6 Chromaticity diagram:**



# **F6 Chromaticity Performance - Bin groups from**

5300K to 5700K	Сх	Су	5700K to 6000K	Сх	Су	6000K to 6500K	Сх	Су
571	0.3293	0.3424	601	0.3214	0.3362	651	0.3131	0.3290
	0.3292	0.3539		0.3207	0.3462		0.3117	0.3393
	0.3376	0.3616		0.3292	0.3539		0.3205	0.3481
	0.3371	0.3490		0.3293	0.3424		0.3214	0.3362
	0.3293	0.3424		0.3214	0.3362		0.3131	0.3290
572	0.3294	0.3306	602	0.3222	0.3243	652	0.3145	0.3187
	0.3293	0.3424		0.3214	0.3362		0.3131	0.3290
	0.3371	0.3490		0.3293	0.3424		0.3214	0.3362
	0.3366	0.3369		0.3294	0.3306		0.3221	0.3261
	0.3294	0.3306		0.3222	0.3243		0.3145	0.3187

				_
				F
1.5	2015-06-24	SSt	ZAn	
1.4	2015-03-23	SSt	H0e	,
1.3	2014-12-01	SSt	ZAn	
1.2	2014-11-10	SSt	ZAn	
1.1	2014-07-18	SSt	H0e	
1.0	2014-01-30	SSt	PLD	
REV	DATE	BY	CHECKED	



Würth Elektronik eiSos GmbH & Co. KG EMC & Inductive Solutions Max-Eyth-Str. 1 74638 Waldenburg Germany Tel. +49 (0) 79 42 945 - 0 www.we-online.com eiSos@we-online.com

	DESCRIPTION
--	-------------

# WL-SWTC SMD White Top View Ceramic LED

Order.- No.

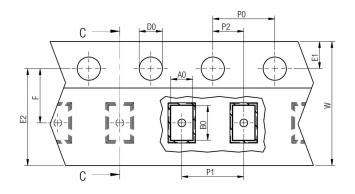
158353060

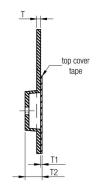


SIZE A4

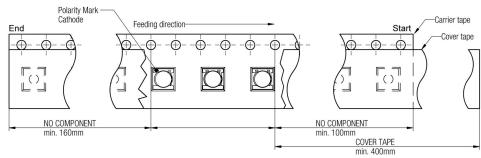
This electronic component has been designed and developed for usage in general electronic equipment only. This product is neasonably expected to cause severe personal injury or death, unless the parties have executed an agreement specifically governing such use.
Moreover Würth Elektronik eiSos GmbH & Co KG products are neither designed nor intended for use in areas such as military, aerospace, aviation, nuclear control, ship control), transportation signal, disaster prevention, medical, public information network etc.. Würth Elektronik eiSos GmbH & Co KG must be informed about the intent of such usage before the design-in stage. In addition, sufficient reliability evaluation checks for safety must be performed on every electronic component which is used in electrical circuits that require high safety and reliability functions or performance.

# **G Packaging Specification - Tape and Reel [mm]:**

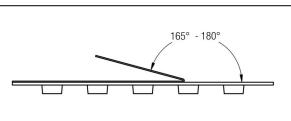




		Α0	В0	w	P1	T	T1	Т2	D0	E1	E2	F	P0	P2	Tape	Packaging Unit
	tolerance	typ.	typ.	+0,3 -0,1	± 0,1	± 0,1	max.	typ.	+0,1 -0,0	± 0,1	min.	± 0,05	± 0,1	± 0,05		
size	Ceramic 3535	3,80	3,80	12,00	8,00	0,25	0,10	2,20	1,50	1,75	10,25	5,50	4,00	2,00	Polystyrene	1000



Packaging is referred to the international standard IEC 60286 -3:2007



		Pull-of force
Tape width	12 mm	0,1 N - 1,3 N

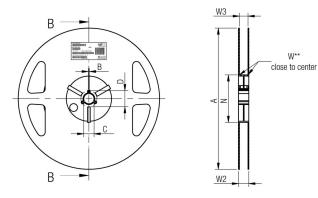
	1.5	2015-06-24	SSt	ZAn	
	1.4	2015-03-23	SSt	H0e	
	1.3	2014-12-01	SSt	ZAn	
	1.2	2014-11-10	SSt	ZAn	
	1.1	2014-07-18	SSt	H0e	
e N	1.0	2014-01-30	SSt	PLD	
_	REV	DATE	BY	CHECKED	



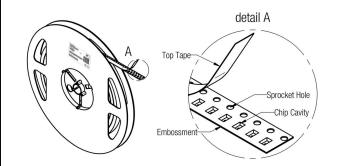
eiSos@we-online.com

Würth Elektronik eiSos GmbH & Co. KG EMC & Inductive Solutions Max-Eyth-Str. 1 74638 Waldenburg Germany Tel. +49 (0) 79 42 945 - 0 www.we-online.com

# WÜRTH ELEKTRONIK



			Α	В	С	D	N	W1	W2	W3	W3
	tolerance		± 2,0	min.	± 0,8	min.	min.	+ 1,5	max.	min.	max.
Tape width 12 mm		178,00	1,50	13,00	20,20	50,00	12,40	18,40	11,90	15,40	







Order.- No.

Size: 3535

158353060



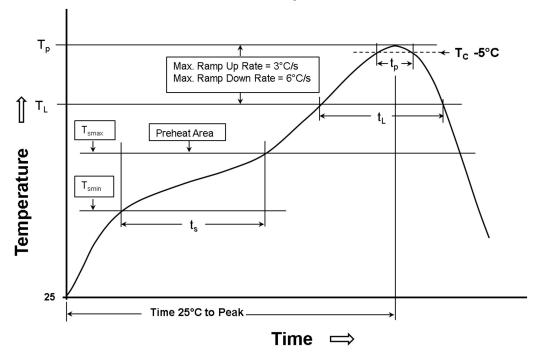
SIZE A4

This electronic component has been designed and developed for usage in general electronic equipment only. This product is not authorized for use in equipment where a higher safety standard and reliability standard and reliability standard and reliability standard and reliability standard is especially required or where a failure of the products are neither designed nor intended for use in areas such as military, aerospace, aviation, nuclear control, submarine, transportation signal, disaster prevention, medical, public information network etc.. Würth Elektronik eSos GmbH & Co KG must be informed about the intent of such usage before the design-in stage. In addition, sufficient reliability evaluation checks for safety must be performed on every electronic component which is used in electrical circuits that require high safety and reliability functions or performance.

# **H Soldering Specifications:**



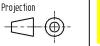
# **H1: Classification Reflow Profile for SMT components:**



### **H2: Classification Reflow Profile:**

Profile Feature	Pb-Free Assembly	
Preheat  - Temperature Min (T <sub>smin</sub> )  - Temperature Max (T <sub>smax</sub> )  - Time (t <sub>s</sub> ) from (T <sub>smin</sub> to T <sub>smax</sub> )	150°C 200°C 120 seconds max.	
Ramp-up rate (T <sub>L</sub> to T <sub>P</sub> )	3°C/ second max.	
Liquidous temperature ( $T_L$ ) Time ( $t_L$ ) maintained above $T_L$	217°C 60 seconds max.	
Peak package body temperature (Tp)	250°C max.	
Time within 5°C of actual peak temperature (tp)	10 seconds max.	
Ramp-down rate (T <sub>P</sub> to T <sub>L</sub> )	6°C/ second max.	
Time 25°C to peak temperature	220 seconds max.	
Applied cycles	2 cycles max.	

				Projection ,
				1-1-6
1.5	2015-06-24	SSt	ZAn	
1.4	2015-03-23	SSt	H0e	Würth Elektronik eiSos
1.3	2014-12-01	SSt	ZAn	EMC & Inductive Soluti Max-Eyth-Str. 1
1.2	2014-11-10	SSt	ZAn	74638 Waldenburg
1.1	2014-07-18	SSt	H0e	Germany Tel. +49 (0) 79 42 94
1.0	2014-01-30	SSt	PLD	www.we-online.com eiSos@we-online.com
RFV	DATE	RY	CHECKED	01003@W6-0111116.C0111



Würth Elektronik eiSos GmbH & Co. KG EMC & Inductive Solutions Max-Eyth-Str. 1 74638 Waldenburg Germany Tel. +49 (0) 79 42 945 - 0 www.we-online.com

J
J

# **WL-SWTC SMD White Top View Ceramic LED**

Order.- No.

Size: 3535

158353060



SIZE A4

This electronic component has been designed and developed for usage in general electronic equipment only. This product is not authorized for use in equipment only. This product is reasonably expected to cause severe personal injury or death, unless the parties have executed an agreement specifically governing such use. Moreover Würth Elektronik eiSos GmbH & Co KG products are neither designed nor intended for use in areas such as military, aerospace, aviation, nuclear control, strip control), transportation (automotive control, train control, strip control), transportation (automotive control, train control, strip control), transportation (automotive control, train control, trai the design-in stage. In addition, sufficient reliability evaluation checks for safety must be performed on every electronic component which is used in electrical circuits that require high safety and reliability functions or performance.

# **I Cautions and Warnings:**

# The following conditions apply to all goods within the product series of WL-SWTC of Würth Elektronik eiSos GmbH & Co. KG:

#### General:

All recommendations according to the general technical specifications of the data sheet have to be complied with.

The usage and operation of the product within ambient conditions, which probably alloy or harm the component surface, has to be avoided.

If the product is potted in customer applications, the potting material might shrink during and after hardening. The product is exposed to the pressure of the potting material with the effect that the LED body, pins or termination is possibly damaged by this pressure and so the electrical as well as the mechanical characteristics are endangered to be affected. After the potting material is cured, the LED body, pins or termination of the product have to be checked if any reduced electrical or mechanical functions or destructions have occurred.

The responsibility for the applicability of customer specific products and use in a particular customer design is always within the authority of the customer. All technical specifications for standard products do also apply to customer specific products.

Washing varnish agent that is used during the production to clean the customer application might damage or change the characteristics of the LED body, pins or termination. The washing varnish agent could have a negative effect on the long term function of the product.

Direct mechanical impact to the product shall be prevented as the material of the LED body, pins or termination could flake or in the worst case it could break.

The standard deliveries include values in the range and limitation as defined in the Electrical & Optical Properties specified in the datasheet. On each reel, only one bin is sorted and taped. The bin is defined on intensity, chromaticity coordinate or wavelength and forward voltage. In order to ensure highest availability, the reel binning of standard deliveries can vary. A single bin cannot be ordered. Please contact us in advance, if you need a particular bin sorting before placing your order to clarify the lead time, MOQ and pricing.



#### Product specific:

Follow all instructions mentioned in the data sheet, especially:

- The soldering profile has to be complied with according to the technical reflow/ or wave soldering specification, otherwise this will void the
  warranty.
- •All products shall be used before the end of the period of 12 months based on the product date code, if not a 100% solderability can't be ensured.
- Violation of the technical product specifications such as exceeding the absolute maximum ratings will void the warranty.
- •It is also recommended to return the LEDs to the original moisture proof bag and reseal the moisture proof bag again.
- Certain LED surfaces consist of soft material. Pressure on the top surface has to be handeled carefully to prevent negative influence to the
  function and reliability of the LEDs.
- •ESD prevention methods need to be applicated for manual handling and processing by machinery.
- Resistors for protection are obligatory.
- Luminaires in operation could harm human vision or skin on a photo-biological level, therefore direct light impact has to be avoided. All
  products are additionally certified as risk groups 0 to 2 according to DIN EN 62471:2008

Projecti				
<u></u>				
	ZAn	SSt	2015-06-24	1.5
Würth E	H0e	SSt	2015-03-23	1.4
EMC & I Max-Eyt	ZAn	SSt	2014-12-01	1.3
74638 V	ZAn	SSt	2014-11-10	1.2
Germany Tel. +49	H0e	SSt	2014-07-18	1.1
www.we	PLD	SSt	2014-01-30	1.0
0.003@1	CHECKED	BY	DATE	REV



Würth Elektronik eiSos GmbH & Co. KG EMC & Inductive Solutions Max-Eyth-Str. 1 74638 Waldenburg Germany Tel. +49 (0) 79 42 945 - 0 www.we-online.com eiSos@we-online.com DESCRIPTION

# WL-SWTC SMD White Top View Ceramic LED

Order.- No.

158353060



SIZE A4

This electronic component has been designed and developed for usage in general electronic equipment only. This product is neasonably expected to cause severe personal injury or death, unless the parties have executed an agreement specifically governing such use.
Moreover Würth Elektronik eiSos GmbH & Co KG products are neither designed nor intended for use in areas such as military, aerospace, aviation, nuclear control, ship control), transportation signal, disaster prevention, medical, public information network etc.. Würth Elektronik eiSos GmbH & Co KG must be informed about the intent of such usage before the design-in stage. In addition, sufficient reliability evaluation checks for safety must be performed on every electronic component which is used in electrical circuits that require high safety and reliability functions or performance.

## **J Important Notes:**

#### The following conditions apply to all goods within the product range of Würth Elektronik eiSos GmbH & Co. KG:

#### 1. General Customer Responsibility

Some goods within the product range of Würth Elektronik eiSos GmbH & Co. KG contain statements regarding general suitability for certain application areas. These statements about suitability are based on our knowledge and experience of typical requirements concerning the areas, serve as general guidance and cannot be estimated as binding statements about the suitability for a customer application. The responsibility for the applicability and use in a particular customer design is always solely within the authority of the customer. Due to this fact it is up to the customer to evaluate, where appropriate to investigate and decide whether the device with the specific product characteristics described in the product specification is valid and suitable for the respective customer application or not.

#### 2. Customer Responsibility related to Specific, in particular Safety-Relevant Applications

It has to be clearly pointed out that the possibility of a malfunction of electronic components or failure before the end of the usual lifetime cannot be completely eliminated in the current state of the art, even if the products are operated within the range of the specifications.

In certain customer applications requiring a very high level of safety and especially in customer applications in which the malfunction or failure of an electronic component could endanger human life or health it must be ensured by most advanced technological aid of suitable design of the customer application that no injury or damage is caused to third parties in the event of malfunction or failure of an electronic component.

Therefore, customer is cautioned to verify that data sheets are current before placing orders. The current data sheets can be downloaded at www.we-online.com.

#### 3. Best Care and Attention

Any product-specific notes, cautions and warnings must be strictly observed. Any disregard will result in the loss of warranty.

#### 4. Customer Support for Product Specifications

Some products within the product range may contain substances which are subject to restrictions in certain jurisdictions in order to serve specific technical requirements. Necessary information is available on request. In this case the field sales engineer or the internal sales person in charge should be contacted who will be happy to support in this matter.

#### 5. Product R&D

Due to constant product improvement product specifications may change from time to time. As a standard reporting procedure of the Product Change Notification (PCN) according to the JEDEC-Standard inform about minor and major changes. In case of further gueries regarding the PCN, the field sales engineer or the internal sales person in charge should be contacted. The basic responsibility of the customer as per Section 1 and 2 remains unaffected.



#### 6. Product Life Cycle

Due to technical progress and economical evaluation we also reserve the right to discontinue production and delivery of products. As a standard reporting procedure of the Product Termination Notification (PTN) according to the JEDEC-Standard we will inform at an early stage about inevitable product discontinuance. According to this we cannot guarantee that all products within our product range will always be available. Therefore it needs to be verified with the field sales engineer or the internal sales person in charge about the current product availability expectancy before or when the product for application design-in disposal is considered.

The approach named above does not apply in the case of individual agreements deviating from the foregoing for customer-specific products.

#### 7. Property Rights

All the rights for contractual products produced by Würth Elektronik eiSos GmbH & Co. KG on the basis of ideas, development contracts as well as models or templates that are subject to copyright, patent or commercial protection supplied to the customer will remain with Würth Flektronik eiSos GmbH & Co. KG.

Würth Elektronik eiSos GmbH & Co. KG does not warrant or represent that any license, either expressed or implied, is granted under any patent right, copyright, mask work right, or other intellectual property right relating to any combination, application, or process in which Würth Elektronik eiSos GmbH & Co. KG components or services are used.

#### 8. General Terms and Conditions

Unless otherwise agreed in individual contracts, all orders are subject to the current version of the "General Terms and Conditions of Würth Elektronik eiSos Group", last version available at www.we-online.com.

				_
1.5	2015-06-24	SSt	ZAn	
1.4	2015-03-23	SSt	H0e	,
1.3	2014-12-01	SSt	ZAn	
1.2	2014-11-10	SSt	ZAn	
1.1	2014-07-18	SSt	H0e	
1.0	2014-01-30	SSt	PLD	
REV	DATE	BY	CHECKED	'





Würth Elektronik eiSos GmbH & Co. KG FMC & Inductive Solutions Max-Eyth-Str. 1 74638 Waldenburg Germany Tel. +49 (0) 79 42 945 - 0 www.we-online.com eiSos@we-online.com

# **WL-SWTC SMD White Top View Ceramic** LED

Order.- No.

Size: 3535

158353060



SIZE Α4

This electronic component has been designed and developed for usage in general electronic equipment only. This product is not authorized for use in equipment where a higher safety standard and reliability standard is especially required or where a failure of the product is reasonably expected to cause severe personal injury or death, unless the parties have executed an agreement specifically governing such use Moreover Würth Elektronik eiSos GmbH & Co KG products are neither designed nor intended for use in areas such as military, aerospace, aviation, nuclear control, train control, ship control), transportation signal, disaster prevention, medical, public information network etc.. Würth Elektronik eiSos GmbH & Co KG must be informed about the intent of such usage before the design-in stage. In addition, sufficient reliability evaluation checks for safety must be performed on every electronic component which is used in electrical circuits that require high safety and reliability functions or performance.