# **SIEMENS**

Data sheet 3RW40 47-1BB04



SIRIUS SOFT STARTER, S3, 106A, 55KW/400V, 40 DEGR., AC 200-480V, AC/DC 24V, SCREW TERMINALS

General technical data:		
product brand name		SIRIUS
Product feature		
<ul> <li>integrated bypass contact system</li> </ul>		Yes
Thyristors		Yes
Product function		
<ul> <li>Intrinsic device protection</li> </ul>		Yes
<ul> <li>motor overload protection</li> </ul>		Yes
<ul> <li>Evaluation of thermistor motor protection</li> </ul>		No
External reset		Yes
<ul> <li>Adjustable current limitation</li> </ul>		Yes
• inside-delta circuit		No
Product component Motor brake output		No
Equipment marking acc. to DIN EN 61346-2		Q
Equipment marking acc. to DIN 40719 extended according to IEC 204-2 acc. to IEC 750		G

Power Electronics:		
Product designation		soft starters for standard applications
Operating current		
• at 40 °C Rated value	Α	106
• at 50 °C Rated value	Α	98
• at 60 °C Rated value	Α	90
Mechanical power output for three-phase motors		
● at 230 V		

<ul> <li>— at standard circuit at 40 °C Rated value</li> </ul>	W	30 000
● at 400 V		
— at standard circuit at 40 °C Rated value	W	55 000
yielded mechanical performance [hp] for three-phase	metric	30
AC motor at 200/208 V at standard circuit at 50 °C	hp	
Rated value		
Operating frequency Rated value	Hz	50 60
Relative negative tolerance of the operating	%	-10
frequency		
Relative positive tolerance of the operating frequency	%	10
Operating voltage at standard circuit Rated value	V	200 480
Relative negative tolerance of the operating voltage	%	-15
at standard circuit		
Relative positive tolerance of the operating voltage at	%	10
standard circuit		
Minimum load in % of I_M	%	20
Adjustable motor current for motor overload	Α	46
protection minimum rated value		
Continuous operating current in % of I_e at 40 °C	%	115
Active power loss at operating current at 40 °C during	W	21
operation typical		
Control alastranias		
Control electronics:		

Control electronics:		
Type of voltage of the control supply voltage		AC/DC
Control supply voltage frequency 1 Rated value	Hz	50
Control supply voltage frequency 2 Rated value	Hz	60
Relative negative tolerance of the control supply voltage frequency	%	-10
Relative positive tolerance of the control supply voltage frequency	%	10
Control supply voltage 1 with AC		
● at 50 Hz Rated value	V	24
• at 60 Hz Rated value	V	24
Relative negative tolerance of the control supply voltage with AC at 60 Hz	%	-20
Relative positive tolerance of the control supply voltage with AC at 60 Hz	%	20
Control supply voltage 1 for DC Rated value	V	24
Relative negative tolerance of the control supply voltage for DC	%	-20
Relative positive tolerance of the control supply voltage for DC	%	20
Display version for fault signal		red

Mechanical data:		
Size of engine control device	S3	

Width	mm	70
Height	mm	170
Depth	mm	190
Mounting type		screw and snap-on mounting
mounting position		With additional fan: With vertical mounting surface +/90° rotatable, with vertical mounting surface +/- 22.5° tiltable to the front and back Without additional fan: With vertical mounting surface +/-10° rotatable, with vertical mounting surface +/- 10° t
Required spacing with side-by-side mounting		
• upwards	mm	60
• at the side	mm	30
• downwards	mm	40
Installation altitude at height above sea level	m	5 000
Cable length maximum	m	300
Number of poles for main current circuit		3
Connections/ Terminals:		
Type of electrical connection		
for main current circuit		screw-type terminals
for auxiliary and control current circuit		screw-type terminals
Number of NC contacts for auxiliary contacts		0
Number of NO contacts for auxiliary contacts		2
Number of CO contacts for auxiliary contacts		1
Type of connectable conductor cross-section for main contacts for box terminal using the front clamping point		
• solid		2x (2.5 16 mm²)
finely stranded with core end processing		2.5 35 mm²
• stranded		4 70 mm²
Type of connectable conductor cross-section for		
main contacts for box terminal using the back clamping point		
• solid		2x (2.5 16 mm²)
• finely stranded with core end processing		2.5 50 mm²
• stranded		10 70 mm²
Type of connectable conductor cross-section for		

points

• solid

stranded

main contacts for box terminal using both clamping

• finely stranded with core end processing

Type of connectable conductor cross-section for AWG conductors for main contacts for box terminal

• using the back clamping point

2x (2.5 ... 16 mm²)

2x (2.5 ... 35 mm²)

2x (10 ... 50 mm²)

2x (10 ... 1/0)

<ul> <li>using the front clamping point</li> </ul>		2x (10 1/0)
using both clamping points		10 2/0
Type of connectable conductor cross-section for DIN cable lug for main contacts		
finely stranded		2 x (10 50 mm²)
• stranded		2x (10 70 mm²)
Type of connectable conductor cross-section for auxiliary contacts		
• solid		2x (0.5 2.5 mm²)
<ul> <li>finely stranded with core end processing</li> </ul>		2x (0.5 1.5 mm²)
Type of connectable conductor cross-section for AWG conductors		
• for main contacts		2x (7 1/0)
• for auxiliary contacts		2x (20 14)
• for auxiliary contacts finely stranded with core		2x (20 16)
end processing		
Ambient conditions:		
Ambient temperature		
<ul><li>during operation</li></ul>	°C	-25 +60
during storage	°C	-40 +80
Derating temperature	°C	40
Protection class IP		IP00
Certificates/ approvals:		

### **General Product Approval**

**EMC** 

For use in hazardous locations













### **Test Certificates**

## **Shipping Approval**

Special Test Certificate Type Test
Certificates/Test
Report









### other

Environmental Declaration of Confirmations Conformity

UL/CSA ratings:		
yielded mechanical performance [hp] for three-phase		
AC motor		
● at 220/230 V		
— at standard circuit at 50 °C Rated value	metric hp	30
● at 460/480 V		
— at standard circuit at 50 °C Rated value	metric hp	75
Contact rating of the auxiliary contacts acc. to UL		B300 / R300

#### Further information

Information- and Downloadcenter (Catalogs, Brochures,...)

http://www.siemens.com/industrial-controls/catalogs

Industry Mall (Online ordering system)

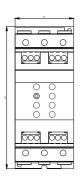
http://www.siemens.com/industrymall

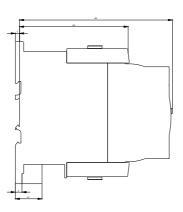
Cax online generator

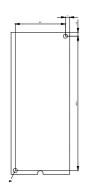
 $\underline{\text{http://support.automation.siemens.com/WW/CAXorder/default.aspx?lang=en\&mlfb=3RW40471BB04}\\$ 

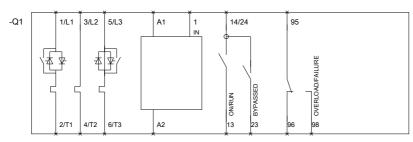
Service&Support (Manuals, Certificates, Characteristics, FAQs,...) http://support.automation.siemens.com/WW/view/en/3RW40471BB04/all

Image database (product images, 2D dimension drawings, 3D models, device circuit diagrams, EPLAN macros, ...) <a href="http://www.automation.siemens.com/bilddb/index.aspx?attID9=3RW40471BB04&lang=en">http://www.automation.siemens.com/bilddb/index.aspx?attID9=3RW40471BB04&lang=en</a>









**last modified:** 15.01.2015