SIEMENS

Data sheet

3VA1163-6ED46-0AA0



CIRCUIT BREAKER 3VA1 IEC FRAME 160 BREAKING CAPACITY CLASS H ICU=70KA @ 415 V 4-POLE, LINE PROTECTION TM210, FTFM, IN=63A OVERLOAD PROTECTION IR=63A FIXED SHORT CIRCUIT PROTECTION II=10 X IN NEUTRAL UNPROTECTED CABLE CONNECTION

Figure similar

Model						
product brand name		SENTRON				
Product designation		Molded case circuit breaker				
Design of the product		Line protection				
Product variations		General Applications				
Ground fault monitoring version		Without				
Design of the auxiliary release		Without auxiliary release				
Design of the auxiliary switch		Without				
Design of the operating mechanism		toggle handle				
Type of the driving mechanism / motor drive		No				
Design of the overcurrent release		TM210				
General technical data	General technical data					
Number of poles		4				
Trip class / of the L-trip / with I2t characteristic / initial value		1				
Trip class / of the L-trip / with I2t characteristic / Full- scale value		1				
Electrical endurance (switching cycles)						
• at AC-1 / at 380/415 V / at 50/60 Hz		8 000				
circuit-breaker / Design		3VA				
Mechanical service life (switching cycles) / typical		15 000				
Voltage						
Insulation voltage / Rated value	V	800				
Protection class						

Protection class IP		IP40
Protection class IP / on the front	-	IP40
Protective function of the overcurrent release	-	LI
Quitching consoit.	_	
Switching capacity Switching capacity class of the circuit breaker	-	Н
Dissipation		
Active power loss	14/	47.0
• maximum	W	17.3
Electricity		
Continuous current / Rated value / maximum	А	160
Continuous current / Rated value	А	63
Adjustable response value current		
 of the current-dependent overload release / Full-scale value 	A	1
 of the instantaneous short-circuit release / initial value 	A	10
Main circuit		
Operating voltage		
 with AC / at 50/60 Hz / Rated value 	V	690
 for DC / Rated value 	V	600
Operating current		
• at 40 °C / Rated value	А	63
• at 50 °C / Rated value	А	63
● at 55 °C / Rated value	А	62
• at 60 °C / Rated value	А	61
• at 65 °C / Rated value	А	60
• at 70 °C / Rated value	А	58
Auxiliary circuit		
Number of CO contacts / for auxiliary contacts		0
Suitability		
Suitability for use		system protection
Adjustable parameters		
Adjustable response value current		
 of I-trip / Full-scale value 	А	10
 for N-conductor protection / initial value 	А	0
 for N-conductor protection / Full-scale value 	А	0
Adjustable response value current / of the current- dependent overload release / initial value	A	1
Product details		
Product component		

Trip indicator		No
• display		No
Voltage trigger		No
 undervoltage release 		No
 undervoltage release with leading contact 		No
Product property		
 for neutral conductors / upgradeable/retrofittable / Short-circuit and overload proof 		No
Product expansion / optional / motor drive		Yes
Product function		
Product function		
 Intrinsic device protection 		Yes
 communication function 		No
 Phase failure detection 		No
 other measurement function 		No
Accessories		
Manufacturer article number / of the supplied basic	_	3VA1163-6ED46-0AA0
switch		
Short circuit		
Operational short-circuit current breaking capacity (Ics)		
• at 240 V / Rated value	kA	100
• at 415 V / Rated value	kA	70
• at 440 V / Rated value	kA	36
• at 500 V / Rated value	kA	15
• at 690 V / Rated value	kA	5
Maximum short-circuit current breaking capacity (Icu)	-	
• at 240 V / Rated value	kA	100
• at 415 V / Rated value	kA	70
• at 440 V / Rated value	kA	36
• at 500 V / Rated value	kA	20
• at 690 V / Rated value	kA	10
Short-circuit current making capacity (Icm)		
• at 240 V / Rated value	kA	220
• at 415 V / Rated value	kA	154
• at 690 V / Rated value	kA	17
Connections		
Arrangement of electrical connectors / for main		Front terminal
current circuit		

Type of connectable conductor cross-section

• of the round co	onductor terminal / str	randed		1 x (1.5 - 70 mm²)	
Type of electrical co	nnection / for main cu	urrent circuit		Box terminal	
Mechanical Design					
Height			mm	130	
Width			mm	101.6	
Depth			mm	70	
Mounting type				fixed mounting	
Environmental conc	litions				
Ambient temperature	e				
 during operation 	on / minimum		°C	-25	
 during operation 	on / maximum		°C	70	
 during storage 	/ minimum		°C	-40	
 during storage 	 during storage / maximum 		°C	80	
Certificates					
Equipment marking					
 acc. to DIN EN 	l 61346-2			Q	
 acc. to DIN EN 	V 81346-2			Q	
General Product Approval	EMC	Declaration Conformity		pping Approval	other
EHC	other	EG-Konf.			other

Further information

Information- and Downloadcenter (Catalogs, Brochures,...) http://www.siemens.com/lowvoltage/catalogs

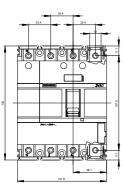
Industry Mall (Online ordering system) https://eb.automation.siemens.com/mall/en/WW/Catalog/Product/3VA11636ED460AA0

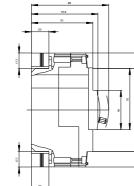
Service&Support (Manuals, Certificates, Characteristics, FAQs,...) http://support.automation.siemens.com/WW/view/en/3VA11636ED460AA0/all

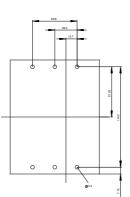
Image database (product images, 2D dimension drawings, 3D models, device circuit diagrams, ...) http://www.automation.siemens.com/bilddb/cax_en.aspx?mlfb=3VA11636ED460AA0

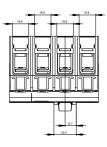
CAx-Online-Generator http://www.siemens.com/cax

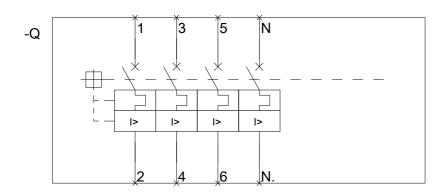
Tender specifications http://ausschreibungstexte.siemens.com/tiplv











last modified:

11.03.2015