Vishay Spectrol



RoHS COMPLIANT

Throttle Position Sensor in Hall Effect Technology Hollow and D-Shaft Versions



FEATURES

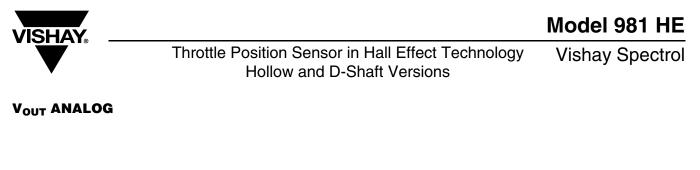
- Accurate linearity down to: ± 0.5 %
- Easy mounting principle
- Non contacting technology: Hall effect
- Model dedicated to all applications in harsh environments
- Spring loaded types available

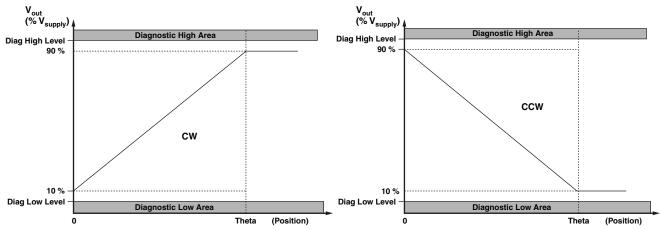
ELECTRICAL SPECIFICATIONS					
PARAMETER	STANDARD	SPECIAL			
Electrical Angle	90°, 120°, 180°, 270°, 360°	Any other angle upon request			
Linearity	± 1 %	± 0.5 %			
Supply Voltage	5 V _{DC} ± 10 %	Other upon request			
Supply Current	10 mA typical/16 mA max. 16 mA for PWM				
Output Signal	Analog ratiometric 10 % to 90 % of V _{supply} or PWM 1 kHz, 10 % to 90 % duty cycle Other upon request				
Over Voltage Protection	+ 20 V _{DC}				
Reverse Voltage Protection	- 10 V _{DC}				
Load Resistance Recommended	Min. 1 k Ω for analog output and PWM output				
Hysteresis Static (D-Shaft Version)	< 0.3°				

MECHANICAL SPECIFICATIONS					
PARAMETER					
Mechanical travel	360° continuous, stops upon request: 124° ± 3°				
Bearing type	Sleeve bearing				
Standard	IP 50; other on request				
Weight	19 g ± 2 g Hollow shaft model/22 g ± 2 g D-Shaft model				

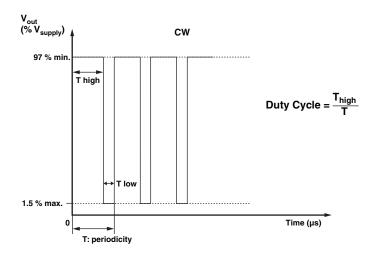
ORDERING INFORMATION/DESCRIPTION									
981HE	0	Α	1	w	Α	1F16	XXXX	BO 10	e1
MODEL	FEATURES	LINEARITY	ELECTRICAL ANGLE	OUTPUT TYPE	OUTPUT SIGNAL	SHAFT TYPE	SPECIAL REQUEST	PACKAGING	LEAD FINISH
and ar 1: Mecha 2: Spring	nuous rotation ntirotation pin anical stops return CW return CCW		1: 90° 2: 180° 3: 270° 4: 360° 5: 120° 9: Other angles	W: Wires Z: Custom	C: PWM CW D: PWM CCW Z: Other output	1: 6.35 mm 9: Special P: Plain F: Flatted S: Slotted Z: Other type		Box of 10 pieces	
					8H00	t length from n) Hollow shaft I Hollow D-Sha	0	(Standard: 16 mr	n)

SAP PART NUMBERING GUIDELINES							
981HE	1	В	9	Z	С	8H01	XXXX
MODEL	MECHANICAL FEATURES	LINEARITY	ELECTRICAL ANGLE	OUTPUT TYPE	OUTPUT SIGNAL	SHAFT TYPE	SPECIAL REQUEST





V_{OUT} PWM

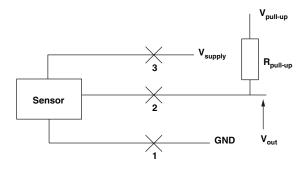


Vishay Spectrol

Throttle Position Sensor in Hall Effect Technology Hollow and D-Shaft Versions



DIAGNOSTIC MODES					
FAILURE	V _{out} Analog R _{pull-up}	V _{out} Analog R _{pull-down}	$V_{out} PWM$ $R_{pull-up} = 1 k\Omega$ $V_{pull-up} = V_{supply} = 5 V$		
1: Broken GND	Diagnostic high area	Diagnostic low area	> 97 % V _{supply} without modulation		
2: Broken V _{out}	Diagnostic high area	Diagnostic low area	> 97 % V _{supply} without modulation		
3: Broken V _{supply}	Diagnostic high area	Diagnostic low area	> 97 % V _{supply} without modulation		
Over Voltage V _{supply} > 7 V	Diagnostic high area	Diagnostic low area	> 97 % V _{supply} without modulation		
Under Voltage V _{supply} < 2.7 V	Diagnostic high area	Diagnostic low area	> 97 % V _{supply} without modulation		



 $V_{pull-up}$ can be independent to V_{supply}

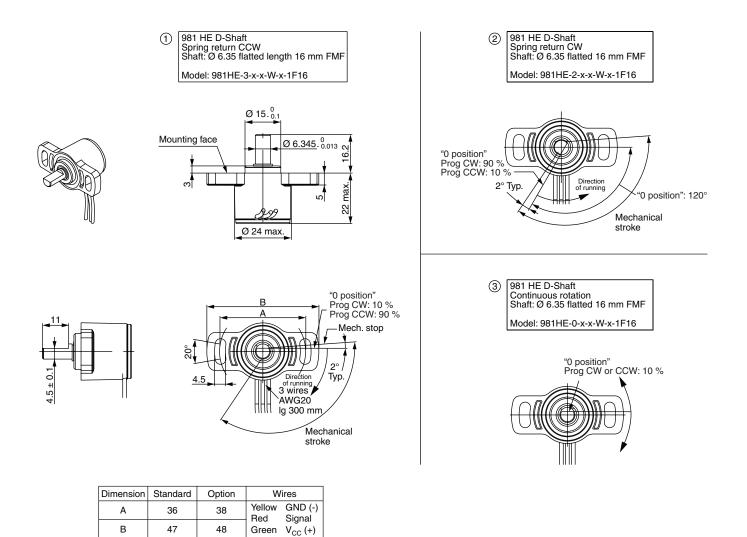
ENVIRONMENTAL SPECIFICATIONS				
Vibrations	20 G from 10 Hz to 2000 Hz, EN 60068-2-6			
Shocks	3 shocks/axis; 50 G half a sine 11 ms, EN 60068-2-7			
Operating Temperature Range	- 45 °C; + 125 °C			
Life (in cycles)	> 5M for hollow shaft model/> 10M for D-Shaft model			
Rotational Speed (max.)	120 rpm			
Immunity to Radiated Electromagnetic Disturbances	200 V/m 150 kHz/1 GHz, IEC 62132-2 Part 2 (Level A)			
Immunity to Power Frequency Magnetic Field	200 A/m 50 Hz/60 Hz, EN 61000-4-8 (Level A)			
Radiated Electromagnetic Emissions	30 MHz/1 GHz < 30 dBµV/m, EN 61000-6-4 (Level A)			
Electrostatic Discharges	Contact discharges: ± 8 kV Air discharges: ± 15 kV, EN 61000-4-2			
Materials				
Housing	Thermoplastic housing			
Shaft	Stainless steel			
Output	3 lead wires			



Throttle Position Sensor in Hall Effect Technology Hollow and D-Shaft Versions Vishay Spectrol

DIMENSIONS in millimeters

VARIOUS POSSIBLE TYPES OF MODEL 981 HE IN D-SHAFT VERSION



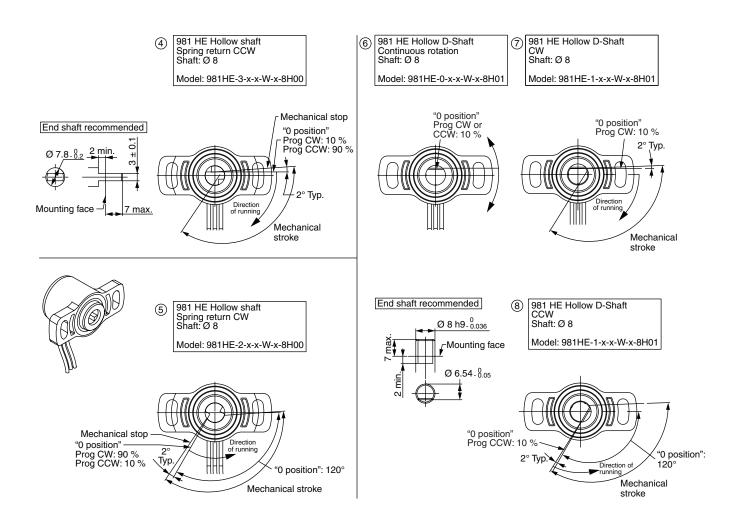
Vishay Spectrol

Throttle Position Sensor in Hall Effect Technology Hollow and D-Shaft Versions



DIMENSIONS in millimeters

VARIOUS POSSIBLE TYPES OF MODEL 981 HE IN HOLLOW SHAFT VERSION





Vishay

Disclaimer

All product specifications and data are subject to change without notice.

Vishay Intertechnology, Inc., its affiliates, agents, and employees, and all persons acting on its or their behalf (collectively, "Vishay"), disclaim any and all liability for any errors, inaccuracies or incompleteness contained herein or in any other disclosure relating to any product.

Vishay disclaims any and all liability arising out of the use or application of any product described herein or of any information provided herein to the maximum extent permitted by law. The product specifications do not expand or otherwise modify Vishay's terms and conditions of purchase, including but not limited to the warranty expressed therein, which apply to these products.

No license, express or implied, by estoppel or otherwise, to any intellectual property rights is granted by this document or by any conduct of Vishay.

The products shown herein are not designed for use in medical, life-saving, or life-sustaining applications unless otherwise expressly indicated. Customers using or selling Vishay products not expressly indicated for use in such applications do so entirely at their own risk and agree to fully indemnify Vishay for any damages arising or resulting from such use or sale. Please contact authorized Vishay personnel to obtain written terms and conditions regarding products designed for such applications.

Product names and markings noted herein may be trademarks of their respective owners.