SIEMENS

Data sheet 3RW30 46-1BB04



SIRIUS SOFT STARTER, SIZE S3, 80A, 45KW/400V, 40 DEGREES, 200-480V AC, 24V AC/DC, SCREW TERMINALS

General technical data:			
product brand name	SIRIUS		
Product feature			
 integrated bypass contact system 	Yes		
Thyristors	Yes		
Product function			
 Intrinsic device protection 	No		
 motor overload protection 	No		
 Evaluation of thermistor motor protection 	No		
External reset	No		
 Adjustable current limitation 	No		
• inside-delta circuit	No		
Product component Motor brake output	No		
Equipment marking acc. to DIN EN 61346-2	Q		
Equipment marking acc. to DIN 40719 extended according to IEC 204-2 acc. to IEC 750	G		

Power Electronics:			
Product designation		soft starters for standard applications	
Operating current			
• at 40 °C Rated value	Α	80	
● at 50 °C Rated value	Α	73	
● at 60 °C Rated value	Α	66	
Mechanical power output for three-phase motors			
● at 230 V			

	14/	00.000
— at standard circuit at 40 °C Rated value	W	22 000
● at 400 V		
 at standard circuit at 40 °C Rated value 	W	45 000
yielded mechanical performance [hp] for three-phase	metric	20
AC motor at 200/208 V at standard circuit at 50 °C	hp	
Rated value		
Operating frequency Rated value	Hz	50 60
Relative negative tolerance of the operating	%	-10
frequency		
Relative positive tolerance of the operating frequency	%	10
Operating voltage at standard circuit Rated value	V	200 480
Relative negative tolerance of the operating voltage	%	-15
at standard circuit		
Relative positive tolerance of the operating voltage at	%	10
standard circuit		
Minimum load in % of I_M	%	10
Continuous operating current in % of I_e at 40 °C	%	115
Active power loss at operating current at 40 °C during	W	12
operation typical		
Control electronics:		
Type of voltage of the control supply voltage		AC/DC
Control supply voltage frequency 1 Rated value	Hz	50
Control supply voltage frequency 2 Rated value	Hz	60
Relative negative tolerance of the control supply	%	-10
voltage frequency		
Relative positive tolerance of the control supply	%	10
voltage frequency		
Control supply voltage 1 with AC		
• at 50 Hz Rated value	V	24
• at 60 Hz Rated value	V	24
Relative negative tolerance of the control supply	%	-15
voltage with AC at 60 Hz		
Relative positive tolerance of the control supply	%	10
voltage with AC at 60 Hz		
Control supply voltage 1 for DC Rated value	V	24
Relative negative tolerance of the control supply	%	-15
voltage for DC		
Relative positive tolerance of the control supply	%	10
voltage for DC		
Display version for fault signal		red
Mechanical data:		
Size of engine control device		S3
Width	mm	70
Height	mm	170

Mounting type	-	screw and snap-on mounting
mounting position		With vertical mounting surface +/-10° rotatable, with vertical mounting surface +/- 10° tiltable to the front and back
Required spacing with side-by-side mounting		
• upwards	mm	60
• at the side	mm	30
downwards	mm	40
Installation altitude at height above sea level	m	5 000
Cable length maximum	m	300
Number of poles for main current circuit		3
Connections/ Terminals:		
Type of electrical connection		
for main current circuit		screw-type terminals
 for auxiliary and control current circuit 		screw-type terminals
Number of NC contacts for auxiliary contacts		0
Number of NO contacts for auxiliary contacts	_	1
Number of CO contacts for auxiliary contacts		0
Type of connectable conductor cross-section for main contacts for box terminal using the front clamping point		
• solid		2x (2.5 16 mm²)
 finely stranded with core end processing 		2.5 35 mm²
• stranded		4 70 mm²
Type of connectable conductor cross-section for main contacts for box terminal using the back clamping point		
• solid		2x (2.5 16 mm²)
• finely stranded with core end processing		2.5 50 mm²
• stranded		10 70 mm²
Type of connectable conductor cross-section for main contacts for box terminal using both clamping points		
• solid		2x (2.5 16 mm²)
 finely stranded with core end processing 		2x (2.5 35 mm²)
• stranded		2x (10 50 mm²)
Type of connectable conductor cross-section for AWG conductors for main contacts for box terminal		
 using the back clamping point 		10 2/0
 using the front clamping point 		10 2/0

190

mm

• using both clamping points

Depth

2x (10 ... 1/0)

Type of connectable conductor cross-section for DIN cable lug for main contacts	
• finely stranded	2 x (10 50 mm²)
• stranded	2x (10 70 mm²)
Type of connectable conductor cross-section for auxiliary contacts	
• solid	2x (0.5 2.5 mm²)
• finely stranded with core end processing	2x (0.5 1.5 mm²)
Type of connectable conductor cross-section for AWG conductors	
• for main contacts	2x (7 1/0)
for auxiliary contacts	2x (20 14)

Ambient conditions:			
Ambient temperature			
during operation	°C	-25 + 60	
during storage	°C	-40 +80	
Derating temperature	°C	40	
Protection class IP		IP00	

Certificates/ approvals:

General Product Approval EMC Test
Certificates











Type Test
Certificates/Test
Report

Test Certificates	other			
Special Test	Environmental	Declaration of	other	
Certificate	Confirmations	Conformity		

UL/CSA ratings:		
yielded mechanical performance [hp] for three-phase		
AC motor		
● at 220/230 V		
— at standard circuit at 50 °C Rated value	metric hp	25
● at 460/480 V	r	
— at standard circuit at 50 °C Rated value	metric hp	50

Further information

Information- and Downloadcenter (Catalogs, Brochures,...)

http://www.siemens.com/industrial-controls/catalogs

Industry Mall (Online ordering system)

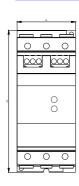
http://www.siemens.com/industrymall

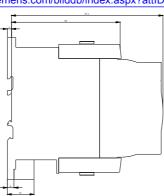
Cax online generator http://support.automation.siemens.com/WW/CAXorder/default.aspx?lang=en&mlfb=3RW30461BB04


Service&Support (Manuals, Certificates, Characteristics, FAQs,...)

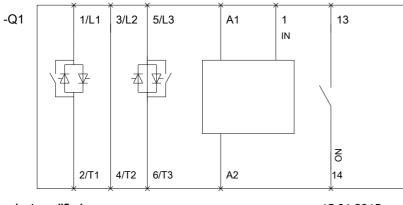
http://support.automation.siemens.com/WW/view/en/3RW30461BB04/all

Image database (product images, 2D dimension drawings, 3D models, device circuit diagrams, EPLAN macros, ...) http://www.automation.siemens.com/bilddb/index.aspx?attID9=3RW30461BB04&lang=en









last modified: 15.01.2015