Surface Mount Super Fast Glass Passivated Rectifer





Features

- · Super fast switching time for high efficiency
- Low forward voltage drop and high current capability
- · Low reverse leakage current
- · Plastic material has UL flammability classification 94V-0

Mechanical Data

Case : Molded Plastic

Polarity : Colour band denotes cathode Weight : 0.003 ounces, 0.093 grams

Mounting Position : Any

Reverse Voltage : 50 to 600 Volts Forward Current : 2 Amperes

Maximum Ratings and Electrical Characteristics

Rating at 25°C ambient temperature unless otherwise specified. Single phase, half wave ,60Hz, resistive or inductive load.

For capacitive load, derate current by 20%

Characteristics	Symbol	ES2A	ES2B	ES2D	ES2G	ES2J	Unit
Max. Recurrent Peak Reverse Voltage	VRRM	50	100	200	400	600	V
Max. RMS Voltage	VRMS	35	70	140	280	420	V
Max. DC Blocking Voltage	VDC	50	100	200	400	600	V
Max. Average Forward Rectified Current @TA = 50°C	I(AV)			2			Α
Peak Forward Surge Current 8.3ms Single Half Sine-Wave Super Imposed on Rated Load(JEDEC Method)	IFSM	50				А	
Peak Forward Voltage at 2A DC	VF		0.95		1.3	1.7	V
Maximum DC Reverse Current @TJ = 25°C at Rated DC Blocking Voltage @TJ = 100°C	lR	5 100			μА		
Maximum Reverse Recovery Time (Note 1)	Trr	35			nS		
Typical Junction Capacitance (Note 2)	CJ	40 30		0	pF		
Typical Thermal Resistance (Note 3)	Rejl	25			°C/W		
Operating Temperature Range	TJ	-55 to +150				°C	
Storage Temperature Range	Тѕтс	-55 to +150					°C

Notes: 1. Measured with IF = 0.5A, IR = 1A, IRR = 0.25A

- 2. Measured at 1MHz and applied reverse voltage of 4V DC
- 3. Thermal resistance junction to lead
- 4. The typical data above is for reference only

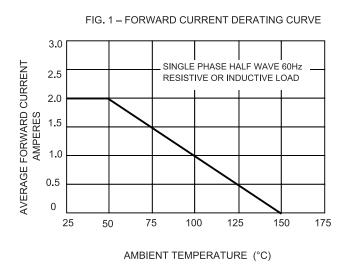
www.element14.com www.farnell.com www.newark.com



Surface Mount Super Fast Glass Passivated Rectifer



Rating and Characteristic Curves



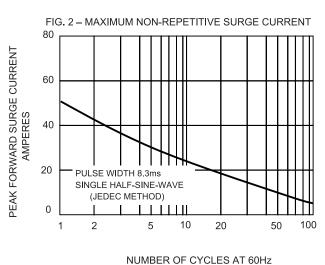


FIG. 3 – TYPICAL JUNCTION CAPACITANCE

100

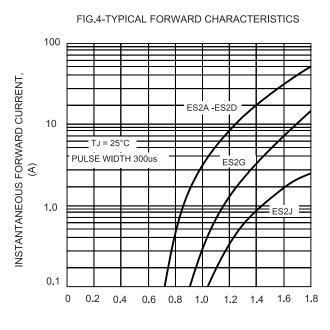
ES2A - ES2D

ES2G- ES1J

TJ = 25°C f = 1MHz

1.0

REVERSE VOLTAGE ,VOLTS



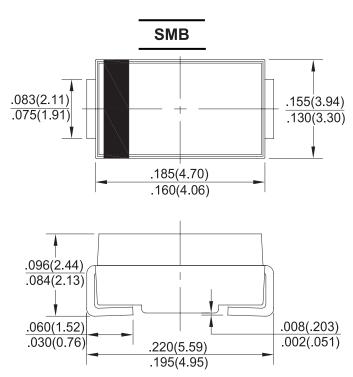
INSTANTANEOUS FORWARD VOLTAGE, VOLTS



Surface Mount Super Fast Glass Passivated Rectifer



Dimensions:



Dimensions: Inches (Millimetres)

Part Number Table

Description	Part Number		
Surface Mount Super Fast Glass Passivated Rectifers	ES2A		
	ES2B		
	ES2D		
	ES2G		
	ES2J		

Important Notice: This data sheet and its contents (the "Information") belong to the members of the Premier Farnell group of companies (the "Group") or are licensed to it. No licence is granted for the use of it other than for information purposes in connection with the products to which it relates. No licence of any intellectual property rights is granted. The Information is subject to change without notice and replaces all data sheets previously supplied. The Information supplied is believed to be accurate but the Group assumes no responsibility for its accuracy or completeness, any error in or omission from it or for any use made of it. Users of this data sheet should check for themselves the Information and the suitability of the products for their purpose and not make any assumptions based on information included or omitted. Liability for loss or damage resulting from any reliance on the Information or use of it (including liability resulting from negligence or where the Group was aware of the possibility of such loss or damage arising) is excluded. This will not operate to limit or restrict the Group's liability for death or personal injury resulting from its negligence. Multicomp is the registered trademark of the Group. © Premier Farnell plc 2012.

www.element14.com www.farnell.com www.newark.com

