SIEMENS

Data sheet



3VA2225-8HL42-0AA0

CIRCUIT BREAKER 3VA2 IEC FRAME 250 BREAKING CAPACITY CLASS L ICU=150KA @ 415 V 4POLE, LINE PROTECTION ETU320, LI, IN=250A OVERLOAD PROTECTION IR=100A ...250A SHORT CIRCUIT PROTECTION II=10 X IN NEUTRAL PROTECTION ADJUSTABLE(OFF,50%,100%) BUSBAR CONNECTION

Model		
product brand name		SENTRON
Product designation		Molded case circuit breaker
Design of the product		Line protection
Product variations		Selective Applications
Ground fault monitoring version		Without
Design of the auxiliary release		without auxiliaryrelease
Design of the auxiliary switch		Without
Design of the operating mechanism		toggle handle
Type of the driving mechanism / motor drive		No
Design of the overcurrent release		ETU320
General technical data		
Number of poles		4
Trip class / of the L-trip / with I2t characteristic / initial value		0.5
Trip class / of the L-trip / with I2t characteristic / Full- scale value		17
Electrical endurance (switching cycles)		
• at AC-1 / at 380/415 V / at 50/60 Hz		10 000
circuit-breaker / Design		3VA
Mechanical service life (switching cycles) / typical		20 000
Voltage		
Insulation voltage / Rated value	V	800
Protection class		

Protection class IP	_	IP40
Protection class IP / on the front	_	IP40
Protective function of the overcurrent release	-	LI
	_	
Switching capacity	_	1
Switching capacity class of the circuit breaker		L
Dissipation		
Active power loss		
● maximum	W	48
Electricity		
Continuous current / Rated value / maximum	А	250
Continuous current / Rated value	А	250
Adjustable response value current / of the	А	1.5
instantaneous short-circuit release / initial value		
Main circuit		
Operating voltage		
• with AC / at 50/60 Hz / Rated value	V	690
Operating current	-	
• at 40 °C / Rated value	А	250
● at 50 °C / Rated value	А	250
● at 60 °C / Rated value	А	250
• at 65 °C / Rated value	А	250
● at 70 °C / Rated value	А	250
Auxiliary circuit		
Number of NC contacts / for auxiliary contacts		0
Number of NO contacts / for auxiliary contacts	-	0
	_	
Suitability	_	
Suitability for use		system protection
Adjustable parameters	_	
Adjustable response value current		
 of I-trip / Full-scale value 	A	10
Adjustable response value current / of the current-	А	0.4
dependent overload release / initial value		
Product details		
Product component		
Trip indicator		No
● display		No
 undervoltage release 		No
Product property		

 for neutral conductors / upgradeable/retrofittable / Short-circuit and overload proof 		No
Product expansion / optional / motor drive		Yes
Product function		
Product function		
 Intrinsic device protection 		Yes
 communication function 		No
 Phase failure detection 		No
 other measurement function 		No
Accessories		
Manufacturer article number / of the supplied basic switch		<u>3VA2225-8HL42-0AA0</u>
Short circuit		
Operational short-circuit current breaking capacity		
(lcs)		
• at 240 V / Rated value	kA	200
• at 415 V / Rated value	kA	150
• at 440 V / Rated value	kA	150
• at 500 V / Rated value	kA	100
• at 690 V / Rated value	kA	18
Maximum short-circuit current breaking capacity (Icu)		
• at 240 V / Rated value	kA	200
• at 415 V / Rated value	kA	150
• at 440 V / Rated value	kA	150
• at 500 V / Rated value	kA	100
• at 690 V / Rated value	kA	24
Short-circuit current making capacity (Icm)		
• at 240 V / Rated value	kA	440
• at 415 V / Rated value	kA	330
• at 440 V / Rated value	kA	330
• at 500 V / Rated value	kA	220
• at 690 V / Rated value	kA	48
Connections		
Arrangement of electrical connectors / for main current circuit		Front terminal
Type of connectable conductor cross-section		
 for flat-bar terminal connection / minimum 		13 x 1 mm
 for flat-bar terminal connection / maximum 		25 x 8.5
Type of electrical connection / for main current circuit		Lug terminal
Mechanical Design		

Height	mm	181		
Width	mm	140		
Depth	mm	107		
Mounting type		fixed mou	nting	
Environmental conditions				
Ambient temperature				
 during operation / minimum 	°C	-25		
 during operation / maximum 	°C	70		
 during storage / minimum 	°C	-40		
 during storage / maximum 	°C	80		
Certificates				
Equipment marking		0		
• acc. to DIN EN 61346-2		Q		
• acc. to DIN EN 81346-2		Q		
General Product Approval		EMC	Declaration of Conformity	Shipping Approval
][other	EG-Konf.	DINV DINV
Shipping other				

Shipping Approval	other
GL®	other
GL	

Further information

Information- and Downloadcenter (Catalogs, Brochures,...) http://www.siemens.com/lowvoltage/catalogs

Industry Mall (Online ordering system) https://eb.automation.siemens.com/mall/en/WW/Catalog/Product/3VA22258HL420AA0

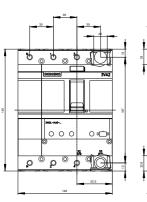
Service&Support (Manuals, Certificates, Characteristics, FAQs,...) http://support.automation.siemens.com/WW/view/en/3VA22258HL420AA0/all

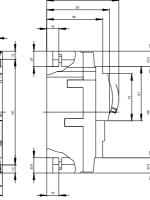
Image database (product images, 2D dimension drawings, 3D models, device circuit diagrams, ...) http://www.automation.siemens.com/bilddb/cax_en.aspx?mlfb=3VA22258HL420AA0

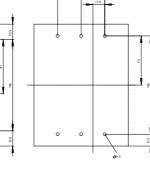
CAx-Online-Generator http://www.siemens.com/cax

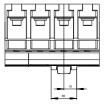
Tender specifications

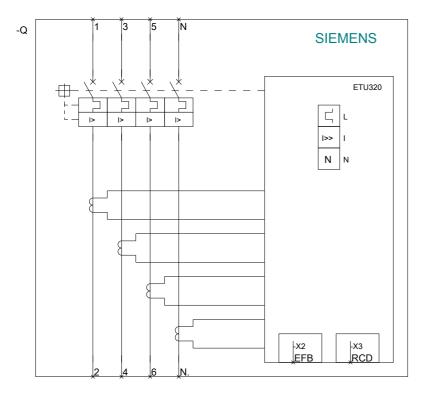
http://ausschreibungstexte.siemens.com/tiplv











last modified:

11.03.2015