

1.0X0.5mm SMD CHIP LED LAMP

Part Number: KPHHS-1005SURCK Hyper Red

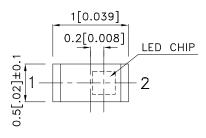
Features

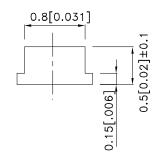
- 1.0mmX0.5mm SMT LED, 0.5mm THICKNESS.
- LOW POWER CONSUMPTION.
- WIDE VIEWING ANGLE.
- IDEAL FOR BACKLIGHT AND INDICATOR.
- VARIOUS COLORS AND LENS TYPES AVAILABLE.
- PACKAGE: 2000PCS / REEL .
- MOISTURE SENSITIVITY LEVEL : LEVEL 3.
- RoHS COMPLIANT.

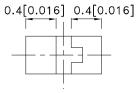
Description

The Hyper Red source color devices are made with InGaAIP on GaAs substrate Light Emitting Diode.

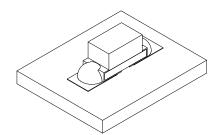
Package Dimensions











- 1. All dimensions are in millimeters (inches).
- 2. Tolerance is $\pm 0.1 (0.004")$ unless otherwise noted.
- 3. Specifications are subject to change without notice.4. The device has a single mounting surface. The device must be mounted according to the specifications.





SPEC NO: DSAC4159 **REV NO: V.13 DATE: JUN/28/2007** PAGE: 1 OF 4 CHECKED: Allen Liu DRAWN: Y.L.LI APPROVED: WYNEC ERP: 1203001434

Kingbright

Selection Guide

Part No.	Part No. Dice Lens Type		lv (mcd) [2] @ 20mA		Viewing Angle [1]
			Min.	Тур.	201/2
KPHHS-1005SURCK	Hyper Red (InGaAIP)	WATER CLEAR	50	150	120°

- θ1/2 is the angle from optical centerline where the luminous intensity is 1/2 the optical centerline value.
 Luminous intensity/ luminous Flux: +/-15%.

Electrical / Optical Characteristics at TA=25°C

Symbol	Parameter	Device	Тур.	Max.	Units	Test Conditions
λpeak	Peak Wavelength	Hyper Red	650		nm	IF=20mA
λD [1]	Dominant Wavelength	Hyper Red	635		nm	IF=20mA
Δλ1/2	Spectral Line Half-width	Hyper Red	28		nm	IF=20mA
С	Capacitance	Hyper Red	35		pF	VF=0V;f=1MHz
VF [2]	Forward Voltage	Hyper Red	1.95	2.5	V	I=20mA
lR	Reverse Current	Hyper Red		10	uA	V _R =5V

- 1.Wavelength: +/-1nm.
- 2. Forward Voltage: +/-0.1V.

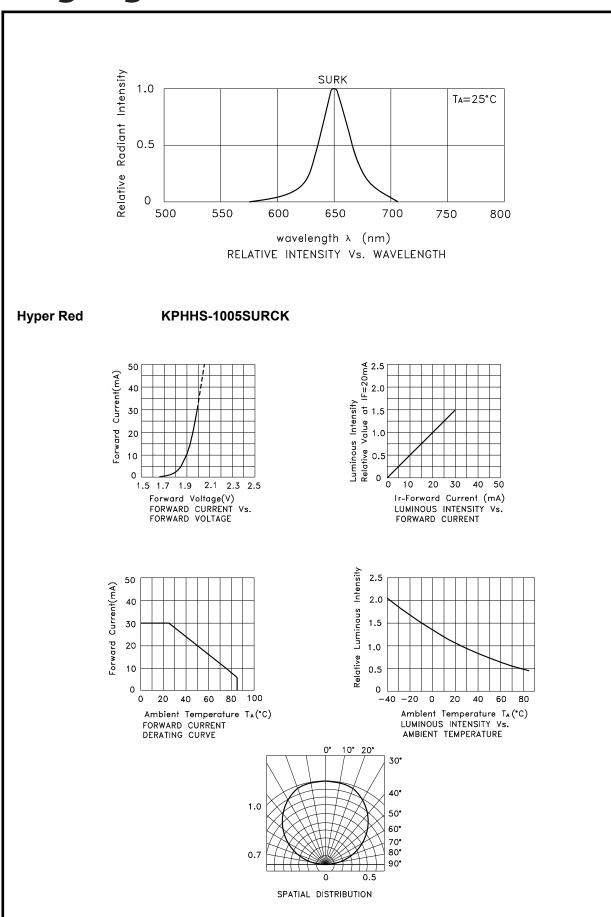
Absolute Maximum Ratings at TA=25°C

Parameter	Hyper Red	Units	
Power dissipation	75	mW	
DC Forward Current	30	mA	
Peak Forward Current [1]	185	mA	
Reverse Voltage	5	V	
Operating Temperature	-40°C To +85°C		
Storage Temperature	-40°C To +85°C		

Note: 1. 1/10 Duty Cycle, 0.1ms Pulse Width.

SPEC NO: DSAC4159 **REV NO: V.13** DATE: JUN/28/2007 PAGE: 2 OF 4 APPROVED: WYNEC **CHECKED: Allen Liu** DRAWN: Y.L.LI ERP: 1203001434

Kingbright



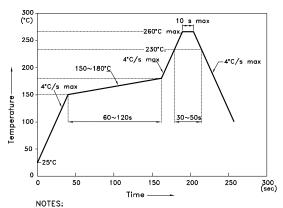
 SPEC NO: DSAC4159
 REV NO: V.13
 DATE: JUN/28/2007
 PAGE: 3 OF 4

 APPROVED: WYNEC
 CHECKED: Allen Liu
 DRAWN: Y.L.LI
 ERP: 1203001434

Kingbright

KPHHS-1005SURCK

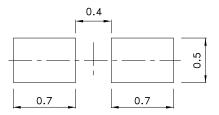
Reflow Soldering Profile For Lead-free SMT Process.



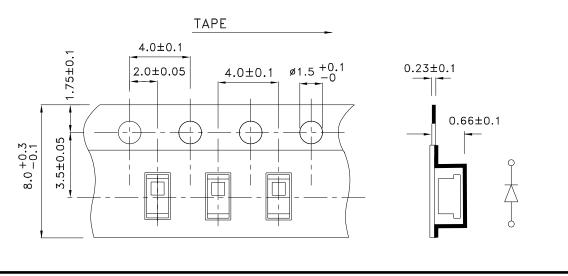
- NOTES:

 1.We recommend the reflow temperature 245°C(+/-5°C).The maximum soldering temperature should be limited to 260°C. 2.Don't cause stress to the epoxy resin while it is exposed to high temperature.
 3.Number of reflow process shall be 2 times or less.

Recommended Soldering Pattern (Units: mm; Tolerance: ± 0.1)



Tape Specifications (Units: mm)



SPEC NO: DSAC4159 APPROVED: WYNEC

REV NO: V.13 CHECKED: Allen Liu

DATE: JUN/28/2007 DRAWN: Y.L.LI

PAGE: 4 OF 4 ERP: 1203001434