

GENERATOR OF GAME MACHINES SOUND

The SB-10 module is an electronic generator of typical game machines sound, shoots, movements, etc.. Specillay designed for toy industries, game machines, small-scale model, etc... It includes connections terminals to make more easy the assmebly.

TECHNICAL CHARACTERISTICS.

Voltage	12 V. DC. (From 8 up to 15 V. DC.).
Minimum Consumption	40 mA.
Maximum Consumption	
Output Impedance	
Maximum R.M.S Output Power	325 mW. (8) / 162 mW. (16)
Protection aginst Polarity Imnversion	Yes.

OPERATING.

POWER SUPPLY. The SB-10 circuit had to be supplied by a 12 VDC (from 8 up to 15 V DC) power supply correctly filtered. We recommended you the FE-2 power supply which has been developed to perfectly answer to the circuit needs. Install a fuse and a switch has it is indicated on the schedule. Both are necessary for the module's protection as well as for your own safety, as it is required by the "CE" regulations. Connect the positive of the power supply to the positive terminal indicated in the wiring map, then connect the negative of the power supply to the negative terminal indicated in the circuit.

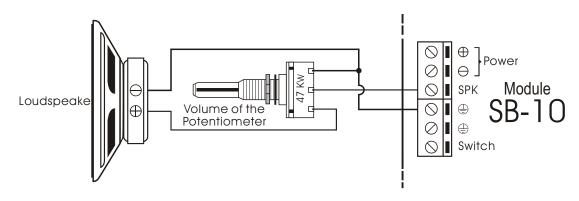
To obtain a correct module's operating, we suggest you to insulate the module from mains parasites, installing between 230 V AC input and Transformer a mains filter. See the correspondinf paragraph. **Verify that the assembly is correct**.

INSTALLATION. Install a push button and a loudspeaker at the indicated terminals. See the General Wiring Map paragraph. To obtain a correct module's operating, you have to use quality push button and loudspeaker with 1 W. As minimum.

For the cabling between push button and module, the length has to be as short as possible, with a maximum of 50 cm. Use shielded cable, connecting the main wire to the negative terminal of the push button and try to do a cabling inferior than 150 cm.

OPERATING. Once module's connections done you could activate the mains switch to supply the module. Each time you press the push button, module will generate different game machine sounds. If you fastly and shortly press consecutive several times, the module will generate several sounds, creating acontinous effect. To continuously generate a sound, you only have to maintain pressed the push button, thi ssound will be generated till you release the push button.

If you wish to control the volume level generated by the module, you have to install at the loudspeaker output, a 47 KW logarythmic potentiometer. See the corresponding schedule.

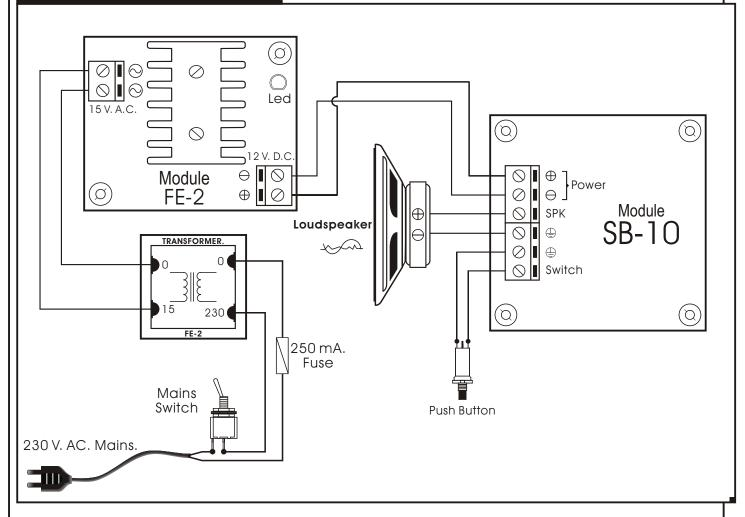




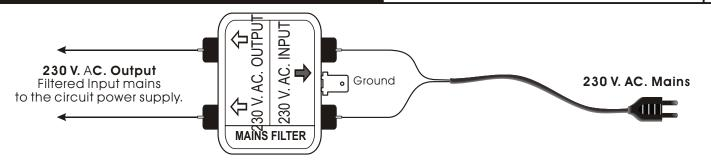
MUSICAL CIRCUITS

Ref. Full9903

GENERAL WIRING MAP.



HOW TO INSTALL A MAINS FILTER.



TECHNICAL CONSULTATIONS.

If you have any doubt, you could contact your wholesaler or our Technical Department. - Via E-Mail, sat@cebek.com l by mail P.O Box 23455 - 08080 BARCELONA - SPAIN.

All the module's CEBEK have 3 years of total warranty in the cnical repairing, and spares from the date of buy.

CEBEK is trade make of FADISEL S.L. more than 300 module's are availble in stock for any purpose request our CATALOGUE, or visit our Web. Http://www.cebek.com

