## **GBU6A - GBU6M**

# **Bridge Rectifiers**

#### **Features**

- Glass-Passivated Junction
- Surge Overload Rating: 175 A Peak
- Reliable Low-Cost Construction Utilizing Molded Plastic Technique
- Ideal for Printed Circuit Board
- UL Certified: UL #E258596

#### PACKAGE MARKING AND ORDERING INFORMATION

Part Number	Marking	Package	Packing Method
GBU6A	GBU6A	GBU 4L	Rail
GBU6B	GBU6B		
GBU6D	GBU6D		
GBU6G	GBU6G		
GBU6J	GBU6J		
GBU6K	GBU6K		
GBU6M	GBU6M		



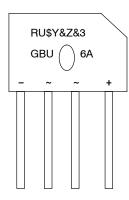
## ON Semiconductor®

#### www.onsemi.com



SIP4 CASE 127EL

#### **MARKING DIAGRAM**



RU = UL Marking

\$Y = ON Semiconductor Logo &Z = Assembly Plant Code &3 = Numeric Date Code GBU6A = Specific Device Code

© Semiconductor Components Industries, LLC, 2001

Publication Order Number: GBU6M/D

## GBU6A - GBU6M

## ABSOLUTE MAXIMUM RATINGS (T<sub>A</sub> = 25°C unless otherwise noted) (Note 1)

			Value							
Symbol	Parameter		6A	6B	6D	6G	6J	6K	6M	Units
$V_{RRM}$	Maximum Repetitive Reverse Voltage		50	100	200	400	600	800	1000	V
$V_{RMS}$	Maximum RMS Bridge Input Voltage		35	70	140	280	420	560	700	V
$V_{R}$	DC Reverse Voltage (Rated V <sub>R</sub> )		50	100	200	400	600	800	1000	V
I <sub>F(AV)</sub>	Average Rectified Forward Current	T <sub>A</sub> = 100°C	6.0				Α			
I <sub>FSM</sub>	Non-Repetitive Peak Forward Surge Current 8.3 ms Single Half-Sine-Wave			175					Α	
T <sub>STG</sub>	Storage Temperature Range		-55 to +150					°C		
TJ	Operating Junction Temperature		-55 to +150					°C		

Stresses exceeding those listed in the Maximum Ratings table may damage the device. If any of these limits are exceeded, device functionality should not be assumed, damage may occur and reliability may be affected.

1. These ratings are limiting values above which the serviceability of any semiconductor device may be impaired.

## THERMAL CHARECTERISTICS (T<sub>A</sub> = 25°C unless otherwise noted)

Symbol	Parameter	Value	Units
P <sub>D</sub>	Power Dissipation	12	W
$R_{ heta JA}$	Thermal Resistance per Leg, Junction to Ambient (Note 2)	18.6	°C/W
$R_{ heta JL}$	Thermal Resistance per Leg, Junction to Lead (Note 3)	3.1	°C/W

<sup>2.</sup> Device mounted on PCB with  $0.5 \times 0.5$  inch  $(12 \times 12 \text{ mm})$ 

## **ELECTRICAL CHARACTERISTICS** (T<sub>J</sub> = 25°C unless otherwise noted)

Symbol	Parameter	Value	Units	
V <sub>F</sub>	Forward Voltage, per Element	6.0 A	1.0	V
I <sub>R</sub>	Reverse Current, per Element at Rated V <sub>R</sub>	T <sub>A</sub> = 25°C	5.0	μΑ
		T <sub>A</sub> = 125°C	500	μΑ
I <sup>2</sup> t	I <sup>2</sup> t Rating for Fusing	t < 8.35 ms	127	A <sup>2</sup> s

Product parametric performance is indicated in the Electrical Characteristics for the listed test conditions, unless otherwise noted. Product performance may not be indicated by the Electrical Characteristics if operated under different conditions.

<sup>3.</sup> Device mounted on Al plate with  $2.6 \times 1.4 \times 0.06$  inch  $(6.5 \times 3.5 \times 0.15$  cm)

## GBU6A - GBU6M

#### TYPICAL PERFORMANCE CHARACTERISTICS

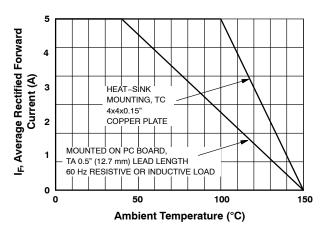


Figure 1. Forward Current Derating Curve

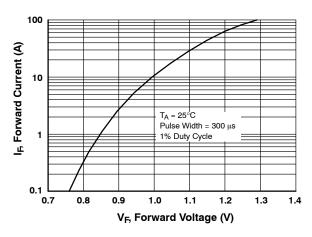


Figure 2. Forward Voltage Characteristics

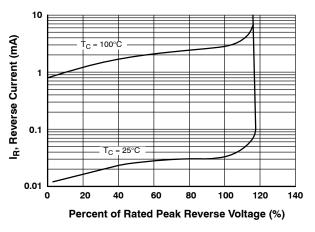


Figure 3. Reverse Current vs. Reverse Voltage

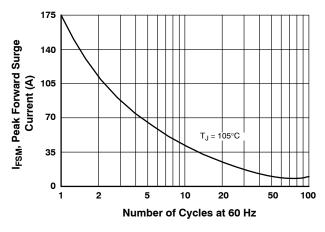
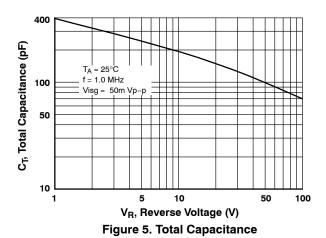
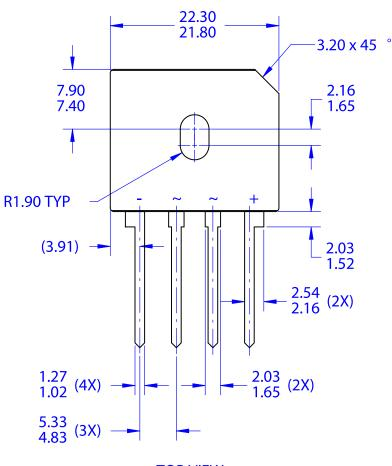


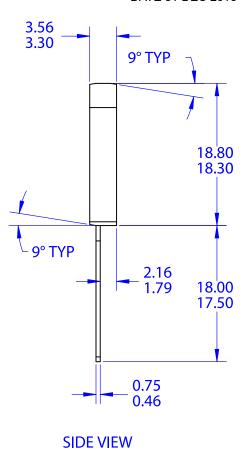
Figure 4. Non-Repetitive Surge Current



### SIP4 22.05x18.55 CASE 127EL ISSUE O

**DATE 31 DEC 2016** 





## **TOP VIEW**

## **NOTES:**

- A. NO INDUSTRY STANDARD APPLIES TO THIS PACKAGE
- **B. ALL DIMENSIONS ARE IN MILLIMETERS**
- C. DIMENSIONS ARE EXCLUSIVE OF BURRS, MOLD FLASH AND TIE BAR PROTRUSIONS.
- D. DIMENSIONS AND TOLERANCES AS PER ASME Y14.5-2009

DOCUMENT NUMBER:	98AON13717G	Electronic versions are uncontrolled except when accessed directly from the Document Repositor Printed versions are uncontrolled except when stamped "CONTROLLED COPY" in red.			
DESCRIPTION:	SIP4 22.05x18.55		PAGE 1 OF 1		

ON Semiconductor and are trademarks of Semiconductor Components Industries, LLC dba ON Semiconductor or its subsidiaries in the United States and/or other countries. ON Semiconductor reserves the right to make changes without further notice to any products herein. ON Semiconductor makes no warranty, representation or guarantee regarding the suitability of its products for any particular purpose, nor does ON Semiconductor assume any liability arising out of the application or use of any product or circuit, and specifically disclaims any and all liability, including without limitation special, consequential or incidental damages. ON Semiconductor does not convey any license under its patent rights nor the rights of others.

ON Semiconductor and the are trademarks of Semiconductor Components Industries, LLC dba ON Semiconductor or its subsidiaries in the United States and/or other countries. ON Semiconductor owns the rights to a number of patents, trademarks, copyrights, trade secrets, and other intellectual property. A listing of ON Semiconductor's product/patent coverage may be accessed at <a href="www.onsemi.com/site/pdf/Patent-Marking.pdf">www.onsemi.com/site/pdf/Patent-Marking.pdf</a>. ON Semiconductor reserves the right to make changes without further notice to any products herein. ON Semiconductor and see no warranty, representation or guarantee regarding the suitability of its products for any particular purpose, nor does ON Semiconductor assume any liability arising out of the application or use of any product or circuit, and specifically disclaims any and all liability, including without limitation special, consequential or incidental damages. Buyer is responsible for its products and applications using ON Semiconductor products, including compliance with all laws, regulations and safety requirements or standards, regardless of any support or applications information provided by ON Semiconductor. "Typical" parameters which may be provided in ON Semiconductor data sheets and/or specifications can and do vary in different applications and actual performance may vary over time. All operating parameters, including "Typicals" must be validated for each customer application by customer's technical experts. ON Semiconductor does not convey any license under its patent rights nor the rights of others. ON Semiconductor products are not designed, intended, or authorized for use as a critical component in life support systems or any FDA Class 3 medical devices or medical devices with a same or similar classification in a foreign jurisdiction or any devices intended for implantation in the human body. Should Buyer purchase or use ON Semiconductor products for any such unintended or unauthorized application, Buyer shall indemnify and

#### **PUBLICATION ORDERING INFORMATION**

LITERATURE FULFILLMENT:
Email Requests to: orderlit@onsemi.com

ON Semiconductor Website: www.onsemi.com

TECHNICAL SUPPORT North American Technical Support: Voice Mail: 1 800-282-9855 Toll Free USA/Canada Phone: 011 421 33 790 2910

Europe, Middle East and Africa Technical Support:

Phone: 00421 33 790 2910

For additional information, please contact your local Sales Representative