

MHQ1005P3N9CT000









Applications	Commercial Grade	
Feature	Multilayer Non-Mag Core Non-Magnetic Core (Dielectric Ceramic)	
Series	MHQ-P	
Status	Production	



Size		
Length(L)	1.00mm +/-0.05mm	
Width(W)	0.60mm +/-0.05mm	
Thickness(T)	0.50mm +/-0.10mm	
Recommended Land Pattern (A)	0.35mm Nom.	
Recommended Land Pattern (B)	0.50mm Nom.	
Recommended Land Pattern (C)	0.65mm Nom.	

Electrical Characteristics		
Inductance	3.9nH +/-0.2nH at 100MHz	
Rated Current	900mA	
DC Resistance [Nom.]	68.56mΩ	
DC Resistance [Max.]	90mΩ	
Self Resonant Frequency [Min.]	5GHz	
Self Resonant Frequency [Typ.]	7.6832GHz	
Q [Min.]	23 at 250MHz	
Q [Typ.]	27 at 250MHz	

Other		
Operating Temp. Range (Including Self-Temp. Rise)	-55 to 125°C	
Soldering Method	Reflow	
AEC-Q200	No	
Packing	Punched (Paper)Taping [180mm Reel]	
Package Quantity	10000pcs	
Weight	0.001g	

[!] Images are for reference only and show exemplary products. ! This PDF document was created based on the data listed on the TDK Corporation website.

[!] All specifications are subject to change without notice.



MHQ1005P3N9CT000

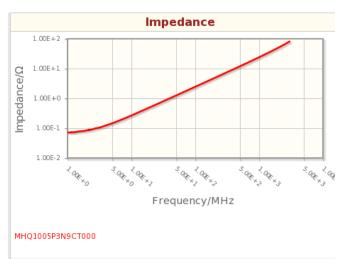


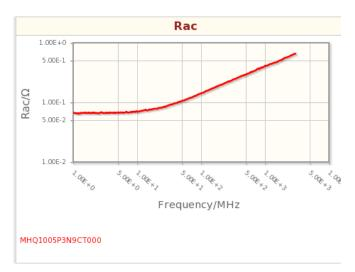


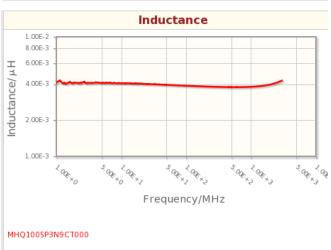


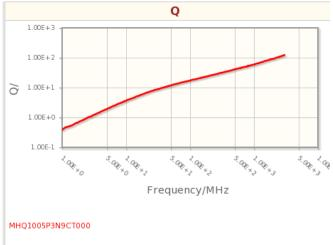


Characteristic Graphs(This is reference data, and does not guarantee the products characteristics.)









[!] Images are for reference only and show exemplary products.

[!] This PDF document was created based on the data listed on the TDK Corporation website.

[!] All specifications are subject to change without notice.



MHQ1005P3N9CT000

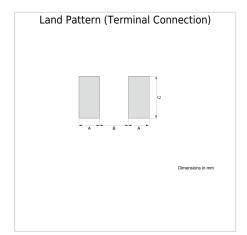








Associated Images



 $^{!\ \}mbox{Images}$ are for reference only and show exemplary products.

[!] This PDF document was created based on the data listed on the TDK Corporation website.

[!] All specifications are subject to change without notice.