# **SIEMENS**

## Data sheet

## 3VA2040-7JP42-0AA0



CIRCUIT BREAKER 3VA2 IEC FRAME 100 BREAKING CAPACITY CLASS C ICU=110KA @ 415 V 4POLE, LINE PROTECTION ETU550, LSI, IN=40A OVERLOAD PROTECTION IR=16A ...40A SHORT CIRCUIT PROTECTION ISD=0,6..10X IN, II=1,5..12X IN NEUTRAL PROTECTION ADJUSTABLE (OFF, UPTO 160%) BUSBAR CONNECTION

Model		
product brand name		SENTRON
Product designation		Molded case circuit breaker
Design of the product		Line protection
Product variations		Selective Applications
Ground fault monitoring version		Without
Design of the auxiliary release		without auxiliaryrelease
Design of the auxiliary switch		Without
Design of the operating mechanism		toggle handle
Type of the driving mechanism / motor drive		No
Design of the overcurrent release		ETU550
General technical data		
Number of poles		4
Trip class / of the L-trip / with I2t characteristic / initial value		0.5
Trip class / of the L-trip / with I2t characteristic / Full- scale value		25
Electrical endurance (switching cycles)		
• at AC-1 / at 380/415 V / at 50/60 Hz		12 000
circuit-breaker / Design		3VA
Mechanical service life (switching cycles) / typical		20 000
Voltage		
Insulation voltage / Rated value	V	800
Protection class		

Protection class IP		IP40
Protection class IP / on the front		IP40
Protective function of the overcurrent release		LSI
Switching capacity		
Switching capacity class of the circuit breaker		C
Dissipation		
Active power loss		
• maximum	W	2.2
Electricity		
Continuous current / Rated value / maximum	А	100
Continuous current / Rated value	А	40
Adjustable response value current / of the	А	1.5
instantaneous short-circuit release / initial value		
Main circuit		
Operating voltage		
• with AC / at 50/60 Hz / Rated value	V	690
Operating current		
• at 40 °C / Rated value	А	40
● at 50 °C / Rated value	А	40
● at 60 °C / Rated value	А	40
● at 65 °C / Rated value	А	40
• at 70 °C / Rated value	А	40
Auxiliary circuit	_	
Number of NC contacts / for auxiliary contacts		0
Number of NO contacts / for auxiliary contacts		0
-		·
Suitability		
Suitability for use		system protection
Adjustable parameters		
Adjustable response value current		
<ul> <li>of I-trip / Full-scale value</li> </ul>	А	12
<ul> <li>of the short-time delayed short-circuit release / initial value</li> </ul>	A	0.6
<ul> <li>of the short-time delayed short-circuit release / Full-scale value</li> </ul>	A	10
<ul> <li>of S-trip / with standard characteristic / initial value</li> </ul>	A	0.6
<ul> <li>of S-trip / with standard characteristic / Full- scale value</li> </ul>	A	10
Adjustable delay time		
• of S-trip / with I2t characteristic / initial value	s	0.05

<ul> <li>of S-trip / with I2t characteristic / Full-scale value</li> </ul>	S	0.5	
<ul> <li>of S-trip / with standard characteristic / initial value</li> </ul>	S	0.05	
<ul> <li>of S-trip / with standard characteristic / Full- scale value</li> </ul>	S	0.5	
Adjustable response value current / of the current-	А	0.4	
dependent overload release / initial value			
Product details			
Product component			
Trip indicator		No	
● display		Yes	
<ul> <li>undervoltage release</li> </ul>		No	
Product property	-		
<ul> <li>for neutral conductors /</li> </ul>		No	
upgradeable/retrofittable / Short-circuit and			
overload proof			
Product expansion / optional / motor drive		Yes	
Product function			
Product function			
<ul> <li>Intrinsic device protection</li> </ul>		Yes	
<ul> <li>communication function</li> </ul>		Yes	
<ul> <li>Phase failure detection</li> </ul>		No	
<ul> <li>other measurement function</li> </ul>		No	
Accessories			
Manufacturer article number / of the supplied basic		<u>3VA2040-7JP42-0AA0</u>	
switch			
Short circuit			
Operational short-circuit current breaking capacity (Ics)			
• at 240 V / Rated value	kA	150	
• at 415 V / Rated value	kA	110	
• at 440 V / Rated value	kA	110	
• at 500 V / Rated value	kA	85	
• at 690 V / Rated value	kA	2	
Maximum short-circuit current breaking capacity (Icu)			
• at 240 V / Rated value	kA	150	
• at 415 V / Rated value	kA	110	
• at 440 V / Rated value	kA	110	
• at 500 V / Rated value	kA	85	
• at 690 V / Rated value	kA	2	
Short-circuit current making capacity (Icm)			

• at 240 V / Rated value	kA	330
• at 415 V / Rated value	kA	242
• at 440 V / Rated value	kA	242
• at 500 V / Rated value	kA	187
• at 690 V / Rated value	kA	3

Connections			
Arrangement of electrical connectors / for main current circuit		Front terminal	
Type of connectable conductor cross-section			
<ul> <li>for flat-bar terminal connection / minimum</li> </ul>		13 x 1 mm	
<ul> <li>for flat-bar terminal connection / maximum</li> </ul>		25 x 8.5	
Type of electrical connection / for main current circuit	e of electrical connection / for main current circuit		
Mechanical Design			
Height	mm	181	
Width	mm	140	
Depth	mm	107	
Mounting type		fixed mounting	

Environmental conditions			
Ambient temperature			
<ul> <li>during operation / minimum</li> </ul>	°C	-25	
<ul> <li>during operation / maximum</li> </ul>	°C	70	
<ul> <li>during storage / minimum</li> </ul>	°C	-40	
<ul> <li>during storage / maximum</li> </ul>	°C	80	

 Certificates

 Equipment marking

 acc. to DIN EN 61346-2
 acc. to DIN EN 81346-2
 Q

 Q

 General Product Approval
 EMC
 Declaration of Conformity
 Shipping Approval

 Conformity
 Approval
 O
 O
 O

 Output
 EMC
 Declaration of Conformity
 Shipping Approval

ccc	VDE	EHC	<u>other</u>	EG-Konf.	
Shipping Approval	other				
GL	other				

GL

#### Further information

Information- and Downloadcenter (Catalogs, Brochures,...) http://www.siemens.com/lowvoltage/catalogs

Industry Mall (Online ordering system) https://eb.automation.siemens.com/mall/en/WW/Catalog/Product/3VA20407JP420AA0

Service&Support (Manuals, Certificates, Characteristics, FAQs,...) http://support.automation.siemens.com/WW/view/en/3VA20407JP420AA0/all

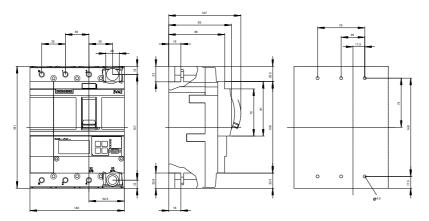
Image database (product images, 2D dimension drawings, 3D models, device circuit diagrams, ...) http://www.automation.siemens.com/bilddb/cax\_en.aspx?mlfb=3VA20407JP420AA0

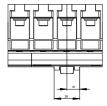
### CAx-Online-Generator

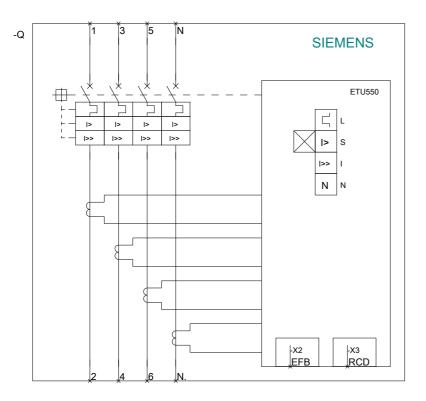
http://www.siemens.com/cax

#### **Tender specifications**

http://ausschreibungstexte.siemens.com/tiplv







last modified:

11.03.2015