SIEMENS

Data sheet

3VA1163-4GD42-0AA0



CIRCUIT BREAKER 3VA1 IEC FRAME 160 BREAKING CAPACITY CLASS S ICU=36KA @ 415 V 4-POLE, LINE PROTECTION TM210, FTFM, IN=63A OVERLOAD PROTECTION IR=63A FIXED SHORT CIRCUIT PROTECTION II=10 X IN NEUTRAL PROTECTION 100% BUSBAR CONNECTION

Figure similar

Model					
product brand name		SENTRON			
Product designation		Molded case circuit breaker			
Design of the product		Line protection			
Product variations		General Applications			
Ground fault monitoring version		Without			
Design of the auxiliary release		Without auxiliary release			
Design of the auxiliary switch		Without			
Design of the operating mechanism		toggle handle			
Type of the driving mechanism / motor drive		No			
Design of the overcurrent release		TM210			
General technical data					
Number of poles		4			
Trip class / of the L-trip / with I2t characteristic / initial value		1			
Trip class / of the L-trip / with I2t characteristic / Full- scale value		1			
Electrical endurance (switching cycles)					
• at AC-1 / at 380/415 V / at 50/60 Hz		8 000			
circuit-breaker / Design		3VA			
Mechanical service life (switching cycles) / typical		15 000			
Voltage					
Insulation voltage / Rated value	V	800			
Protection class					

Protection class IP		IP40
Protection class IP / on the front	-	IP40
Protective function of the overcurrent release	_	LI
	_	
Switching capacity Switching capacity class of the circuit breaker	_	S
Dissipation	_	
Active power loss	147	47.0
• maximum	W	17.3
Electricity		
Continuous current / Rated value / maximum	A	160
Continuous current / Rated value	A	63
Adjustable response value current		
 of the current-dependent overload release / Full-scale value 	A	1
 of the instantaneous short-circuit release / initial value 	A	10
Main circuit		
Operating voltage		
 with AC / at 50/60 Hz / Rated value 	V	690
 for DC / Rated value 	V	600
Operating current	-	
• at 40 °C / Rated value	А	63
• at 50 °C / Rated value	А	63
• at 55 °C / Rated value	А	62
● at 60 °C / Rated value	А	61
● at 65 °C / Rated value	А	60
• at 70 °C / Rated value	А	58
Auxiliary circuit		
Number of CO contacts / for auxiliary contacts		0
Suitability		
Suitability for use		system protection
Adjustable parameters		
Adjustable response value current	А	10
of I-trip / Full-scale value		100
• for N-conductor protection / initial value	A	
• for N-conductor protection / Full-scale value	A	100
Adjustable response value current / of the current- dependent overload release / initial value	A	1
Product details		
Product component		

• Trin indicator		No
Trip indicator		No
• display		
Voltage trigger		No
undervoltage release		No
undervoltage release with leading contact		No
Product property		
 for neutral conductors / upgradeable/retrofittable / Short-circuit and overload proof 		No
Product expansion / optional / motor drive	_	Yes
Product function		
Product function		
 Intrinsic device protection 		Yes
 communication function 		No
 Phase failure detection 		No
 other measurement function 		No
Accessories		
Manufacturer article number / of the supplied basic		3VA1163-4GD42-0AA0
switch		
Short circuit		
Operational short-circuit current breaking capacity (Ics)		
• at 240 V / Rated value	kA	55
• at 415 V / Rated value	kA	36
• at 440 V / Rated value	kA	25
• at 500 V / Rated value	kA	15
• at 690 V / Rated value	kA	5
Maximum short-circuit current breaking capacity (Icu)	_	
• at 240 V / Rated value	kA	55
• at 415 V / Rated value	kA	36
• at 440 V / Rated value	kA	25
• at 500 V / Rated value	kA	16
• at 690 V / Rated value	kA	7
Short-circuit current making capacity (Icm)		
• at 240 V / Rated value	kA	121
• at 415 V / Rated value	kA	75.6
• at 690 V / Rated value	kA	7.5
Connections		
Arrangement of electrical connectors / for main		Front terminal
current circuit		

Type of connectable conductor cross-section

 for flat-bar terminal connection / minimum for flat-bar terminal connection / maximum 		17 x 6.5			
Type of electrical connection / for main current circuit	-	Lug termina	I		
echanical Design					
leight	mm	130			
Vidth	mm	101.6			
Depth	mm	70	70		
Mounting type		fixed mount	ing		
nvironmental conditions					
Ambient temperature					
 during operation / minimum 	°C	-25			
 during operation / maximum 	°C	70			
 during storage / minimum 	°C	-40			
 during storage / maximum 	°C	80			
ertificates					
Equipment marking					
• acc. to DIN EN 61346-2		Q			
• acc. to DIN EN 81346-2		Q			
General Product Approval EMC		Declaration of Conformity	Shipping Appr	oval	
• FAI		CE	ĴÅ	GL	
		EG-Konf.	DNV DNV	GL	
other					

Further information

Information- and Downloadcenter (Catalogs, Brochures,...) http://www.siemens.com/lowvoltage/catalogs

Industry Mall (Online ordering system)

https://eb.automation.siemens.com/mall/en/WW/Catalog/Product/3VA11634GD420AA0

Service&Support (Manuals, Certificates, Characteristics, FAQs,...) http://support.automation.siemens.com/WW/view/en/3VA11634GD420AA0/all

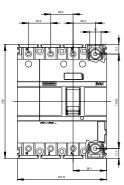
Image database (product images, 2D dimension drawings, 3D models, device circuit diagrams, ...) http://www.automation.siemens.com/bilddb/cax_en.aspx?mlfb=3VA11634GD420AA0

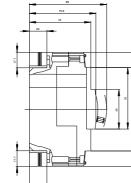
CAx-Online-Generator

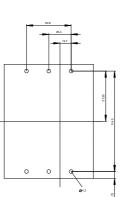
http://www.siemens.com/cax

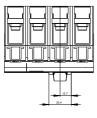
Tender specifications

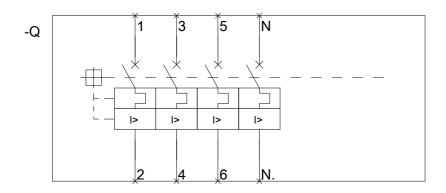
http://ausschreibungstexte.siemens.com/tiplv











last modified:

11.03.2015