# **SIEMENS**

### Data sheet



### 3VA2140-5HM42-0AA0

CIRCUIT BREAKER 3VA2 IEC FRAME 160 BREAKING CAPACITY CLASS M ICU=55KA @ 415 V 4POLE, LINE PROTECTION ETU330, LIG, IN=40A OVERLOAD PROTECTION IR=16A ...40A SHORT CIRCUIT PROTECTION II=1,5...12 X IN NEUTRAL PROTECTION ADJUSTABLE(OFF,100%) GROUNDFAULTPROTECTION IG=0,2... 1 X IN, TG=0,1/0,3MS BUSBAR CONNECTION

Model		
product brand name		SENTRON
Product designation		Molded case circuit breaker
Design of the product		Line protection
Product variations		Selective Applications
Ground fault monitoring version		Summation current formation L + N conductor
Design of the auxiliary release		without auxiliaryrelease
Design of the auxiliary switch		Without
Design of the operating mechanism		toggle handle
Type of the driving mechanism / motor drive		No
Design of the overcurrent release		ETU330
General technical data		
Number of poles		4
Trip class / of the L-trip / with I2t characteristic / initial value		0.5
Trip class / of the L-trip / with I2t characteristic / Full- scale value		17
Electrical endurance (switching cycles)		
● at AC-1 / at 380/415 V / at 50/60 Hz		12 000
Total disconnection time / for G-tripping / with standard characteristic / initial value	S	0.1
Total disconnection time / for G-tripping / with standard characteristic / Full-scale value	S	0.3
circuit-breaker / Design		3VA
Mechanical service life (switching cycles) / typical		20 000

Voltage		
Insulation voltage / Rated value	V	800
Protection class		
Protection class IP		IP40
Protection class IP / on the front		IP40
Protective function of the overcurrent release		LIG
Switching capacity		
Switching capacity class of the circuit breaker		Μ
Dissipation		
Active power loss		
• maximum	W	1.6
Electricity		
Continuous current / Rated value / maximum	A	160
Continuous current / Rated value	A	40
Adjustable response value current / of the	A	1.5
instantaneous short-circuit release / initial value		
Main circuit		
Operating voltage		
• with AC / at 50/60 Hz / Rated value	V	690
Operating current		
• at 40 °C / Rated value	А	40
● at 50 °C / Rated value	А	40
● at 60 °C / Rated value	А	40
● at 65 °C / Rated value	А	40
● at 70 °C / Rated value	А	40
Auxiliary circuit Number of NC contacts / for auxiliary contacts		0
Number of NO contacts / for auxiliary contacts	-	0
		0
Suitability		
Suitability for use		system protection
Adjustable parameters		
Adjustable response value current		
<ul> <li>for G-tripping / with standard characteristic /</li> </ul>	А	0.4
initial value		
<ul> <li>for G-tripping / with standard characteristic /</li> </ul>	А	1
Full-scale value		
• of I-trip / Full-scale value	A	12
Adjustable response value current / of the current-	A	0.4
dependent overload release / initial value		

Product details		
Product component	_	
Trip indicator		No
● display		No
<ul> <li>undervoltage release</li> </ul>		No
Product property	-	
<ul> <li>of the circuit breaker with tripping unit / Tripping</li> </ul>		Yes
characteristic adjustable		
<ul> <li>for neutral conductors /</li> </ul>		No
upgradeable/retrofittable / Short-circuit and		
overload proof	-	Yes
Product expansion / optional / motor drive		Yes
Product function		
Product function		
<ul> <li>Intrinsic device protection</li> </ul>		Yes
<ul> <li>communication function</li> </ul>		No
<ul> <li>Phase failure detection</li> </ul>		No
<ul> <li>other measurement function</li> </ul>		No
Accessories		
Manufacturer article number / of the supplied basic		3VA2140-5HM42-0AA0
switch		
Short circuit		
Operational short-circuit current breaking capacity		
(Ics)		
• at 240 V / Rated value	kA	85
• at 415 V / Rated value	kA	55
• at 440 V / Rated value	kA	55
• at 500 V / Rated value	kA	36
• at 690 V / Rated value	kA	2.5
Maximum short-circuit current breaking capacity (Icu)		
• at 240 V / Rated value		05
• at 415 V / Rated value	kA	85
<ul> <li>at 440 V / Rated value</li> </ul>	kA kA	55
• at 500 V / Rated value	kA	55
<ul> <li>at 500 V / Rated value</li> <li>at 690 V / Rated value</li> </ul>	kA kA	55 55
	kA kA kA	55 55 36
• at 690 V / Rated value	kA kA kA	55 55 36
• at 690 V / Rated value Short-circuit current making capacity (Icm)	kA kA kA kA	55 55 36 2.5
<ul> <li>at 690 V / Rated value</li> <li>Short-circuit current making capacity (Icm)</li> <li>at 240 V / Rated value</li> </ul>	kA kA kA kA	55 55 36 2.5 187
<ul> <li>at 690 V / Rated value</li> <li>Short-circuit current making capacity (Icm)</li> <li>at 240 V / Rated value</li> <li>at 415 V / Rated value</li> </ul>	kA kA kA kA kA	55 55 36 2.5 187 121

<ul><li>Equipment marking</li><li>acc. to DIN EN 61346-2</li><li>acc. to DIN EN 81346-2</li></ul>		Q				
Certificates	-	_				
	U	00				
<ul> <li>during storage / minimum</li> <li>during storage / maximum</li> </ul>	°C		80			
during operation / maximum	°C °C		70 -40			
during operation / minimum	°C	-25				
Ambient temperature						
Environmental conditions	-					
Mounting type		fixed moun	fixed mounting			
Depth	mm	107				
Width	mm	140	140			
Height	mm	181				
Mechanical Design						
Type of electrical connection / for main current circuit		Lug termin	Lug terminal			
• for flat-bar terminal connection / maximum		25 x 8.5	25 x 8.5			
• for flat-bar terminal connection / minimum		13 x 1 mm				
Type of connectable conductor cross-section	-					
current circuit		Front termi				

#### Further information

Information- and Downloadcenter (Catalogs, Brochures,...) http://www.siemens.com/lowvoltage/catalogs

Industry Mall (Online ordering system)

https://eb.automation.siemens.com/mall/en/WW/Catalog/Product/3VA21405HM420AA0

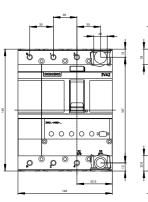
Service&Support (Manuals, Certificates, Characteristics, FAQs,...) http://support.automation.siemens.com/WW/view/en/3VA21405HM420AA0/all

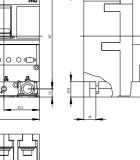
Image database (product images, 2D dimension drawings, 3D models, device circuit diagrams, ...) http://www.automation.siemens.com/bilddb/cax\_en.aspx?mlfb=3VA21405HM420AA0

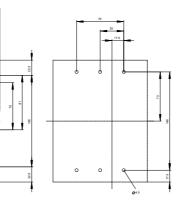
CAx-Online-Generator http://www.siemens.com/cax

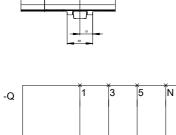
## Tender specifications

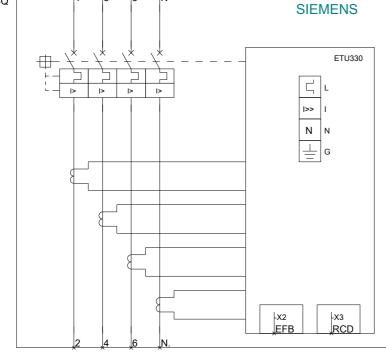
http://ausschreibungstexte.siemens.com/tiplv











last modified:

11.03.2015