Mounting Pads 22590.0610



Product Description

Mounting pads can be used as foot or thrust pad. Not parallel bearing surfaces up to 15° degrees can be compensated.

Material

Ball element with bolt

• Stainless steel 1.4305

Lock nut

• Stainless Steel A2, ISO 4032

Pad

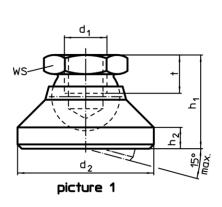
• Stainless steel 1.4305

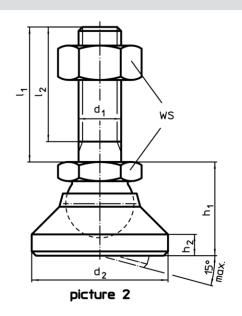
More information

Notes

For the versions d_1 = M10 and M12 the lock nut conforms to DIN 934.

Drawing





Order information

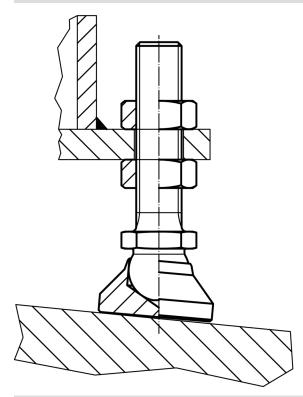
Dimensions						ws	Load capacity for static load		I	Art. No.
d ₁	I ₁	d ₂	l ₂	h ₁ ~	h ₂		max.	max.		
[mm]						[mm]	[kN]	[°C]	[9]	
pad and ball element with bolt from steel – picture 2, stainless steel										
М6	60	20	57	14	2.5	10	8	250	29	22590.0610



Erwin Halder KG

www.halder.com Page 1 of 2 Published on: 8.7.2022

Application example



Compliance

RoHS compliant

Compliant according to Directive 2011/65/EU and Directive 2015/863

Does not contain SVHC substances

No SVHC substances with more than 0.1% w/w contained - SVHC list [REACH] as of 10.06.2022

Erwin Halder KG

Does not contain Proposition 65 substances

No Proposition 65 substances included https://www.P65Warnings.ca.gov/

Free from Conflict Minerals

This product does not contain any substances designated as "conflict minerals" such as tantalum, tin, gold or tungsten from the Democratic Republic of Congo or adjacent countries.



www.halder.com Page 2 of 2

Published on: 8.7.2022