


PCB SUPPORT SYSTEM



Securing PCBs in place during hand soldering sometimes becomes a tricky task. PCB edge-connectors or dense population of components can make clamping and supporting PCBs difficult, especially if PCB are asymmetrical or non-rectangular.

MARTIN PCB support tools use magnets and are flexible to move on a steel plate to secure a PCB at its optimum location. The PCB supports are designed to clamp the PCB typically over a bottom heater. PCB Holders are top-justified and spring loaded for repeatable positioning. This simple method has proven to be reliable over many years.

To accommodate different size bottom heaters, two PCB support heights are available: One with a free clearance of 55,5mm and one with 40,5mm.

For large size PCBs, MARTIN offers bottom side supports which can be installed underneath the PCB. Providing bottom side support, sometimes necessary for some applications to prevent deflection and to maintain co-planar surfaces.

TECH INFO – PCB SUPPORT SYSTEM

PCB Support Tools 40.5mm Series

HF00.0018	Handy Fix 03/06 base plate only 280*380mm²			1 piece
SF30.0004	PCB Support 40.5mm 1.5mm thickness	13 mm D K	The same of the sa	1 piece
SF30.0005	PCB Support 40.5mm 3mm thickness	12 12 mm 0 0 0	MANA	1 piece
SF03.0004	PCB Magnet Holder 40.5mm for IR/IRD/IRH/IRF/HIF and DL/RD		ما ^{ستا} لہ	1 piece
SF03.0014	PCB Magnet Holder Easy Lock 40.5mm (snap) for IR/IRD/IRH/IRF/HIF and DL/RD			1 piece
SF03.0010	PCB Support Rail 40.5mm for IR/IRD/IRH/IRF/HIF and DL/RD	The state of the s	5 5	1 piece
SF33.0010	PCB Magnet Holder Rail 40.5mm for IR/IRD/IRH/IRF/HIF and DL/RD	Sandan a san		1 piece
SF01.0100	PCB Clip For Use With SF03.0010 and SF33.0014			1 piece
SF03.0019	PCB Clamping Holder 40.5mm with 3 fingers for IR/IRD/IRH/IRF/HIF and DL/RD	The state of the s		1 piece
SF36.1005	PCB Flex Support 40.5mm "18 pin" l=760	Property and the same		1 piece
SF36.1002	PCB Flex Support 40.5mm "12 pin" l=520	But the state of t	M	1 piece
SF36.1001	PCB Flex Support 40.5mm "10 pin l=440mm	Branch and a second	M	1 piece
SF36.1003	PCB Fix Support 40.5mm "4 pin" 350mm			1 piece
SF36.1004	PCB Fix Support 40.5mm "6 pin" 515mm			1 piece
SF36.1007	PCB Fix Support 40.5mm "9 pin" 760mm			1 piece

TECH INFO – PCB SUPPORT SYSTEM

PCB Support Tools 55.5mm Series

HF00.0000	Handy Fix 01 Base Plate 380*200*55,5mm³		1 piece
SF03.0002	PCB Magnet Holder 55.5mm for HB 03/04, HF 04/05/06		1 piece
SF03.0012	PCB Magnet Holder Easy Lock 55.5mm (snap) for HB 03/04, HF 04/05/06		1 piece
SF03.0005	PCB Magnet Holder adjustable 55,5mm =>69.5, for HB 03/04, HF 04/05/06		1 piece
SF03.0011	PCB-Support-Rail for HB03/04, Handy Fix, H=55,5mm, L=223mm	The same and the s	1 piece
SF33.0014	PCB Magnet Holder Rail for HB03/04, H=55,5mm, L=300mm	The same and the s	1 piece
SF01.0100	PCB Clip For Use With SF03.0010 and SF33.0014		1 piece
SF04.0020	PCB Clamping Holder with 3 fingers, 55.5mm=>69.5, for HB 03/04, HF 04/05/06		piece

+49 (0)8153 9329-30 +49 (0)8153 9329-39

www.martin-smt.de

Fon:

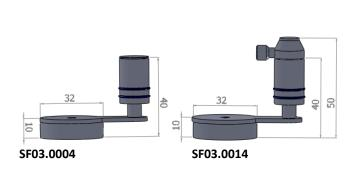
Fax.:

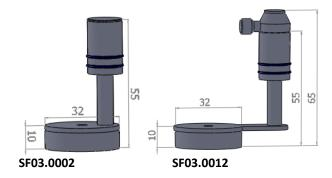
Web:

TECH INFO – PCB SUPPORT SYSTEM

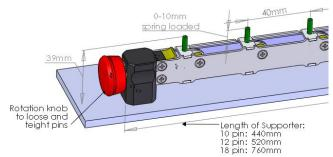
Dimensions and Sizes

Technical Details of Magnet Holder



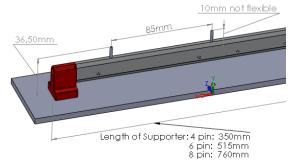


Technical Details of Flex-Support




SF36.1001 and SF36.1002 and SF36.1005

Technical Details of Fix-Support



SF36.1003 and SF36.1004 and SF36.1007

Technical Details of PCB Support Rails and Magnet Holder Rails - Series 40,5mm





Technical Details of PCB Support Rails and Magnet Holder





MARTIN GmbH Argelsrieder Feld 1b 82234 Wessling / Germany Fon: +49 (0)8153 9329-30 Fax.: +49 (0)8153 9329-39 Web: www.martin-smt.de

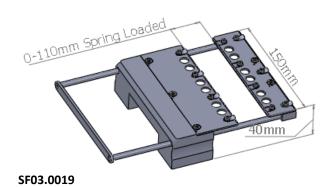
We refer to our delivery conditions Subject to change without notice

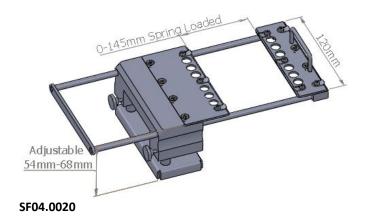
PCB SUPPORT_e V_2013_07_31.docx

TECH INFO - PCB SUPPORT SYSTEM

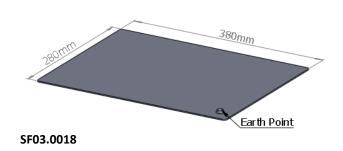
Dimensions and Sizes

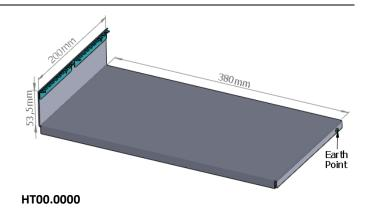
Technical Details of Magnet Clamp Holder





Technical Details of Base Plates





Technical Details of PCB Support

