## **SIEMENS**

#### Data sheet

#### 3RA2110-0KE15-1AP0



LOAD FEEDER FUSELESS DIRECT START, AC 400V, SZ S00 0.9. . .1.25A, AC 230V SPRING-LOADED CONNECTION FOR RAIL-MOUNTING, TYPE OF COORDINATION 2, IQ = 150KA (ALSO FULFILLS TYPE OF COORDINATION 1) 1NO (CONTACTOR)

product brand name	SIRIUS
Product designation	non-fused load feeders 3RA2
Manufacturer article number	
<ul> <li>of the supplied contactor</li> </ul>	3RT2015-2AP01
<ul> <li>of the supplied circuit-breakers</li> </ul>	3RV2011-0KA20
<ul> <li>of the supplied link module</li> </ul>	3RA2911-2AA00

General technical data:		
Insulation voltage		
<ul> <li>with degree of pollution 3 Rated value</li> </ul>	V	690
Shock resistance		
• acc. to IEC 60068-2-27		6g / 11 ms
Surge voltage resistance Rated value	kV	6
Type of assignment		2
Protection class IP		
• on the front		IP20

Main circuit:		
Number of poles for main current circuit		3
Adjustable response value current of the current-	Α	0.9 1.25
dependent overload release		
Operating voltage		
Rated value	V	690
<ul> <li>at AC-3 Rated value maximum</li> </ul>	V	690
Operating frequency Rated value	Hz	50 60
Operating current		
• at AC-3		

— at 400 V Rated value	Α	1.1
Operating power		
• at AC-3		
	۱۸/	270
— at 400 V Rated value	W	370
— at 500 V Rated value	W	550
— at 690 V Rated value	W	750
Control circuit/ Control:		
Control supply voltage with AC		
● at 50 Hz Rated value	V	230
at 60 Hz Rated value	V	230
Apparent holding power of the magnet coil with AC	V·A	4.2
Auxiliary circuit:		
Product expansion Auxiliary switch		Yes
Protective and monitoring functions:		
Trip class		CLASS 10
Design of the overload circuit breaker		thermal (bimetallic)
UL/CSA ratings:		
Full-load current (FLA) for three-phase AC motor		
• at 480 V Rated value	Α	1.25
yielded mechanical performance [hp]		
• for three-phase AC motor at 460/480 V Rated	metric	0.5
value	hp	
• for three-phase AC motor at 575/600 V Rated	metric	0.5
value	hp	
Short-circuit:		
Product function Short circuit protection		Yes
Design of the short-circuit trip		magnetic
Conditional short-circuit current (Iq)		
• at 690 V acc. to IEC 60947-4-1 Rated value	Α	100 000
• at 400 V acc. to IEC 60947-4-1 Rated value	Α	153 000
• at 500 V acc. to IEC 60947-4-1 Rated value	Α	100 000
Installation/ mounting/ dimensions:	_	
mounting position		vertical
Mounting type		screw and snap-on mounting onto 35 mm standard mounting rail
Height	mm	197.6
Width	mm	45
Depth	mm	97.1
Required spacing		
• for grounded parts		
.s. grounded parte		

— forwards	mm	0
— Backwards	mm	0
— upwards	mm	20
— at the side	mm	9
— downwards	mm	10
• for live parts		
— forwards	mm	0
— Backwards	mm	0
— upwards	mm	20
— downwards	mm	10
— at the side	mm	9
Connections/ Terminals:		
Type of electrical connection		
• for main current circuit		spring-loaded terminals
Safety related data:		
B10 value with high demand rate acc. to SN 31920		1 000 000
Proportion of dangerous failures		
<ul> <li>with high demand rate acc. to SN 31920</li> </ul>	%	73
Protection against electrical shock		finger-safe
Mechanical data:		

S00

Ambie	ent te	mpera	ture
Ambie	nt cc	nditio	ns:

Size of load feeder

during operation
 during storage
 C -20 ... +60
 C -50 ... +80

• during transport °C -50 ... +80

### Certificates/ approvals:

# General Product Approval For use in hazardous Conformity Certificates locations











Special Test Certificate

#### **Test Certificates**

#### **Shipping Approval**

Declaration of the Compliance with the order

Type Test
Certificates/Test
Report









GL

#### **Shipping Approval**

#### other





Declaration of Conformity

Environmental Confirmations

other

#### Further information

Information- and Downloadcenter (Catalogs, Brochures,...)

http://www.siemens.com/industrial-controls/catalogs

Industry Mall (Online ordering system)

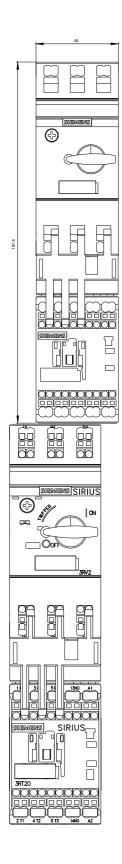
http://www.siemens.com/industrymall

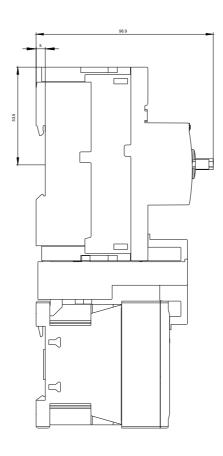
Cax online generator

http://support.automation.siemens.com/WW/CAXorder/default.aspx?lang=en&mlfb=3RA21100KE151AP0

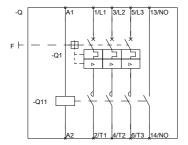
Service&Support (Manuals, Certificates, Characteristics, FAQs,...) http://support.automation.siemens.com/WW/view/en/3RA21100KE151AP0/all

Image database (product images, 2D dimension drawings, 3D models, device circuit diagrams, EPLAN macros, ...) http://www.automation.siemens.com/bilddb/cax\_de.aspx?mlfb=3RA21100KE151AP0&lang=en





DIEREDATANICA ERABIZADEO G, SIGRESOLONGSL.



DOPAEDCHESEIDAERT FANS MIDENS SSZ S00

last modified: 11.03.2015