



# **OSLON® SSL80 1 PowerStar Whites**

ILH-ON01-xxxx-SC211-xx Series

### **Product Overview**

At the heart of each PowerStar is an OSLON<sup>®</sup> SSL 80 ThinGan LED. OSLON<sup>®</sup> SSL can be driven up to 1300mA while OSRAM's latest power chip technology remains efficient even at the highest drive currents. A low thermal resistance of 3.7K/W ensures cool running and a highly efficient product. PowerStars are compact, powerful LED light sources built on aluminium substrates for optimal thermal management. Available with 200mm wires as

standard.

### **Applications**

- General Lighting
- Decorative Lighting
- Task Lighting
- Spot Lighting
- Downlighters
- Retail and Entertainment Lighting

### **Technical Features**

- OSLON<sup>®</sup> SSL 80 1 PowerStars contain OSLON<sup>®</sup> SSL 80 LED with integral 80 degree silicone resin Lenses
- Up to 100,000 Hour lifetime to 70% of original brightness
- Mounting holes using M3 screws allows easy installation
- Size (L x W x H): 20mm x 20mm x 3.85mm
- Available with 200mm connecting wires
- Secondary Lens can be fitted check suitable options in Lens and Reflector section
- Suitable Heatsinks available check suitable options in Heatsink section
- Matching Power Supply available check suitable options in Power Supply section
- PowerStars can be linked together to produce longer chains
- Current range 100 to 1300mA

\*This datasheet should be read in conjunction with the relevant OSRAM Opto Semiconductors data on the LED used





**IHSATA** 

1

### **Important Information and Precautions**

- The PowerStar's LED, when powered up, is very bright. Thus it is advised that you do not look directly at it. Turn the PowerStar away from you and do not shine into the eyes of others.
- PowerStars will overheat in operation if not attached to a suitable Heatsink. Over heating can cause failure or irreparable damage.
- Do not operate PowerStars with a Power Supply with unlimited current. Connection to constant voltage Power Supplies that are not current limited may cause the PowerStar to consume current above the specified maximum and cause failure or irreparable damage.
- PowerStars, when operated, can reach high temperatures thus there is risk of injury if they are touched.
- DO NOT HOT PLUG ON LED SIDE OF POWER SUPPLY.
- DO NOT TOUCH or PUSH on the LED as this can cause irreparable damage

ILS PART NUMBER	Colour	Colour Temp*	Typical Wattage §		Forward	Flux †	Radiance	Relevant OS- RAM LED Data	
NUMBER		(Degrees Kelvin)	at 350mA	at 700mA	Voltage	at 350mA	Angle	KAM LED Data	
ILH-ON01-FLWH- SC211-WIR200.	Flame White	2500K	0.99W	2.17W	2.7-3.2V	104 lm	80° (±40°)	GWCS8PM1.EM	
ILH-ON01-HWWH- SC211-WIR200.	Hot White	2700K	0.99W	2.17W	2.7-3.2V	112 lm	80° (±40°)	GWCS8PM1.EM	
ILH-ON01-WMWH- SC211-WIR200.	Warm White	3000K	0.99W	2.17W	2.7-3.2V	112 lm	80° (±40°)	GWCS8PM1.EM	
ILH-ON01-QZWH- SC211-WIR200.	Quartz White	3500K	0.99W	2.17W	2.7-3.2V	112 lm	80° (±40°)	GWCS8PM1.EM	
ILH-ON01-NUWH- SC211-WIR200.	Neutral White	4000K	0.99W	2.17W	2.7-3.2V	121 lm	80° (±40°)	GWCS8PM1.EM	
ILH-ON01-MEWH- SC211-WIR200.	Medium White	4500K	0.99W	2.17W	2.7-3.2V	121 lm	80° (±40°)	GWCS8PM1.EM	
ILH-ON01-WHWH- SC211-WIR200.	White	5000K	0.99W	2.17W	2.7-3.2V	121 lm	80° (±40°)	GWCS8PM1.EM	
ILH-ON01-STWH- SC211-WIR200.	Street White	5700K	0.99W	2.17W	2.7-3.2V	130 lm	80° (±40°)	GWCS8PM1.PM	
ILH-ON01-ULWH- SC211-WIR200.	Ultra White	6500K	0.99W	2.17W	2.7-3.2V	130 lm	80° (±40°)	GWCS8PM1.PM	

### **Product Options**

\*Due to the special conditions of the manufacturing processes of LEDs, the typical data of technical parameters can only reflect statistical figures and do not necessarily correspond to the actual parameters of each single product which could differ from the typical data. § Tolerance +/- 10%

† Measured with 20mS 350mA pulse at 85°c



## **Minimum and Maximum Ratings**

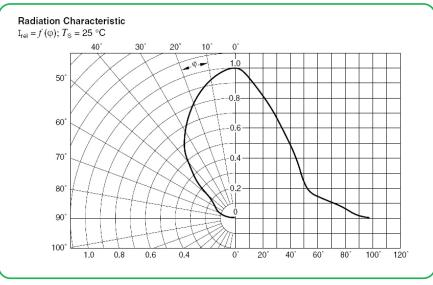
ILS PART NUMBER	Operating Temperature at Tc-Point [°C]*	Storage Temperature [°C]*	Forward Current per chip [mA]*	Reverse Voltage [Vdc]*
ILH-ON01-FLWH-SC211- WIR200.	70°C max	- 40 to 110°C	1,300mA max	not designed for reverse voltage
ILH-ON01-HWWH-SC211- WIR200.	70°C max	- 40 to 110°C	1,300mA max	not designed for reverse voltage
ILH-ON01-WMWH-SC211- WIR200.	70°C max	- 40 to 110°C	1,300mA max	not designed for reverse voltage
ILH-ON01-QZWH-SC211- WIR200.	70°C max	- 40 to 110°C	1,300mA max	not designed for reverse voltage
ILH-ON01-NUWH-SC211- WIR200.	70°C max	- 40 to 110°C	1,300mA max	not designed for reverse voltage
ILH-ON01-MEWH-SC211- WIR200.	70°C max	- 40 to 110°C	1,300mA max	not designed for reverse voltage
ILH-ON01-WHWH-SC211- WIR200.	70°C max	- 40 to 110°C	1,300mA max	not designed for reverse voltage
ILH-ON01-STWH-SC211- WIR200.	70°C max	- 40 to 110°C	1,300mA max	not designed for reverse voltage
ILH-ON01-ULWH-SC211- WIR200.	70°C max	- 40 to 110°C	1,300mA max	not designed for reverse voltage

\* Exceeding maximum ratings for operating and storage temperature will reduce expected life time or destroy the LED module.

Exceeding maximum ratings for operating voltage will cause hazardous overload and will likely destroy the LED module.

The temperature of the LED module must be measured at the Tc-Point according to EN60598-1 in a thermally constant status with a temperature sensor or a temperature sensitive label.

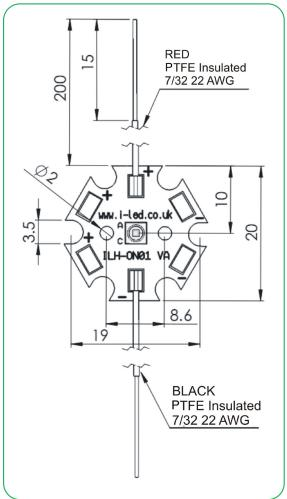
## **Radiation of single LED**





Intelligent LED Solutions, Unit 2, Berkshire Business Centre, Berkshire Drive, Thatcham, Berkshire, RG19 4EW Telephone: +44 (0)1635 294606 Email: info@i-led.co.uk Web: www.i-led.co.uk A division of Intelligent Group Solutions Ltd

## Technical Drawing with cables (mm)



3D drawing files are available on request from ILS. Please call or email



4

### **OSLON® SSL 80 1 PowerStar Lens and Reflector Options**

LEDiL precision-engineered Lenses and Reflectors allow for rapid deployment of all types of light fixtures, including street lights, wall-wash, high-bay, sconces, emergency beacons, parking garage/low-bay, MR and AR downlights, and dock lights. Precision-engineered for maximum efficiency and durability, LEDiL Lenses and Reflectors are released alongside the latest product releases from our LED suppliers. You select the best LED for the application; choose LEDiL and you're selecting the best optical solution as well.




#### Lenses

	OSLON 80	OSLON 150	OSLON SQUARE	
ILS Part Number	Beam Angle (FWHM)	Beam Angle (FWHM)	Beam Angle (FWHM)	Mounting Type
LEILA-XX	7, 10, 23, 11 + 38, 46	5 ,6, 11 ,22, 9 + 42, 34	10, 16, 24, 27	Pin, Glue, Tape
EMILY-XX	11, 18, 44 + 10, 28, 40, 42 + 9	11, 12, 20, 44 + 12, 30, 40, 42 + 8	61	Pin, Tape
FLARE MINI-X	83 + 11	9 + 117	12 + 104, 20 + 90, 92 + 21	Glue & Pin, Glue, Tape
HEIDI-XX	6, 7, 14, 28, 32, 47, 9 + 42, 47 + 8, 8 + 39	7, 9, 14, 26, 32, 50 + 8, 9 + 48, 36 + 8	10, 12, 29, 34, 48, 48 + 12	Pin, Tape
TINA-XX	11, 12, 24, 48, 66, 34 + 12	10, 14, 30, 50, 32 + 14	Measurement data available shortly	Pin, Tape & Tape
TINA2-XX	9, 10, 11, 12, 31, 32, 12 + 35, 35 + 13	10, 11, 12, 14, 30, 53, 38 + 13, 39 + 12	12, 13, 16, 23, 29, 30, 13 + 33	Pin, Tape & Glue
TINA3-XX	11, 20, 36, 46, 51, 69, 36 + 52	9, 37, 44, 68, 53 + 36	62 + 50	Pin, Tape
LISA2-XX	16, 23 ,36, 61, 70, 76, 48 + 19	16, 23, 25, 45, 46, 83, 94, 48 + 19	21, 29.5, 47.5, 58 ,82, 89, 10 + 40	Clips, Glue & Pin, Glue
LAURA-XX	11, 14, 30, 43, 40 + 12	7, 11, 12, 26, 34, 36 + 10	9, 12, 13, 16, 27, 29, 44, 39 + 14	Pin, Tape
JULIA-X	64 + 158	120 159	Measurement data available shortly	Pin, Tape & Pin, Glue
STRADA-XX	92, 99, 92 + 142, 161, +more	92 + 142, 148 + 170 +more	137 + 167	Screw, Pin, Tape
IRIS-XX	4	4	Measurement data available shortly	Screw, Pin, Tape
LARISSA	16, 23 ,36, 61, 70, 76, 48 + 19	16, 23, 25, 45, 46, 83, 94, 48 + 19	21, 29.5, 47.5, 58 ,82, 89, 10 + 40	Clips, Glue & Pin, Glue

### Reflectors

	OSLON+ 80	OSLON+ 150	OSLON SQUARE	
ILS Part Number	Beam Angle (FWHM)	Beam Angle (FWHM)	Beam Angle (FWHM)	Mounting Type
LISA2-XX	76	83	82	Glue,Pin
MIRRELLA-XX	Measurement data available shortly	Measurement data available shortly	14,32,50	Pin and Glue
BOOMERANG	Measurement data available shortly	Measurement data available shortly	Measurement data available shortly	Glue
RITA	Measurement data available shortly	Measurement data available shortly	Asymetric	







Intelligent LED Solutions, Unit 2, Berkshire Business Centre, Berkshire Drive, Thatcham, Berkshire, RG19 4EW Telephone: +44 (0)1635 294606 Email: info@i-led.co.uk Web: www.i-led.co.uk A division of Intelligent Group Solutions Ltd

### **OSLON® SSL 80 1 PowerStar Heatsink Options**

ILS has a series of Aluminium Alloy Heatsinks to be used with our standard range of PowerStars and PowerClusters. These Heatsinks are supplied with fixing screws for the light engine and for fixing to a base plate. They also come with Thermal Interface Material (TIM) attached to the top surface. More versions will be introduced over the coming months and we are also happy to manufacture custom Heatsinks to your request. Operates under the<br/>recommended ILS<br/>junction temperatureOperates under the<br/>recommended LED<br/>maximum junction<br/>temperatureNot suitable for useHeatsink not<br/>designed for use with<br/>this product

ILS Product		No Heatsink, in free air	ILA-HSINK-STAR-50X20MM	ILA-HSINK-STAR-50X40MM	ILA-HSINK-STAR-50X60MM	ILA-HSINK-STAR-50X80MM	ILA-HSINK-70X70X55MM	ILA-HSINK-78X46X25MM
OSLON 1 PowerStars	350mA							
	700mA							
	1000mA							
<b>OSLON</b> 4 PowerStars	350mA							
	700mA							
	1000mA							
OSLON 9 PowerStars	350mA							
	700mA							
	1000mA							
OSLON 16 PowerClusters	350mA							
	700mA							
	1000mA							





Intelligent LED Solutions, Unit 2, Berkshire Business Centre, Berkshire Drive, Thatcham, Berkshire, RG19 4EW Telephone: +44 (0)1635 294606 Email: info@i-led.co.uk Web: www.i-led.co.uk A division of Intelligent Group Solutions Ltd

## **OSLON® SSL 80 1 PowerStar Power Supply Options**

ILS has a comprehensive range of standard Power Supplies. The table below shows the total number of ILS products each Power Supply can drive.

Additional Power Supplies are being introduced so please call us or check our website for the latest offering.

ILS Driver Part No.	Rating	Current	OSLON®80 1+ PowerStar	
IZC035-004F-4065C-SAL	4W	350mA	2-3	
IZC070-004F-4065C-SAL	4W	700mA	2	CRUE:: (C CRUE:: CC CRUE:: CC CC CC CRUE:: CC
IZC035-008F-5065C-SA	8₩	350mA	2-11	
IZC070-008F-5065C-SA	8₩	700mA	2-3	
IZC035-017F-0067A-SA	17W	350mA	3-15	
IZC035-018T-9500A-SX	18W	350mA	6-16	In the second se
IZC050-018T-9500A-SX	18W	500mA	4-11	The second secon
IZC070-018T-9500A-SX	18W	700mA	3-8	
IZC070-035F-0067C-SA	35W	700mA	4-15	
IZC045-040A-9266C-SA	40W	450mA	12-27	

ILS Driver Part No.	Rating	Current	OSLON®80 1+ PowerStar	
IZC095-040M-9067C-SAL	40W	950mA	10-13	
IZC070-050A-9267C-SA	50W	700mA	9-22	
IZC050-060F-9067C-QA	60W	500mA	15-34	
IZC070-075A-9267C-SA	75W	700mA	20-33	A Constant of the Constant of

## **Thermal Interface Material Options**

ILS have produced a range of High-performance, cost effective Thermal Interface Materials to match perfectly their standard products. Our product fills the air pockets between the two surfaces, forming a continuous layer to conduct heat away from the LED to the Heatsink.

ILS offer our TIM in three options - double sided adhesive, single sided adhesive and non adhesive.

Product	Non Adhesive	Single Sided Adhesive	Double Sided Adhesive	
PowerStar	ILA-TIM-STAR-OA	ILA-TIM-STAR-1A	ILA-TIM-STAR-2A.	

Other sizes are available, including customised parts



8

## **Assembly Information**

- The mounting of the OSLON® SSL 80 1 PowerStar has to be on a metal Heatsink.
- In order to optimise the thermal management, the metal surface needs to be clean (dirt and oil free) and planar for the best contact with the LED module. A thermal grease or heat transfer material is highly recommended.

## **Safety Information**

- The LED module itself and all its components must not be mechanically stressed.
- Assembly must not damage or destroy conducting paths on the circuit board.
- The mounting of the module is carried out by attaching it at the mounting holes. Metal mounting screws must be insulated with synthetic washers to prevent circuit board damage and possible short circuiting.
- To avoid mechanical damage to the connecting cables, the boards should be attached securely to the intended substrate. Heavy vibration should be avoided.
- Observe correct polarity!
- Depending on the product, incorrect polarity will lead to emission of red or no light. The module can be destroyed!
- Pay attention to standard ESD precautions when installing the OSLON® SSL80 1 PowerStars.
- The OSLON<sup>®</sup> SSL 80 1 PowerStars, as manufactured, have no conformal coating and therefore offer no inherent protection against corrosion.
- Damage by corrosion will not be accepted as a materials defect claim. It is the user's responsibility to provide suitable protection against corrosive agents such as moisture and condensation and other harmful elements.
- For outdoor usage, a housing is definitely required to protect the board against environmental influences. The design of the housing must correspond to the IP standards in the application. It is also the responsibility of the user to ensure any housings or modifications keep the Tc junction temperature to within stated ranges.
- To also ease the luminaire/installation approval, electronic control gear for LED or LED modules should carry the CE mark and be ENEC certified. In Europe the declarations of conformity must include the following standards: CE: EC 61374-2-13, EN 55015, IEC 61547 and IEC 61000-3-2 ENEC: 61374-2-13 and IEC/EN 62384.
- The evaluation of eye safety occurs according to the standard IEC 62471:2006 ("photobiological safety of lamps and lamp systems"). Within the risk grouping system of this CIE standard, the LED specified in this data sheet falls into the class "moderate risk" (exposure time 0.25s). Under real circumstances (for exposure time, eye pupils, observation distance), it is assumed that no endangerment to the eye exists from these devices. As a matter of principle, however, it should be mentioned that intense light sources have a high secondary exposure potential due to their blinding effect. As is also true when viewing other bright light sources (e.g. headlights), temporary reduction in visual acuity and afterimages can occur, leading to irritation, annoyance, visual impairment and even accidents, depending on the situation.

## For further information please contact ILS

The values contained in this data sheet can change due to technical innovations. Any such changes will be made without separate notification.

