

Please be informed that the data shown in this PDF Document is generated from our Online Catalog. Please find the complete data in the user's documentation. Our General Terms of Use for Downloads are valid (http://phoenixcontact.com/download)

Flush-type connector, 8-position, PlugLink:straightLink:M12, A - standard, PCB mounting, SMD



Why buy this product

- Reduced mounting costs thanks to two-piece device connector
- Packaging available for automated pick and place assembly
- MI common pin assignments and codings available

Easy device integration thanks to mechanical port screw connections with threaded attachment, press-in contour or direct integration in the front plate



Key Commercial Data

Packing unit	60 STK
Minimum order quantity	60 STK
GTIN	4 046356 990066
GTIN	4046356990066
Weight per Piece (excluding packing)	4.410 g
Custom tariff number	85366990
Country of origin	Germany
Note	Made to Order (non-returnable)

Technical data

Ambient conditions

Ambient temperature (operation)	-55 °C 105 °C (Plug / socket)	
	-55 °C 105 °C (without mechanical actuation)	
Degree of protection	IP67 (correctly plugged in and locked)	
General		
Rated current at 40°C	2 A	



Technical data

General

Rated voltage	30 V
Rated surge voltage	0.8 kV
Number of positions	8
Insulation resistance	\geq 100 M Ω
Coding	A - standard
Standards/regulations	M12 connector IEC 61076-2-101 In line with
Overvoltage category	
Degree of pollution	3
Connection method	SMD
Insertion/withdrawal cycles	> 100
Mounting type	PCB mounting
Type of packaging	Тгау
Delivery state	with assembly pad
Material	
Flammability rating according to UL 94	V0
Contact material	CuZn
Contact surface material	Au
Contact carrier material	PA
Cable	
Standards/specifications	M12 connector IEC 61076-2-101 In line with
Standards and Regulations	
Standard designation	M12 connector
Standards/regulations	IEC 61076-2-101
Flammability rating according to UL 94	V0
Environmental Product Compliance	
China RoHS	Environmentally Friendly Use Period = 50

Drawings

For details about hazardous substances go to tab "Downloads",

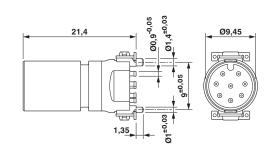
Category "Manufacturer's declaration"



Schematic diagram



Pin assignment M12 plug, 8-pos., view plug side



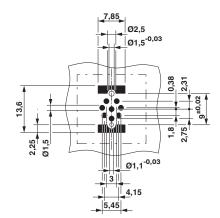
Dimensional drawing

M12 male connector contact carrier

Dimensional drawing

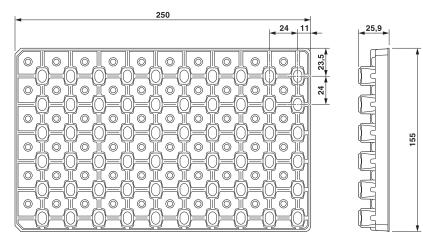
View of solder side

Drilling diagram



Soldering pad geometry

Dimensional drawing



SMD tray packaging



Classifications

eCl@ss

eCl@ss 5.1		27143423
eCl@ss 6.0		27143423
eCl@ss 8.0		27440103
eCl@ss 9.0		27440102
ETIM		
ETIM 5.0		EC002061
ETIM 6.0		EC002061
UNSPSC		
UNSPSC 13.2		39121413
Approvals		
Approvals		
Approvals		
EAC / cULus Recognized		
Ex Approvals		
Approval details		
EAC	EAC	B.01742
cULus Recognized	c FN us	http://database.ul.com/cgi-bin/XYV/template/LISEXT/1FRAME/index.htm E221474-20160506
Nominal current IN		2 A

Accessories

Accessories

Panel mounting base



Accessories

Housing screw connection - SACC-BP-M-M12/M15-6-SMD - 1414000



Housing screw connection, PlugLink:M12, Rear mounting, M15 x 1

Housing screw connection - SACC-BP-M-M12/M15-6-SMD SCO - 1414002



Housing screw connection, PlugLink:M12-SPEEDCON, Rear mounting, M15 x 1

Housing screw connection - SACC-FP-M-M12/M14 SMD - 1412078



Housing screw connection, PlugLink:M12, Front mounting, M14 x 1

Housing screw connection - SACC-FP-M-M12/PRESS SMD - 1412080



Housing screw connection, pin, for the two-part M12 SMD connector, for press-in mounting.

Phoenix Contact 2016 © - all rights reserved http://www.phoenixcontact.com