





Model Number

VB14N-600-R

Barcode scanner

Features

- Grid scanner
- Simple operation via function keys: test mode, code teaching and code optimization
- Code reconstructor
- Connect up to 32 scanners
- Sturdy aluminum housing
- Two serial interfaces RS 232 / RS 485
- Engine control (On/Off) possible
- Degree of protection IP65

Function

The VB14N-600-R is a grid scanner for 1D barcodes. With its high-performance optics and code reconstruction, the scanner offers a high level of reliability in reading difficult-todetect 1D barcodes.

A function key and several LEDs on the barcode scanner provide support when parameterizing, teaching in barcodes, and testing. In live operation, the LEDs provide information about the relevant read status.

You can establish a high-speed connection between up to 32 devices. This connection enables data to be recorded in a quicker and more efficient manner, without the need for an additional external multiplexer.

The corresponding PC software makes parameterization simple.

Technical	Data
General speci	fication

Light source laser diode Light type modulated visible red light Laser nominal ratings LASER LIGHT, DO NOT STARE INTO BEAM Note Laser class 2 Wave length 650 nm Beam divergence < 1.5 mrad Pulse length 1.5 ms Repetition rate 200 Hz max. pulse energy 3.26 µJ Scan rate 600 ... 1000 s⁻¹ 190 ... 600 mm Read distance Angle of divergence 50° Optical face front or on side (with deviation mirror) Resolution 0.35 mm (14 mils)

Indicators/operating means

Operation indicator LED blue: Power on, LED green: Ready to read (READY), LED green: Read successfully (GOOD), LED yellow: External trigger signal pending (TRIGGER), LED yellow: Communication active (COM), LED red: "no read" (STATUS)

Electrical specifications

10 ... 30 V DC Operating voltage U_B Power consumption max 5 W

Interface

serial, RS-232 and RS-485 up to 115.2 kBit/s Interface type

ID-NET™ up to 1 Mbit/s

Input 1

Input type External triggering

Output

Signal output 2, programmable, optocoupled

Switching voltage max. 40 V DC Switching current max. 40 mA 1 V at load current ≤ 10 mA Voltage drop

Ambient conditions

Ambient temperature 0 ... 45 °C (32 ... 113 °F) Storage temperature -20 ... 70 °C (-4 ... 158 °F) Relative humidity 90 %, noncondensing

Shock resistance IEC 68-2-27 Test EA 30G; 11 ms; 3 impacts on each axis Vibration resistance IEC 68-2-6 Test FC 1.5 mm; 10 ... 55 Hz; 2 hours on each axis

Mechanical specifications

Degree of protection IP65

Connection 1 m cable with 25-pin Sub-D connector

Material

Housing aluminum Mass 330 g

Compliance with standards and directives

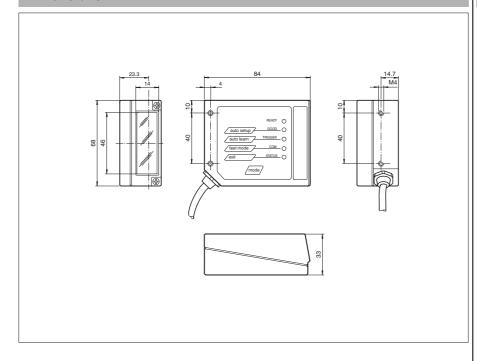
EMC Directive 2004/108/EC Directive conformity Standard conformity

Noise immunity EN 61000-6-2:2005


Emitted interference EN 55022 EN 60529 Degree of protection

IEC 60825-1:2007 Complies with 21 CFR 1040.10 and 1040.11 Laser class except for deviations pursuant to Laser Notice No. 50, dated

Dimensions



Electrical connection



25-pin D-sub connector pinout

Pin	Name	Function	Function			
9, 13	+UB	Power supply	Power supply input voltage +			
25	GND	Power supply	Power supply input voltage -			
1	GND Chassis	Cable shield of	Cable shield connected to chassis			
18	IN TRG + (A)	External Trigg	External Trigger A +			
19	IN TRG - (B)	External Trigg	External Trigger B -			
6	IN 2 + (A)	Input 2 A +	Input 2 A +			
10	IN 2 - (B)	Input 2 B -	Input 2 B -			
8	OUT 1 +	Output 1 +	Output 1 +			
22	OUT 1 -	Output 1 -	Output 1 -			
11	OUT 2 +	Output 2 +	Output 2 +			
12	OUT 2 -	Output 2 -	Output 2 -			
20	RX RS232	Auxiliary RS2	Auxiliary RS232			
21	TX RS232	Auxiliary RS2	Auxiliary RS232			
23	ID +	High speed in	High speed internal network ID-NET +			
24	ID -	High speed in	High speed internal network ID-NET -			
14, 15, 16, 17	NC	Not connected	Not connected			
Pin		RS232	RS485 full-duplex	RS485 half-duplex		
2		TX	TX +	RTX +		
3	Main	RX	RX +			
4	interface	RTS	TX -	RTX -		
5	signals	CTS	RX -			
7		SGND	SGND	SGND		

Accessories

CBX100

Connector box for barcode scanner

OM-VB14N

oscillating mirror for the VB14N barcode scanner series

DM-VB14N-90

Deviation mirror for barcode scanner series VB14

DM-VB14N-102

Deviation mirror for barcode scanner series VB14

CBX500-KIT-B6

CBX500-KIT-B17

CBX500-KIT-B19-IP54

CBX500-KIT-B19-IP65

Other suitable accessories can be found at www.pepperl-fuchs.com

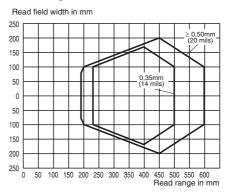


FPEPPERL+FUCHS

Curves / diagrams

Reading characteristics

VB14N-600



Laser notice laser class 2

- The irradiation can lead to irritation especially in a dark environment. Do not point at people!
- Caution: Do not look into the beam!
- Maintenance and repairs should only be carried out by authorized service personnel!
- Attach the device so that the warning is clearly visible and readable.
- Caution Use of controls or adjustments or performance of procedures other than those specified herein may result in hazardous radiation exposure.