SIEMENS

Data sheet

3RA2110-1DE15-1AP0



LOAD FEEDER FUSELESS DIRECT START, AC 400V, SZ S00 2.2. . .3.2A, AC 230V SPRING-LOADED CONNECTION FOR RAIL-MOUNTING, TYPE OF COORDINATION 2, IQ = 150KA (ALSO FULFILLS TYPE OF COORDINATION 1) 1NO (CONTACTOR)

product brand name	SIRIUS
Product designation	non-fused load feeders 3RA2
Manufacturer article number	
 of the supplied contactor 	3RT2015-2AP01
 of the supplied circuit-breakers 	3RV2011-1DA20
 of the supplied link module 	3RA2911-2AA00

General technical data:		
Insulation voltage		
 with degree of pollution 3 Rated value 	V	690
Shock resistance		
• acc. to IEC 60068-2-27		6g / 11 ms
Surge voltage resistance Rated value	kV	6
Type of assignment		2
Protection class IP		
• on the front		IP20

Main circuit:		
Number of poles for main current circuit		3
Adjustable response value current of the current- dependent overload release	Α	2.2 3.2
Operating voltage		
Rated value	V	690
 at AC-3 Rated value maximum 	V	690
Operating frequency Rated value	Hz	50 60
Operating current		
• at AC-3		

— at 400 V Rated value	Α	2.7
Operating power		
• at AC-3		
— at 400 V Rated value	W	1 100
— at 500 V Rated value	W	1 500
— at 690 V Rated value	W	2 200
— at 690 V Kateu Value	VV	2 200
Control circuit/ Control:		
Control supply voltage with AC		
● at 50 Hz Rated value	V	230
at 60 Hz Rated value	V	230
Apparent holding power of the magnet coil with AC	V·A	4.2
Auxiliary circuit:		
Product expansion Auxiliary switch		Yes
Protective and monitoring functions:	_	
Trip class		CLASS 10
Design of the overload circuit breaker	_	thermal (bimetallic)
		, ,
UL/CSA ratings:		
Full-load current (FLA) for three-phase AC motor	•	2.0
at 480 V Rated value	A	3.2
yielded mechanical performance [hp]		
 for three-phase AC motor at 200/208 V Rated value 	metric hp	0.5
 for three-phase AC motor at 220/230 V Rated value 	metric hp	0.75
 for three-phase AC motor at 460/480 V Rated value 	metric hp	1.5
• for three-phase AC motor at 575/600 V Rated	metric	2
value	hp	
Short-circuit:		
Product function Short circuit protection		Yes
Design of the short-circuit trip		magnetic
Conditional short-circuit current (Iq)		
● at 690 V acc. to IEC 60947-4-1 Rated value	Α	10 000
● at 400 V acc. to IEC 60947-4-1 Rated value	Α	153 000
• at 500 V acc. to IEC 60947-4-1 Rated value	Α	100 000
Installation/ mounting/ dimensions:		
mounting position		vertical
Mounting type		screw and snap-on mounting onto 35 mm standard
		mounting rail
Height	mm	197.6
Width	mm	45

Depth	mm	97.1
Required spacing		
• for grounded parts		
— forwards	mm	0
— Backwards	mm	0
— upwards	mm	20
— at the side	mm	9
— downwards	mm	10
• for live parts		
— forwards	mm	0
— Backwards	mm	0
— upwards	mm	20
— downwards	mm	10
— at the side	mm	9
Connections/ Terminals:		
Type of electrical connection		
• for main current circuit		spring-loaded terminals
Safety related data:		
B10 value with high demand rate acc. to SN 31920		1 000 000
Proportion of dangerous failures		
with high demand rate acc. to SN 31920	%	73
Protection against electrical shock		finger-safe
Mechanical data:		
Size of the circuit-breaker		S00
Size of load feeder		S00
Ambient conditions:		
Ambient temperature		
during operation	°C	-20 + 60
during storage	°C	-50 + 80
during transport	°C	-50 +80
Certificates/ approvals:		

General Product Approval For use in hazardous Conformity Certificates locations











Type Test
Certificates/Test
Report

Test Certificates

Shipping Approval

Special Test Certificate Declaration of the Compliance with the order









GL

Shipping Approval

other





Declaration of Conformity

Environmental Confirmations

other

Further information

Information- and Downloadcenter (Catalogs, Brochures,...)

http://www.siemens.com/industrial-controls/catalogs

Industry Mall (Online ordering system)

http://www.siemens.com/industrymall

Cax online generator

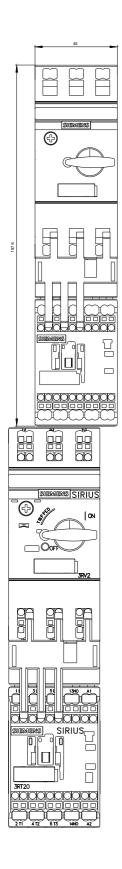
http://support.automation.siemens.com/WW/CAXorder/default.aspx?lang=en&mlfb=3RA21101DE151AP0

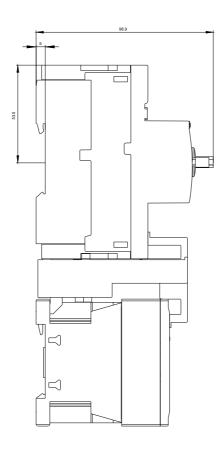
http://www.automation.siemens.com/bilddb/cax_de.aspx?mlfb=3RA21101DE151AP0&lang=en

Service&Support (Manuals, Certificates, Characteristics, FAQs,...) http://support.automation.siemens.com/WW/view/en/3RA21101DE151AP0/all

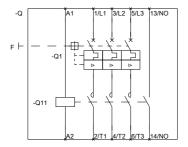
Image database (product images, 2D dimension drawings, 3D models, device circuit diagrams, EPLAN macros, ...)

3RA2110-1DE15-1AP0 Page 4/6





DIEREDATANICA ERABIZADEO G, SIGRESOLONGSL.



DOPAEDCHESEIDAERT FANS MIDENS SSZ S00

last modified:

11.03.2015