SIEMENS

Data sheet 3RR2241-2FA30



MONITORING RELAY ATTACHABLE TO CONTACTOR 3RT2. SIZE S00 STANDARD, DIGITAL ADJUSTABLE APPARENT/ACTIVE CURRENT MONIT. 1.6 - 16A, 20-400 HZ, 3-PHASE SUPPLY 24 V AC/DC 1 CO CONTACT, 1 SEMICOND. FOR ALARM AND WARNING MONITORING FOR CURRENT OVERSHOOT/UNDERSHOOT PHASE FAILURE, WIRE BREAK PHASE SEQUENCE FAULT CURRENT BLOCKING CURRENT WARNING AND ALARM THRESHOLDS WITH OR W/O ERROR LOG ONDELAY 0-99 S SPURIOUS PEAK SUPPR. 0-30 S BREAK AFTER FAULT 0-300 MIN SPRING-LOADED CONNECTION

General technical data:			
product brand name		SIRIUS	
Product designation		multi-phase current monitoring	
Design of the product		multi-phase current monitoring	
Size of contactor can be combined company-specific		S00	
Protection class IP			
• on the front		IP20	
of the terminal		IP20	
Insulation voltage for overvoltage category III according to IEC 60664 with degree of pollution 3 Rated value	V	690	
Installation altitude at height above sea level maximum	m	2 000	
Ambient temperature			
during storage	°C	-40 + 80	
 during operation 	°C	-25 + 60	
Electromagnetic compatibility		IEC 60947-1 / IEC 61000-6-2 / IEC 61000-6-4	
EMI immunity acc. to IEC 60947-1		ambience A (industrial sector)	
EMC emitted interference acc. to IEC 60947-1		ambience A (industrial sector)	
Shock resistance		15g / 11 ms	
Vibration resistance		10 55 Hz / 0.35 mm	
Surge voltage resistance Rated value	kV	6	
Operating apparent output Rated value	V·A	4	
Operating power Rated value	W	2.5	
Equipment marking acc. to DIN 40719 extended according to IEC 204-2 acc. to IEC 750		К	

Equipment marking acc. to DIN EN 61346-2		K
Mechanical service life (switching cycles) typical		10 000 000
Electrical endurance (switching cycles) at AC-15 at 230 V typical		100 000
Accuracy of digital display	_	+/-1 digit
Adjustable response delay time		
when starting	s	0 99
 with lower or upper limit violation 	s	0 30
Stand-by time for restart after fault	S	0.2
Phase number		3
Number of monitored phases		3
Product function		
 Overcurrent monitoring 		Yes
 Undercurrent monitoring 		Yes
 Overcurrent and undercurrent monitoring 		Yes
 Apparent current monitoring 		Yes
 active current monitoring 		Yes
• undercurrent detection DC		No
• undercurrent detection 1 phase		No
Overcurrent detection DC		No
Current window recognition DC		No
 undercurrent detection 3 phases 		Yes
Overcurrent detection 1 phase		No
 Voltage window recognition 3 phase 		No
Voltage window recognition 1 phase		No
phase sequence recognition		Yes
 can be activated or deactivated phase sequence recognition 		Yes
Auto-reset		Yes
External reset		No
Manual RESET		Yes
Adjustable response value current		
• 1	Α	1.6 16
• 2	Α	1.6 16
Factor as multiple of the current monitoring upper limit for the adjustable value of a blocking current		2 5
Response value residual current detection at 50/60 Hz typical	Α	1.5
Relative metering precision		
 relating to measured value 	%	5
Type of current for monitoring		AC
Measurable current with AC	Α	1.6 16

Adjustable switching hysteresis for measured current value	Α	0.1 3
Response time maximum	ms	200
Relative repeat accuracy	%	2
Temperature drift per °C	%/°C	0.1
Ampacity		
 for permanent overcurrent maximum permissible 	Α	16
 for overcurrent duration < 1 s maximum permissible 	Α	320

Supply voltage:		
Type of voltage of the supply voltage		AC/DC
Supply voltage frequency 1	Hz	50 60
Supply voltage 1		
 for DC Rated value 	V	24
• with AC		
— at 50 Hz Rated value	V	24
— at 60 Hz Rated value	V	24
Buffering time in the event of power failure minimum	ms	10

Circuit principle of the output relay Operating current at 17 V minimum Number of outputs as contact-less semiconductor switching element for signaling function Closed-circuit current / open- mA 5 1	-circuit current
Number of outputs as contact-less semiconductor 1 switching element for signaling function	
switching element for signaling function	
instantaneous contact	
Ampacity of the semiconductor output	
• at DC-13 at 240 V mA 20	
• at AC-14 at 240 V at 50/60 Hz mA 20	
Residual current of the semiconductor output mA 0.035	
maximum	
Number of CO contacts	
• for auxiliary contacts	
Operating current of the auxiliary contacts	
• at AC-15	
— at 24 V A 3	
— at 230 V A 3	
— at 400 V A 3	
• at DC-13	
— at 24 V A 1	
— at 125 V A 0.2	
— at 250 V A 0.1	

3RR2241-2FA30

Inputs/ Outputs:

Short-circuit:

mounting position		any
Mounting type		direct mounting
Width	mm	45
Height	mm	90
Depth	mm	80
Required spacing with side-by-side mounting		
• forwards	mm	0
Backwards	mm	0
• upwards	mm	0
• downwards	mm	0
• at the side	mm	0
Required spacing for grounded parts		
• forwards	mm	6
Backwards	mm	0
• upwards	mm	0
• downwards	mm	0
• at the side	mm	6
Required spacing for live parts		
• forwards	mm	6
Backwards	mm	0
• upwards	mm	0
• downwards	mm	0
• at the side	mm	6
Connections/ Terminals:		
Type of electrical connection		
• for main current circuit		spring-loaded terminals
• for auxiliary and control current circuit		spring-loaded terminals
Product function		
• removable terminal for main circuit		No
 removable terminal for auxiliary and control circuit 		Yes
Type of connectable conductor cross-section		
• for main contacts		
— solid		1x (0.5 4 mm²)
— finely stranded		
with core end processing		1x (0.5 2.5 mm²)
without core end processing		1x (0.5 2.5 mm²)

• for AWG conductors

- for main contacts

1x (20 ... 12)

for auxiliary contacts		2x (24 16)
 for auxiliary contacts 		
— solid		1x (0.5 4 mm²), 2x (0.5 2.5 mm²)
— finely stranded		
 — with core end processing 		2x (0.25 1.5 mm²)
 without core end processing 		2x (0.25 1.5 mm²)
Tightening torque with screw-type terminals	N·m	0.8 1.2

$C \circ r$	tifico	t-0-0	ODDI	01/0	
CEI	11110761	1105/	appi	OVA	15.

Certificate of suitability CE / UL / CSA

General Product Approval EMC Declaration of Conformity













Test Certificates

Shipping Approval

Special Test Certificate Type Test
Certificates/Test
Report









GL

Shipping Approval











Environmental Confirmations

Confirmation

UL/CSA ratings:

Contact rating of the auxiliary contacts acc. to UL B300 / R300

Safety related data

Protection against electrical shock finger-safe

Further information

Information- and Downloadcenter (Catalogs, Brochures,...)

http://www.siemens.com/industrial-controls/catalogs

Industry Mall (Online ordering system)

http://www.siemens.com/industrymall

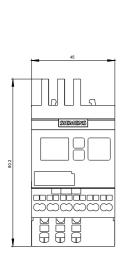
Cax online generator

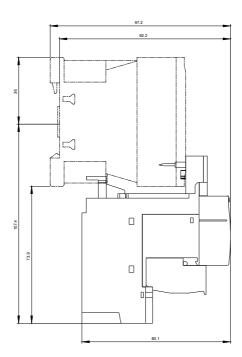
 $\underline{\text{http://support.automation.siemens.com/WW/CAXorder/default.aspx?lang=en\&mlfb=3RR22412FA30}\\$

Service&Support (Manuals, Certificates, Characteristics, FAQs,...)

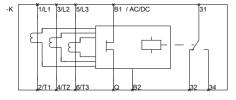
http://support.automation.siemens.com/WW/view/en/3RR22412FA30/all

Image database (product images, 2D dimension drawings, 3D models, device circuit diagrams, EPLAN macros, ...) http://www.automation.siemens.com/bilddb/index.aspx?attlD9=3RR22412FA30&lang=en





MINBARIDARCANISGSRIEDAISRT2



last modified: 09.03.2015

MICINACEIRBLE RELEASINTACTOR 3RT2